University of New Mexico UNM Digital Repository

New Mexico Gross Receipts Tax Monthly Reports

New Mexico Gross Receipts Tax Reports

5-12-1997

Analysis of gross receipts tax by standard industrial classification: Monthly Summary -- Business activity reported in April, 1997

Taxation and Revenue Department, State of New Mexico

Follow this and additional works at: https://digitalrepository.unm.edu/nm_grt_m

Recommended Citation

 $Taxation and Revenue Department, State of New Mexico. "Analysis of gross receipts tax by standard industrial classification: Monthly Summary -- Business activity reported in April, 1997." (1997). https://digitalrepository.unm.edu/nm_grt_m/14$

This Report is brought to you for free and open access by the New Mexico Gross Receipts Tax Reports at UNM Digital Repository. It has been accepted for inclusion in New Mexico Gross Receipts Tax Monthly Reports by an authorized administrator of UNM Digital Repository. For more information, please contact disc@unm.edu.

TAXATION AND REVENUE DEPARTMENT STATE OF NEW MEXICO COMBINED REVENUE SYSTEM ANALYSIS OF GROSS RECEIPTS TAX BY STANDARD INDUSTRIAL CLASSIFICATION

PAGE 1 RUN DATE: 05/12/97 RUN NUMBER: 910.00

-

* MONTHLY * * EDITED *

BUSINESS ACTIVITY REPORTED IN APRIL, 1997

LOCATION : 02-000 BERNALILLO COUNTY

SIC CODE		NO. TAX RETURNS	TOTAL REPORTED GROSS RECEIPTS	TAXABLE GROSS RECEIPTS	REPORTED TAX DUE
0100	AGRICULTURAL PRODUCTION	7	916,532	50 028	2 699 98
0700	AGRICULTURAL SERVICES	29	589,070	611 479	2,099.90
AGRI	TOT. AGRICULTURE		916,532 589,070 1,505,602	611,478	2,699.98 34,381.93 37,081.91
AGAI	TOT. HARTOOLIOKL	30	1,505,602	661,506	37,081.91
1000	METAL MINING, EXCEPT COPPER, URANIUM, MOLYBDENUM				
1310	METAL MINING, EXCEPT COPPER, URANIUM, MOLYBDENUM CRUDE PETROL., NATURAL GAS, NATURAL GAS LIQUIDS	4	F 000 070	0.005	
1381	OIL AND GAS WELL DRILLING	4	5,060,979	8,325	463.08
1389	OIL AND GAS WEEL DRIELING OIL AND GAS FIELD SERVICES, EXCEPT DRILLING	•			
MINE	TOT. MINING	3	40,249	26,175 58,550	1,455.99
MITHE		11	40,249 5,177,063	58,550	3,273.83
1500	GENERAL BUILDING CONTRACTORS HIGHWAY CONTRACTORS NON-BUILDING HEAVY CONTRACTORS, EXCEPT HIGHWAY SPECIAL TRADE CONTRACTORS	701	70 640 470		
1610	HIGHWAY CONTRACTORS	701	/8,648,1/8	60,391,959	3,352,860.40
		18	7,381,142	5,955,655	338,484.98
1620	NUN-BUILDING HEAVY CUNIRACIURS, EXCEPT HIGHWAY	22	2,082,526	1,566,988	87,625.02
1700	SPECIAL TRADE CONTRACTORS	876	51,874,688	22,340,265	1,238,885.12
CONS	TOT. CONTRACT CONSTRUCTION	1,617	139,986,534	60,391,959 5,955,655 1,566,988 22,340,265 90,254,866	5,017,855.52
2000	FOOD AND KINDRED PRODUCTS, EXCEPT MEAT PRODUCTS	17	6,913,152	407,174	22,523.13
2010	MEAT PACKING AND OTHER MEAT PRODUCTS				
2300	APPAREL AND TEXTILE MILL PRODUCTS	13	1,978,131	81,933	4.557.46
2400	LUMBER, WOOD AND PAPER PRODUCTS	51	2,959,858	249,566	13,705,21
2700	PRINTING AND PUBLISHING	82	15, 182, 913	11.729.774	652 828 91
2800	CHEMICALS AND ALLIED PRODUCTS	7	129,642	81,933 249,566 11,729,774 36,282	2 018 21
2900	MEAT PACKING AND OTHER MEAT PRODUCTS APPAREL AND TEXTILE MILL PRODUCTS LUMBER, WOOD AND PAPER PRODUCTS PRINTING AND PUBLISHING CHEMICALS AND ALLIED PRODUCTS PETROLEUM REFINING AND RELATED INDUSTRIES STONE, CLAY, GLASS, AND CONCRETE PRODUCTS PRIMARY METAL INDUST., FABRICATED METAL PRODUCTS MACHINERY, EXCEPT ELECTRICAL ELECTRICAL MACHINERY, EQUIPMENT AND SUPPLIES ELECTRONIC COMPONENTS AND ACCESSORIES TRANSPORTATION EQUIPMENT		· , - · -	,	2,010.21
3200	STONE, CLAY, GLASS, AND CONCRETE PRODUCTS	24	8 509 491	823 107	11 11C EO
3400	PRIMARY METAL INDUST., FABRICATED METAL PRODUCTS	42	5 553 206	326 719	44,446.50
3500	MACHINERY EXCEPT ELECTRICAL	10	2,000,200	536,713	10,535.65
3600	FLECTRICAL MACHINERY FOULTPMENT AND SUDDITES	13	2,023,333	0 000,724	28,169.70
3670	ELECTRONIC COMPONENTS AND ACCESSORIES	13	3, 166, 274	2,626,707	146,056.01
3700	TRANSPORTATION FOUNDMENT	18	6,3/1,852	2,302,787	126,679.30
3800	TRANSPORTATION EQUIPMENT PROF., SCIENTIF., OPTIC., OTHER PRECIS. INSTRUMTS.	/	1,791,357	672,414	37,370.95
	PROF., SCIENTIF., OPTIC., OTHER PRECIS. INSTRUMIS.	14	13,327,600	589,451	32,769.87
3900	MISCELLANEOUS MANUFACTURING	419	40,093,639	4,429,806	246,128.20
MFG-	TOT. MANUFACTURING	724	110,198,393	$\begin{array}{r} 823,107\\ 336,713\\ 506,724\\ 2,626,707\\ 2,302,787\\ 672,414\\ 589,451\\ 4,429,806\\ 25,886,689\end{array}$	1,436,351.69
4100	OCAL AND HIGHWAY DASSENCED TRANSPORTATION				
	LOCAL AND HIGHWAY PASSENGER TRANSPORTATION	38	1,592,195	1,294,677	71,100.52
4200	MOTOR FREIGHT TRANS., WAREHOUSING, TRANS. SERVICES	64	4,714,502	1,866,090	101,876.70
4500	AIR TRANSPURTATION	17	765,054	435,137	101,876.70 24,173.38
4810	TELEPHONE AND TELEGRAPH COMMUNICATIONS	136	20,938,881	20,690,661	1,146,791.27
4830	RADIO AND TELEVISION BROADCASTING	13	4,343,472	827,837	46,048.42
4900	ELECTRIC WATER AND SANITARY SERVICE UTILITIES	22	40.271.088	24,194,405	1,338,546.91
4920	GAS UTILITIES	5	11,086,835	9,744,197	540,094.75
TCU-	TOT. TRANSPORTATION, COMMUNICATIONS AND UTILITIES		4,714,502 765,054 20,938,881 4,343,472 40,271,088 11,086,835 83,712,027	9,744,197 59,053,004	3,268,631.95
	-	-			
5010	MOTOR VEHICLES AND AUTOMOTIVE EQUIPMENT	55	7,847,546	2,127,384 85,615	118,546,30
5020	DRUGS, CHEMICALS AND ALLIED PRODUCTS	27	1,956,077	85,615	4 758 75
			.,,.,.,	00,010	-,,,,,,,,,,,,,,,,,,,,,,,,,,,,,,,,,,,,,,

PAGE 2 RUN DATE: 05/12/97 RUN NUMBER: 910.00

* MONTHLY * * EDITED *

BUSINESS ACTIVITY REPORTED IN APRIL, 1997

LOCATION : 02-000 BERNALILLO COUNTY

SIC CODE		NO. TAX RETURNS	TOTAL REPORTED GROSS RECEIPTS	TAXABLE GROSS RECEIPTS	REPORTED TAX DUE
5040 5060	GROCERIES AND RELATED PRODUCTS ELECTRICAL GOODS AND HOUSEHOLD APPLIANCES HARDWARE, PLUMBING AND HEATING EQUIP. AND SUPPLIES	53 43	21,476,213 12,604,437	1,801,424 1,405,207	99,817.87 78,252.96
5070	HARDWARE, PLUMBING AND HEATING FOULP, AND SUPPLIES	39	13,624,633	1,923,907	106,817.97
5080	MACHINERY, EQUIPMENT AND SUPPLIES	87	17,425,270	8,545,660	474,665,51
5090	MISCELLANEOUS WHOLESALERS	607	109,076,051	19,768,343	1,096,999.74
5092	PETROLEUM AND PETROLEUM PRODUCTS	18	17,452,166	3,204,816 38,862,357	177,419.08
WHSL	TOT. WHOLESALE TRADE	929	201,462,394	38,862,357	2,157,278.18
5200	BUILDING MATERIALS	27	14,001,779	8,374,632 642,436	463,948.96
5251	HARDWARE STORES	15	989,660	642,436	35,548.24
5252	FARM EQUIPMENT DEALERS	74	0 100 014	C 004 444	278 001 05
5300 5310	GENERAL MERCHANDISE, EXCEPT DEPARTMENT STORES	21	9,139,914 27,789,887	6,831,441 26,615,759	378,901.05 1,480,376.49
5400	RETAIL FOOD STORES	104	53,313,180	47,745,654	2,650,780.84
5510	MOTOR VEHICLE DEALERS	49	12,373,075		
5540	GASOLINE SERVICE STATIONS	38	2,571,517	5,679,728 2,069,081	115,087.06
5592	MOBILE HOME DEALERS	30	6,211,050	5,628,758	313,096.36
5599	MISCELLANEOUS VEHICLE AND AUTO ACCESSORY DEALERS	107	10,491,958	7,525,028	418,207.65
5600	APPAREL AND ACCESSORY STORES	183	13,870,654	13,398,877	745,976.99
5700	FURNITURE, HOME FURNISHINGS AND APPLIANCE STORES	112	13,925,766	12,196,440	678,001.68
5800	EATING AND DRINKING PLACES	504	34,313,645	33,150,064	1,842,097.24
5813	LIQUOR DISPENSERS - BY THE DRINK	70	4,872,674	4,829,040	267,860.62
5910	DRUG AND PROPRIETARY STORES	22	13,356,132	12,261,626	680,907.68
5920	PACKAGE LIQUOR STORES	4 000	157 000 040	446 074 477	0 150 000 00
5990	EATING AND DRINKING PLACES LIQUOR DISPENSERS - BY THE DRINK DRUG AND PROPRIETARY STORES PACKAGE LIQUOR STORES MISCELLANEOUS RETAILERS TOT. RETAIL TRADE	1,999		116,274,477 304,308,157	6,459,860.89
RETL	TOT. RETAIL TRADE	3,363	376,314,158		
6000	BANKS	22	9,482,021	7,085,721	394,262.77
6100	BANKS CREDIT AGENCIES, EXCEPT BANKS AND S-AND-L ASSOC.	23	1,455,548	1, 190, 328 7, 994	66,221.25
6120		4	19,291	7,994	444.68
6200	SECUTY. AND COMDTY. BROKERS, DELRS., EXCGS., SERV. INSURANCE AGENTS, CARRIERS, BROKERS AND SERVICES	25	1,929,971	1,906,368	106,037.05
6300	INSURANCE AGENTS, CARRIERS, BROKERS AND SERVICES	51	1,740,891	1,485,816	82,668.11
6510	REAL EST. OPER-LESR-AGT., ETC., AND TITLE ABSTRACT	331 35	11,268,503	6,491,841	361,252.24
6550 6700	REAL ESTATE SUBDIVIDERS AND DEVELOPERS HOLDING AND OTHER INVESTMENT COMPANIES	28	6,948,223 1,949,541	1,428,104 1,522,412	79,339.50 85,475.24
FIRE	TOT. FINANCE, INSURANCE AND REAL ESTATE	519	34,793,989	21, 118, 584	1,175,700.84
7000	HOTELS, MOTELS, TRAILER PARKS AND OTHER LODGING	140 1,047	13,408,564	11,357,909	631,704.95
7200	PERSONAL SERVICES	1,047	9,734,947	8,819,232	489,117.85
7300	MISCELLANEOUS BUSINESS SERVICES	1,758	92,870,674	58,668,602	3,256,162.79
7391	COMMERCIAL RESEARCH AND DEVELOPMENT LABORATORIES	24	87,793,238	63,340,021	3,407,589.59
7500	AUTOMOBILE RENTAL, REPAIR AND OTHER SERVICES	359	19,542,987	17,118,662	951,542.34
7600 7800	MISCELLANEOUS REPAIR SERVICES MOTION PICTURE THEATERS AND PRODUCTION	244 36	3,044,937 5,369,325	2,042,306 5,289,213	113,505.36 293,729.47
/800	MULIUN FIGIURE IMEALERS AND PRODUCTION	30	5,365,325	5,205,213	293,129.41

-

REPORT NO. 080

*

TAXATION AND REVENUE DEPARTMENT STATE OF NEW MEXICO COMBINED REVENUE SYSTEM ANALYSIS OF GROSS RECEIPTS TAX BY STANDARD INDUSTRIAL CLASSIFICATION

_

PAGE 3 RUN DATE: 05/12/97 RUN NUMBER: 910.00

_

* MONTHLY * * EDITED *

BUSINESS ACTIVITY REPORTED IN APRIL, 1997

LOCATION : 02-000 BERNALILLO COUNTY

SIC CODE		NO. TAX RETURNS	TOTAL REPORTED GROSS RECEIPTS	TAXABLE GROSS RECEIPTS	REPORTED TAX DUE
7900 8010 8060 8100 8200 8600 8900 8910 SERV	AMUSEMENT AND RECREATION SERVICES PHYSICIANS, DENTISTS AND OTHERS HOSPITALS AND OTHER HEALTH SERVICES LEGAL SERVICES EDUCATIONAL SERVICES NONPROFIT MEMBERSHIP ORGANIZATIONS MISCELLANEOUS SERVICES ENGINEERING AND ARCHITECTURAL SERVICES TOT. SERVICES	65 636 182 542 96 30 2,157 202 7,518	2,902,911 22,672,708 19,696,795 19,018,637 3,035,000 1,053,512 76,412,294 20,350,600 396,907,127	1,912,358 22,187,336 17,792,677 18,407,112 2,852,736 936,945 46,086,776 11,139,833 287,951,717	$105,380.91 \\ 1,234,885.00 \\ 990,237.05 \\ 1,025,728.62 \\ 158,714.37 \\ 52,117.56 \\ 2,564,325.17 \\ 617,143.96 \\ 15,891,884.99 \\ 15,891,884.99$
9100 9200 9300 GOVT 9999	FEDERAL GOVERNMENT - ALL OTHER STATE GOVT EXCLUDE EDUCATION AND INSTITUTIONS LOCAL GOVERNMENT - COUNTIES TOT. GOVERNMENT NONCLASSIFIABLE ESTABLISHMENTS - (SERVICES)	60 63 41	370,538 402,709	1,939,427 1,964,519	104,332.95 105,728.69
TOT-	TOTAL FOR ALL INDUSTRIES IN THIS LOCATION	41 15,116	925,835 1,351,385,830	309,521 830,429,469	17,218.62
TEL-	INTERSTATE TELECOMMUNICATIONS	107	5,653,643	5,641,599	239,767.95

PAGE 4 RUN DATE: 05/12/97 RUN NUMBER: 910.00

* MONTHLY * * EDITED *

BUSINESS ACTIVITY REPORTED IN APRIL, 1997

LOCATION	:	28-000	CATRON	COUNTY	
----------	---	--------	--------	--------	--

SIC CODE		NO. TAX RETURNS	TOTAL REPORTED GROSS RECEIPTS	TAXABLE GROSS RECEIPTS	REPORTED TAX DUE
0800 AGRI	FORESTRY AND FISHERIES TOT. AGRICULTURE				
1610 1700 CONS	HIGHWAY CONTRACTORS SPECIAL TRADE CONTRACTORS TOT. CONTRACT CONSTRUCTION	10	63,944	11,162-	570.73-
2700 MFG-	PRINTING AND PUBLISHING TOT. MANUFACTURING				
4200 4810 4830	MOTOR FREIGHT TRANS., WAREHOUSING, TRANS. SERVICES TELEPHONE AND TELEGRAPH COMMUNICATIONS RADIO AND TELEVISION BROADCASTING	23	10,827	9,871	565.87
4900 TCU-	ELECTRIC WATER AND SANITARY SERVICE UTILITIES TOT. TRANSPORTATION, COMMUNICATIONS AND UTILITIES	5 31	149,820 196,947	133,029 148,711	6,988.36 7,888.59
5070 5090 WHSL	HARDWARE, PLUMBING AND HEATING EQUIP. AND SUPPLIES MISCELLANEOUS WHOLESALERS TOT. WHOLESALE TRADE	9	27,442	2,109	110.02
5251 5300 5400	HARDWARE STORES GENERAL MERCHANDISE, EXCEPT DEPARTMENT STORES RETAIL FOOD STORES	7	69,209	58,209	3,457.33
5540 5592	GASOLINE SERVICE STATIONS MOBILE HOME DEALERS	7	25,599	13,358	688.73
5800 5813 5990 RETL	EATING AND DRINKING PLACES LIQUOR DISPENSERS - BY THE DRINK MISCELLANEOUS RETAILERS TOT. RETAIL TRADE	5 3 26 51	40,656 18,844 71,657 289,282	29,992 18,844 52,827 226,775	1,695.82 965.75 2,731.71 12,608.39
6510 FIRE	REAL EST. OPER-LESR-AGT., ETC., AND TITLE ABSTRACT TOT. FINANCE, INSURANCE AND REAL ESTATE	8	115,969 115,969	1 15,927 1 15,927	6,012.43 6,012.43
7000	HOTELS, MOTELS, TRAILER PARKS AND OTHER LODGING	5	17,409	17,409	977.70
7200 7300 7500 7600 7900	PERSONAL SERVICES MISCELLANEOUS BUSINESS SERVICES AUTOMOBILE RENTAL, REPAIR AND OTHER SERVICES MISCELLANEOUS REPAIR SERVICES AMUSEMENT AND RECREATION SERVICES	5 4	4,956 6,351	326 6,351	17.05 368.80
8900 SERV	MISCELLANEOUS SERVICES TOT. SERVICES	17 36	105,329 138,644	48,934 77,620	2,609.85 4,226.06

9289 STATE GOVERNMENT - SCIENTIFIC RESEARCH

REPORT	NO	080
REFURI	NO .	060

EPORT NO. 080		TAXATION AND REVENUE DEP STATE OF NEW MEXIC			PAGE 5 RUN DATE: 05/12/97
* MONTHLY * * EDITED *	ANALYSIS OF	COMBINED REVENUE SYS GROSS RECEIPTS TAX BY STANDARD	TEM	ICATION	RUN NUMBER: 910.00
		BUSINESS ACTIVITY REPORTED IN	APRIL, 1997		
LOCATION : 28-000	CATRON COUNTY				
SIC CODE		NO. TAX RETURNS	TOTAL REPORTED GROSS RECEIPTS	TAXABLE GROSS RECEIPTS	REPORTED TAX DUE

GOVT TOT. GOVERNMENT

TOT-	TOTAL FOR ALL INDUSTRIES IN THIS LOCATION	149	833,592	561,344	30,344.87
TEL-	INTERSTATE TELECOMMUNICATIONS	18	10,608	10,169	432.20

PAGE 6 RUN DATE: 05/12/97 RUN NUMBER: 910.00

* MONTHLY * * EDITED *

BUSINESS ACTIVITY REPORTED IN APRIL, 1997

LOCATION : 04-000 CHAVES COUNTY

SIC		NO. TAX	TOTAL REPORTED	TAXABLE	REPORTED
CODE		RETURNS	GROSS RECEIPTS	GROSS RECEIPTS	TAX DUE
0 100	AGRICULTURAL PRODUCTION	7	1,017,721	66,824	4,054.65
0700	AGRICULTURAL SERVICES	6	451,068	70,159	4,388.94
AGR I	TOT. AGRICULTURE	13	1,468,789	136,983	8,443.59
1310 1381 1389 MINE	CRUDE PETROL., NATURAL GAS, NATURAL GAS LIQUIDS OIL AND GAS WELL DRILLING OIL AND GAS FIELD SERVICES, EXCEPT DRILLING TOT. MINING	19 26	202,315 572,557	200,863 571,104	12,221.98 34,359.80
1500	GENERAL BUILDING CONTRACTORS	50	1,353,925	1,151,039	72,243.81
1610	HIGHWAY CONTRACTORS	9	1,097,240	1,083,389	67,102.88
1620	NON-BUILDING HEAVY CONTRACTORS, EXCEPT HIGHWAY	3	322,911	322,911	19,484.45
1700	SPECIAL TRADE CONTRACTORS	111	2,176,297	1,310,749	81,795.15
CONS	TOT. CONTRACT CONSTRUCTION	173	4,950,373	3,868,089	240,626.29
2000 2400 2700 3200 3400	FOOD AND KINDRED PRODUCTS, EXCEPT MEAT PRODUCTS LUMBER, WOOD AND PAPER PRODUCTS PRINTING AND PUBLISHING STONE, CLAY, GLASS, AND CONCRETE PRODUCTS PRIMARY METAL INDUST., FABRICATED METAL PRODUCTS	6 5 7	282,950 68,758 332,827	44,434 553 224,864	35.01
3600	ELECTRICAL MACHINERY,EQUIPMENT AND SUPPLIES	3	41,065	41,065	2,643.12
3700	TRANSPORTATION EQUIPMENT	4	97,961	58,218	3,747.81
3900	MISCELLANEOUS MANUFACTURING	45	1,775,632	67,145	4,232.10
MFG-	TOT. MANUFACTURING	74	3,024,544	514,055	32,701.59
4100 4200 4500	LOCAL AND HIGHWAY PASSENGER TRANSPORTATION MOTOR FREIGHT TRANS., WAREHOUSING, TRANS. SERVICES AIR TRANSPORTATION	9 36	363,802 659,768	351,124 152,251	21,692.14 9,717.43
4810 4830	TELEPHONE AND TELEGRAPH COMMUNICATIONS RADIO AND TELEVISION BROADCASTING	83	1,336,830	1,321,709	84,135.41
4900	ELECTRIC WATER AND SANITARY SERVICE UTILITIES	14	2,748,811	2,414,159	150,550.49
4920	GAS UTILITIES	6	1,083,171	960,435	61,280.96
TCU-	TOT. TRANSPORTATION, COMMUNICATIONS AND UTILITIES	156	6,466,100	5,312,508	334,511.18
5010 5020 5040 5060	MOTOR VEHICLES AND AUTOMOTIVE EQUIPMENT DRUGS, CHEMICALS AND ALLIED PRODUCTS GROCERIES AND RELATED PRODUCTS ELECTRICAL GOODS AND HOUSEHOLD APPLIANCES	5 10	508,790 1,532,615	379,501 385,175	24,430.35 24,795.65
5070	HARDWARE, PLUMBING AND HEATING EQUIP. AND SUPPLIES	7	322,701	39,951	2,571.85
5080	MACHINERY, EQUIPMENT AND SUPPLIES	13	361,329	228,398	14,612.67
5090	MISCELLANEOUS WHOLESALERS	65	3,817,713	384,147	24,705.89
5092	PETROLEUM AND PETROLEUM PRODUCTS	7	295,148	143,688	9,249.92
WHSL	TOT. WHOLESALE TRADE	113	7,320,315	1,685,915	108,383.55

TAXATION AND REVENUE DEPARTMENT STATE OF NEW MEXICO COMBINED REVENUE SYSTEM ANALYSIS OF GROSS RECEIPTS TAX BY STANDARD INDUSTRIAL CLASSIFICATION

-

PAGE 7 RUN DATE: 05/12/97 RUN NUMBER: 910.00

* MONTHLY * * EDITED *

BUSINESS ACTIVITY REPORTED IN APRIL, 1997

LOCATION : 04-000 CHAVES COUNTY

SIC CODE		ND. TAX RETURNS	TOTAL REPORTED GROSS RECEIPTS	TAXABLE GROSS RECEIPTS	REPORTED TAX DUE
5200	BUILDING MATERIALS	3	451,127	270 500	~~~~~~
5251	HARDWARE STORES	6		372,508	23,980.22
5252	FARM EQUIPMENT DEALERS	0	374,184	316,949	20,406.76
5300		18	624 820	570.050	
5310	DEPARTMENT STORES		634,829	576,059	37,060.96
5400	RETAIL FOOD STORES	7	2,400,724	2,296,028	147,806.58
5510	MOTOR VEHICLE DEALERS	19	5,441,052	4,158,603	267,015.60
5540	GASOLINE SERVICE STATIONS	6	1,087,257	110,504 11,394	7,113.68
5592	MOBILE HOME DEALERS	4	17,809	11,394	733.51
5592					
5599	MISCELLANEOUS VEHICLE AND AUTO ACCESSORY DEALERS	11	532,113	424,674	27,338.40
	APPAREL AND ACCESSORY STORES	21	900,477	895,303	57,633.83
5700	FURNITURE, HOME FURNISHINGS AND APPLIANCE STORES	16	428,379	409,396	26,247.69
5800	EATING AND DRINKING PLACES	61	2,174,670	2,003,105	128,773.48
5813	LIQUOR DISPENSERS - BY THE DRINK	6	200,911	200,911	12,799,56
5910	DRUG AND PROPRIETARY STORES	3	1,284,084	1,157,508	74,514.59
5920	PACKAGE LIQUOR STORES	3	232,416	228,701	14,722.65
5990	MISCELLANEOUS RETAILERS	228	8,864,121	7,645,336	490,805.97
RETL	TOT. RETAIL TRADE	416	900,477 428,379 2,174,670 200,911 1,284,084 232,416 8,864,121 25,896,248	21.327.027	1,370,413.56
			, , , =		.,,
6000	BANKS	7	324,376	301,960	19,430.70
6100	CREDIT AGENCIES, EXCEPT BANKS AND S-AND-L ASSOC.			001,000	10,400.70
6120	SAVINGS AND LOAN ASSOCIATIONS	4	214,623	35,044	2,255.95
6200	SECUTY, AND COMDTY, BROKERS, DELRS., EXCGS., SERV.	6	81,050	81,050	5,200.23
6300	INSURANCE AGENTS, CARRIERS, BROKERS AND SERVICES	10	64,261	55 914	3,592.87
6510	REAL EST. OPER-LESR-AGT., ETC., AND TITLE ABSTRACT	12	115 820	93 101	3,592.87
6550	REAL ESTATE SUBDIVIDERS AND DEVELOPERS	4	64,261 115,820 50,350	55,814 83,181 6,767	5,318.51
6700	HOLDING AND OTHER INVESTMENT COMPANIES	-	50,350	6,767	435.64
FIRE	TOT. FINANCE, INSURANCE AND REAL ESTATE	46	905,557	500 101	07 440 70
	TOT . TRANCE, INSURANCE AND REAL ESTATE	40	905,557	582,191	37,416.76
7000	HOTELS, MOTELS, TRAILER PARKS AND OTHER LODGING	14	515,216	205 240	05 404 04
7200	PERSONAL SERVICES	58		395,349	25,434.21
7300	MISCELLANEOUS BUSINESS SERVICES	89	376,783	313,879	20,206.84
7500	AUTOMORTI E DENTAL DEDATO AND OTHER SERVICES	89	1,729,560	1,375,238 647,684	88,356.19
7600	AUTOMOBILE RENTAL, REPAIR AND OTHER SERVICES MISCELLANEOUS REPAIR SERVICES	44	729,975	647,684	
7800		27	1,189,943	1,074,534	68,896.37
7900	MOTION PICTURE THEATERS AND PRODUCTION				
	AMUSEMENT AND RECREATION SERVICES	9	487,075	345,266	21,720.84
8010	PHYSICIANS, OENTISTS AND OTHERS	68	2,215,785	2,208,749	142,188.18
8060	HOSPITALS AND OTHER HEALTH SERVICES	13	1,093,630	848,189	54,613.56
8100	LEGAL SERVICES	28	2,215,785 1,093,630 790,949 51,825	783,713 51,825	50,451.02
8200	EDUCATIONAL SERVICES	15	51,825	51,825	3,336.24
8600	NONPROFIT MEMBERSHIP ORGANIZATIONS				
8900	MISCELLANEOUS SERVICES	262	4,092,662	2,995,763	191,728.51
8910	ENGINEERING AND ARCHITECTURAL SERVICES	6	199,793	195,733	12,600.31
SERV	TOT. SERVICES	639	13,740,695	11,352,247	727,931.16
				, ,	,

PAGE 8 RUN DATE: 05/12/97 RUN NUMBER: 910.00

* MONTHLY * * EDITED *

BUSINESS ACTIVITY REPORTED IN APRIL, 1997

LOCATION :	04-000	CHAVES	COUNTY
------------	--------	--------	--------

SIC CODE		NO. TAX RETURNS	TOTAL REPORTED GROSS RECEIPTS	TAXABLE GROSS RECEIPTS	REPORTED TAX DUE
9999	NONCLASSIFIABLE ESTABLISHMENTS - (SERVICES)	5	19,097	13,400	845.88
тот-	TOTAL FOR ALL INDUSTRIES IN THIS LOCATION	1,661	64,364,274	45,363,518	2,895,633.36
TEL-	INTERSTATE TELECOMMUNICATIONS	79	495,514	493,180	20,960.16

TAXATION AND REVENUE DEPARTMENT STATE OF NEW MEXICO COMBINED REVENUE SYSTEM ANALYSIS OF GROSS RECEIPTS TAX BY STANDARD INDUSTRIAL CLASSIFICATION

* MONTHLY * * EDITED *

BUSINESS ACTIVITY REPORTED IN APRIL, 1997

LOCATION : 33-000 CIBOLA COUNTY

SIC CODE		NO. TAX RETURNS	TOTAL REPORTED GROSS RECEIPTS	TAXABLE GROSS RECEIPTS	REPORTED TAX DUE
1500 1610 1700	GENERAL BUILDING CONTRACTORS HIGHWAY CONTRACTORS SPECIAL TRADE CONTRACTORS	54	520,237	473,722	28,911.66
CONS	TOT. CONTRACT CONSTRUCTION	85	754,073	591,589	36,334.18
2000	FOOD AND KINDRED PRODUCTS, EXCEPT MEAT PRODUCTS				
2400	LUMBER, WOOD AND PAPER PRODUCTS	3	395,916	7,087	447.37
2700	PRINTING AND PUBLISHING	3	4,148	1,878	118.48
2800 2900	CHEMICALS AND ALLIED PRODUCTS			.,	110.48
3200 3400	PETROLEUM REFINING AND RELATED INDUSTRIES STONE, CLAY, GLASS, AND CONCRETE PRODUCTS PRIMARY METAL INDUST., FABRICATED METAL PRODUCTS	3	140,374	26,665	1,683.21
3500	MACHINERY, EXCEPT ELECTRICAL	3	36.378	6,580	415 04
3600	ELECTRICAL MACHINERY, EQUIPMENT AND SUPPLIES	4	5,273	5,273	415.34 331.58
3700	TRANSPORTATION EQUIPMENT		0,270	5,275	331.58
3800	PROF., SCIENTIF., OPTIC., OTHER PRECIS. INSTRUMTS.				
3900 MFG-	MISCELLANEOUS MANUFACTURING	24	752,959	423,363	24,516.30
MFG-	TOT. MANUFACTURING	47	1,469,825	502,726	29,524.75
4100 4200 4810	LOCAL AND HIGHWAY PASSENGER TRANSPORTATION MOTOR FREIGHT TRANS., WAREHOUSING, TRANS. SERVICES				
4810	TELEPHONE AND TELEGRAPH COMMUNICATIONS	60	463,086	458,524	28,054,96
4900	ELECTRIC WATER AND SANITARY SERVICE UTILITIES	7	876,354	587,510	35,662.08
TCU-		_4	434,001	333,721	20,776.00
100	TOT. TRANSPORTATION, COMMUNICATIONS AND UTILITIES	76	1,924,614	1,515,984	93,092.51
5020 5040	DRUGS, CHEMICALS AND ALLIED PRODUCTS				
5040	GROCERIES AND RELATED PRODUCTS	5	3,519	888	55.79
5080	HARDWARE, PLUMBING AND HEATING EQUIP. AND SUPPLIES MACHINERY, EQUIPMENT AND SUPPLIES				
5090	MISCELLANEOUS WHOLESALERS	4	24,138	17,420	1,096.47
5092	PETROLEUM AND PETROLEUM PRODUCTS	17	116,197	12,820	809.44
WHSL	TOT. WHOLESALE TRADE	5	450,350	240,799	13,954.25
		37	809,876	323,983	19,201.93
5200	BUILDING MATERIALS				
5300	GENERAL MERCHANDISE, EXCEPT DEPARTMENT STORES	16	1 024 000		
5310	DEPARTMENT STORES	4	1,934,320 110,228	1,586,851	100,051.44
5400	RETAIL FOOD STORES	12	1,554,236	110,228	6,939.45
5510	MOTOR VEHICLE DEALERS	4	295, 187	1,404,338 116,138	87,872.35
5540	GASOLINE SERVICE STATIONS	7	353,412	75,151	7,331.24
5599	MISCELLANEOUS VEHICLE AND AUTO ACCESSORY DEALERS		000,412	75,151	4,743.93
5600	APPAREL AND ACCESSORY STORES	5	70,411	70,411	4,444.68

PAGE 9 RUN DATE: 05/12/97 RUN NUMBER: 910.00

PAGE 10 RUN DATE: 05/12/97 RUN NUMBER: 910.00

* MONTHLY * * EDITED *

BUSINESS ACTIVITY REPORTED IN APRIL, 1997

LOCATION : 33-000 CIBOLA COUNTY

SIC CODE		NO. TAX RETURNS	TOTAL REPORTED GROSS RECEIPTS	TAXABLE GROSS RECEIPTS	REPORTED TAX DUE
5700 5800 5813 5910 5920	FURNITURE, HOME FURNISHINGS AND APPLIANCE STORES EATING AND DRINKING PLACES LIQUOR DISPENSERS - BY THE DRINK DRUG AND PROPRIETARY STORES PACKAGE LIQUOR STORES	5 20 10	299,058 2,048,835 118,787	30,686 838,570 118,544	1,936.33 52,922.19 7,215.32
5990 RETL	MISCELLANEOUS RETAILERS TOT. RETAIL TRADE	94 181	894,696 8,149,615	563,705 5,207,978	34,992.17 326,961.88
6000 6100 6120 6300 6510 FIRE	BANKS CREDIT AGENCIES, EXCEPT BANKS AND S-AND-L ASSOC. SAVINGS AND LOAN ASSOCIATIONS INSURANCE AGENTS, CARRIERS, BROKERS AND SERVICES REAL EST. OPER-LESR-AGT., ETC., AND TITLE ABSTRACT TOT. FINANCE, INSURANCE AND REAL ESTATE				
7000	HOTELS, MOTELS, TRAILER PARKS AND OTHER LODGING	13	428,911	426,451	26,919.75
7200	PERSONAL SERVICES	17 35	33,735	32,568 960,432	2,036.00 60,396.72
7300 7500	MISCELLANEOUS BUSINESS SERVICES AUTOMOBILE RENTAL, REPAIR AND OTHER SERVICES	24	970,528 130,627	108,256	6,798.58
7600	MISCELLANEOUS REPAIR SERVICES	10	38,987	30,256	1,870.52
7800	MOTION PICTURE THEATERS AND PRODUCTION	10	00,007	00,200	1,070.02
7900	AMUSEMENT AND RECREATION SERVICES	9	163.019	147,761	9,133.13
8010	PHYSICIANS, DENTISTS AND OTHERS	8	151,692	150,413	9,419.12
8060	HOSPITALS AND OTHER HEALTH SERVICES	8	316,456	314,376	19,845.00
8100	LEGAL SERVICES				
8200	EDUCATIONAL SERVICES				
8900	MISCELLANEOUS SERVICES	74	233,389	199,769	12,007.13
8910	ENGINEERING AND ARCHITECTURAL SERVICES	203	2,495,775	2,395,596	150,023.86
SERV	TOT. SERVICES	203	2,495,775	2,395,596	150,023.88
9999	NONCLASSIFIABLE ESTABLISHMENTS - (SERVICES)				
тот-	TOTAL FOR ALL INDUSTRIES IN THIS LOCATION	644	15,804,245	10,729,541	667,213.84
TEL-	INTERSTATE TELECOMMUNICATIONS	59	135,793	135,625	5,764.05

* MONTHLY * * EDITED *

BUSINESS ACTIVITY REPORTED IN APRIL, 1997

LOCATION : 09-000 COLFAX COUNTY

SIC CODE		NO. TAX RETURNS	TOTAL REPORTED GROSS RECEIPTS	TAXABLE GROSS RECEIPTS	REPORTED TAX DUE
0700 AGRI	AGRICULTURAL SERVICES TOT. AGRICULTURE				
1500 1620 1700	GENERAL BUILDING CONTRACTORS NON-BUILDING HEAVY CONTRACTORS, EXCEPT HIGHWAY SPECIAL TRADE CONTRACTORS	39	1,186,155	1,067,988	69,639.89
CONS	TOT. CONTRACT CONSTRUCTION	77	1,739,547	1,437,140	94,642.52
2400	LUMBER, WOOD AND PAPER PRODUCTS				
2700 3400	PRINTING AND PUBLISHING PRIMARY METAL INDUST., FABRICATED METAL PRODUCTS	5	95,857	57,432	3,966.07
3600 3700	ELECTRICAL MACHINERY,EQUIPMENT AND SUPPLIES TRANSPORTATION EQUIPMENT	7	3,614	3,614	243.25
3900	MISCELLANEOUS MANUFACTURING	7	10,306	10,301	632,90
MFG-	TOT. MANUFACTURING	23	136,322	90,808	6,192.44
			100,022	00,000	0,132.44
4100	LOCAL AND HIGHWAY PASSENGER TRANSPORTATION				
4200	MOTOR FREIGHT TRANS., WAREHOUSING, TRANS. SERVICES	4	176,323	6,090	384.64
4500	AIR TRANSPORTATION			-,	001104
48 10 4830	TELEPHONE AND TELEGRAPH COMMUNICATIONS RADIO AND TELEVISION BROADCASTING	110	400,002	393,181	24,850.05
4900	ELECTRIC WATER AND SANITARY SERVICE UTILITIES	14	792,202	671,332	39,785,66
4920	GAS UTILITIES	3	263,398	136,980	9,503.01
TCU-	TOT. TRANSPORTATION, COMMUNICATIONS AND UTILITIES	135	1,725,483	1,297,307	
		100	1,725,465	1,297,307	80,038.58
5020	DRUGS, CHEMICALS AND ALLIED PRODUCTS				
5040	GROCERIES AND RELATED PRODUCTS	6	212,896	10,399	745 45
5070	HARDWARE, PLUMBING AND HEATING EQUIP. AND SUPPLIES	U	212,896	10,399	715.45
5080	MACHINERY, EQUIPMENT AND SUPPLIES	5	19,905	9.204	606.64
5090	MISCELLANEOUS WHOLESALERS	31	93,840	64,939	3,956,14
5092	PETROLEUM AND PETROLEUM PRODUCTS	• • •	88,840	04,939	3,956.14
WHSL	TOT. WHOLESALE TRADE	45	735,345	142,313	9,286.11
5200 5251	BUILDING MATERIALS HARDWARE STORES	6	746,569	326,612	21,858.06
5300	GENERAL MERCHANDISE, EXCEPT DEPARTMENT STORES	15	14 700	44 005	
5310	DEPARTMENT STORES	9	44,702	44,665	3,008.88
5400	RETAIL FOOD STORES		628,062	623,353	43,184.53
5540	GASOLINE SERVICE STATIONS	12	1,319,298	1,072,730	73,317.68
5599	MISCELLANEOUS VEHICLE AND AUTO ACCESSORY DEALERS	9	265,549	162,105	10,636.64
5600	APPAREL AND ACCESSORY STORES	3	232,508	188,138	13,052.08
5700		3	14,908	14,908	998.92
5800	FURNITURE, HOME FURNISHINGS AND APPLIANCE STORES	6	55,544	42,406	2,907.40
5800	EATING AND DRINKING PLACES	18	454,702	453,544	30,810.49

PAGE 11 RUN DATE: 05/12/97 RUN NUMBER: 910.00

_

PAGE 12 RUN DATE: 05/12/97 RUN NUMBER: 910.00

* MONTHLY * * EDITED *

BUSINESS ACTIVITY REPORTED IN APRIL, 1997

LOCATION : 09-000 COLFAX COUNTY

SIC CODE		NO. TAX RETURNS	TOTAL REPORTED GROSS RECEIPTS	TAXABLE GROSS RECEIPTS	REPORTED TAX DUE
5813 5910 5920	LIQUOR DISPENSERS - BY THE DRINK DRUG AND PROPRIETARY STORES PACKAGE LIQUOR STORES	4 3	50,577 303,160	50,577 253,151	3,508.77 17,090.84
5990 RETL	MISCELLANEOUS RETAILERS TOT. RETAIL TRADE	126 219	973,740 5,241,224	834,061 4,201,293	52,489.17 282,066.70
6000 6100	BANKS CREDIT AGENCIES, EXCEPT BANKS AND S-AND-L ASSOC.	3	45,186	39,574	2,698.32
6200 6300	SECUTY. AND COMDTY. BROKERS, DELRS., EXCGS., SERV. INSURANCE AGENTS, CARRIERS, BROKERS AND SERVICES	3	11,139	11,139	772.67
6510 6550	REAL EST. OPER-LÉSR-AGT., ÉTC., AND TITLE ABSTRACT REAL ESTATE SUBDIVIDERS AND DEVELOPERS	30 3	749,359 31,655	743,651 31,655	45,088.89 1,958.66
6700 FIRE	HOLDING AND OTHER INVESTMENT COMPANIES Tot. Finance, insurance and real estate	43	841,735	827,519	50,622.59
7000 7200	HOTELS, MOTELS, TRAILER PARKS AND OTHER LODGING PERSONAL SERVICES	35 31	2,858,513 110,048	2,854,169 110,007	178,258.91 7,430.66
7300 7500	MISCELLANEOUS BUSINESS SERVICES AUTOMOBILE RENTAL, REPAIR AND OTHER SERVICES	36 22	305,628 129,793	262,625 118,132	17,832.73 7,901.86
7600 7800 7900	MISCELLANEOUS REPAIR SERVICES MOTION PICTURE THEATERS AND PRODUCTION AMUSEMENT AND RECREATION SERVICES	16	30,979	29,668	1,966.34
8010	PHYSICIANS, DENTISTS AND OTHERS	13	183,673	183,673	12,670.04
8060	HOSPITALS AND OTHER HEALTH SERVICES	4	197,214	197,214	13,681.72
8100	LEGAL SERVICES	6	43,054	43,054	2,986.90
8200	EDUCATIONAL SERVICES		10,000	10.000	500.00
8600	NONPROFIT MEMBERSHIP ORGANIZATIONS	4 115	10,083	10,083	569.02
8900 8910	MISCELLANEOUS SERVICES ENGINEERING AND ARCHITECTURAL SERVICES	115	437,357	369,190	23,448.84
SERV	TOT. SERVICES	289	4,551,195	4,422,667	281,946.16
9393	LOCAL GOVERNMENT - MUNICIPALITIES	10	312,916	279,591	19,143.30
GOVT	TOT. GOVERNMENT	10	312,916	279,591	19,143.30
9999	NONCLASSIFIABLE ESTABLISHMENTS - (SERVICES)				
тот-	TOTAL FOR ALL INDUSTRIES IN THIS LOCATION	844	15,304,430	12,714,734	824,894.82
TEL-	INTERSTATE TELECOMMUNICATIONS	90	162,901	162,389	6,901.54

TAXATION AND REVENUE DEPARTMENT STATE OF NEW MEXICO COMBINED REVENUE SYSTEM

_

PAGE 13 RUN DATE: 05/12/97 RUN NUMBER: 910.00

-

* MONTHLY * * EDITED *

BUSINESS ACTIVITY REPORTED IN APRIL, 1997

ANALYSIS OF GROSS RECEIPTS TAX BY STANDARD INDUSTRIAL CLASSIFICATION

LOCATION	•	05-000	CURRY	COUNTY	
LOCALION	•	03 000	CORRI	0001111	

SIC CODE		ND. TAX RETURNS	TOTAL REPORTED GROSS RECEIPTS	TAXABLE GROSS RECEIPTS	REPORTED TAX DUE
0100 0700 AGRI	AGRICULTURAL PRODUCTION AGRICULTURAL SERVICES TOT. AGRICULTURE				
1389 MINE	OIL AND GAS FIELD SERVICES, EXCEPT DRILLING TOT. MINING				
1500 1610 1620	GENERAL BUILDING CONTRACTORS HIGHWAY CONTRACTORS NON-BUILDING HEAVY CONTRACTORS, EXCEPT HIGHWAY	61	2,779,540	2,074,085	115,961.98
1700 CONS	SPECIAL TRADE CONTRACTORS TOT. CONTRACT CONSTRUCTION	88 153	2,373,061 5,348,995	1,823,427 4,084,526	103,730.95 231,030.66
2000 2300 2400	FOOD AND KINDRED PRODUCTS, EXCEPT MEAT PRODUCTS APPAREL AND TEXTILE MILL PRODUCTS LUMBER, WOOD AND PAPER PRODUCTS				
2700 2800 3200	PRINTING AND PUBLISHING CHEMICALS AND ALLIED PRODUCTS STONE, CLAY, GLASS, AND CONCRETE PRODUCTS	4	223,685	166,897	10,117.85
3400	PRIMARY METAL INDUST., FABRICATED METAL PRODUCTS				
3500 3600	MACHINERY, EXCEPT ELECTRICAL	3 5	225,350	7,703	463.20
3600	ELECTRICAL MACHINERY,EQUIPMENT AND SUPPLIES TRANSPORTATION EQUIPMENT	5	8,435	8,435	511.29
3900	MISCELLANEOUS MANUFACTURING	21	1,843,840	41,623	2,414.75
MFG-	TOT. MANUFACTURING	42	2,872,362	317,945	19, 162.50
4000	RAILROAD TRANSPORTATION				
4100	LOCAL AND HIGHWAY PASSENGER TRANSPORTATION				
4200	MOTOR FREIGHT TRANS., WAREHOUSING, TRANS. SERVICES	6	68,794	24,847	1,506.35
4500 4810	AIR TRANSPORTATION TELEPHONE AND TELEGRAPH COMMUNICATIONS	83	1 100 700	1 070 151	60.060.01
4810	RADIO AND TELEVISION BROADCASTING	10	1,103,789 433,046	1,076,151	63,869.31
4900	ELECTRIC WATER AND SANITARY SERVICE UTILITIES	13	3,100,766	415,272 2,097,857	24,806.22 122,786.03
4920	GAS UTILITIES	6	1,030,863	870,657	51,521.03
TCU-	TOT. TRANSPORTATION, COMMUNICATIONS AND UTILITIES	126	5,890,781	4,638,307	273,722.37
100	TOT: TRANSFORTATION, COMMONICATIONS AND OTIEITIES	120	5,650,781	4,638,307	2/3,/22.3/
5010	MOTOR VEHICLES AND AUTOMOTIVE EQUIPMENT	4	194,361	77,379	4,691.08
5020	DRUGS, CHEMICALS AND ALLIED PRODUCTS	5	411,823	278,872	16,906.60
5040	GROCERIES AND RELATED PRODUCTS	8	682,712	107,205	6,016.60
5070	HARDWARE, PLUMBING AND HEATING EQUIP. AND SUPPLIES	6	156,268	20, 167	1,218.10
5080	MACHINERY, EQUIPMENT AND SUPPLIES	8	113,082	73,350	4,312.61
5090	MISCELLANEOUS WHOLESALERS	64	1,766,711	289,131	17,304.63
5092	PETROLEUM AND PETROLEUM PRODUCTS	6	439,086	421,918	25,336.80
WHSL	TOT. WHOLESALE TRADE	101	3,764,043	1,268,022	75,786.42

PAGE 14 RUN DATE: 05/12/97 RUN NUMBER: 910.00

* MONTHLY * * EDITED *

BUSINESS ACTIVITY REPORTED IN APRIL, 1997

LOCATION : 05-000 CURRY COUNTY

SIC CODE		ND. TAX RETURNS	TOTAL REPORTED GROSS RECEIPTS	TAXABLE GROSS RECEIPTS	REPORTED TAX DUE
5200 5251	BUILDING MATERIALS HARDWARE STORES	8	838,247	358,668	21,697.69
5252	FARM EQUIPMENT DEALERS	8	516,194	265,774	14,285.39
5300	GENERAL MERCHANDISE, EXCEPT DEPARTMENT STORES	21	377,510	307, 102	18,606.73
5310	DEPARTMENT STORES	8	2,328,971	2,243,123	135,987,86
5400	RETAIL FOOD STORES	36			
5510	MOTOR VEHICLE DEALERS	5	4,416,226	3,806,726	230,408.98
5540	GASOLINE SERVICE STATIONS	12	369,377 152,945	230,696 103,803	13,985.91 6,293.05
5592	MOBILE HOME DEALERS	12	152,945	103,803	6,293.05
5599	MISCELLANEOUS VEHICLE AND AUTO ACCESSORY DEALERS	12	454,406	337,453	20,449,60
5600	APPAREL AND ACCESSORY STORES	15	751,286	745,410	45,190.48
5700	FURNITURE, HOME FURNISHINGS AND APPLIANCE STORES	22	670,168	567,861	34,388.79
5800	EATING AND DRINKING PLACES	35	1,869,513	1,860,633	112,726.78
5813	LIQUOR DISPENSERS - BY THE DRINK	6	263,382	249,110	15,102.30
5910	DRUG AND PROPRIETARY STORES	5	1,131,660	954,801	57,884.82
5920	PACKAGE LIQUOR STORES	5	1,131,660	954,801	57,884.82
5990	MISCELLANEOUS RETAILERS	246	6,145,866	5,433,591	328,601.79
RETL	TOT. RETAIL TRADE	444	20,565,972	17,698,219	1,069,764.24
NETE			20,000,072	17,000,210	1,000,704.24
6000 6100 6120 6200	BANKS CREDIT AGENCIES, EXCEPT BANKS AND S-AND-L ASSOC. SAVINGS AND LOAN ASSOCIATIONS SECUTY. AND COMDTY. BROKERS, DELRS., EXCGS., SERV.	5	185,458	175,777	10,656.46
6300	INSURANCE AGENTS, CARRIERS, BROKERS AND SERVICES	4	82,320	82.320	4,990.67
6510	REAL EST. OPER-LESR-AGT., ETC., AND TITLE ABSTRACT	42	1,156,790	128,488	7,665.88
6700	HOLDING AND OTHER INVESTMENT COMPANIES	72	1,150,750	120,400	7,005.00
FIRE	TOT. FINANCE, INSURANCE AND REAL ESTATE	56	1,726,221	668,205	40,386.24
7000	HOTELS, MOTELS, TRAILER PARKS AND OTHER LODGING	13	274,231	224,421	13,597.94
7200	PERSONAL SERVICES	45	179,424	162,592	9,556.35
7300	MISCELLANEOUS BUSINESS SERVICES	65	1,910,066	1,790,793	104,839.84
7500	AUTOMOBILE RENTAL, REPAIR AND OTHER SERVICES	57	742,562	585,752	35,211,89
7600	MISCELLANEOUS REPAIR SERVICES	35	354,520	281,596	16,459.81
7800	MOTION PICTURE THEATERS AND PRODUCTION		,		
7900	AMUSEMENT AND RECREATION SERVICES	12	81,050	80.677	4,891.03
8010	PHYSICIANS, DENTISTS AND OTHERS	40	1,368,759	1,338,348	81,137.32
8060	HOSPITALS AND OTHER HEALTH SERVICES	9	914,038	914,038	55,413.54
8100	LEGAL SERVICES	20	224,013	223,267	13,535.56
8200	EDUCATIONAL SERVICES	6	13,365	12,741	764.86
8600	NONPROFIT MEMBERSHIP ORGANIZATIONS	•		,	
8900	MISCELLANEOUS SERVICES	192	1,357,269	1,070,107	64,643.03
8910	ENGINEERING AND ARCHITECTURAL SERVICES		,,200	.,,	
SERV	TOT. SERVICES	498	7,817,350	7,082,383	424,183.03



TAXATION AND REVENUE DEPARTMENT STATE OF NEW MEXICO COMBINED REVENUE SYSTEM ANALYSIS OF GROSS RECEIPTS TAX BY STANDARD INDUSTRIAL CLASSIFICATION

PAGE 15 RUN DATE: 05/12/97 RUN NUMBER: 910.00

* MONTHLY * * EDITED *

BUSINESS ACTIVITY REPORTED IN APRIL, 1997

LOCATION : 05-000 CURRY COUNTY

SIC CODE		NO. TAX RETURNS	TOTAL REPORTED GROSS RECEIPTS	TAXABLE GROSS RECEIPTS	REPORTED TAX DUE
TOT-	TOTAL FOR ALL INDUSTRIES IN THIS LOCATION	1,429	48,088,559	35,827,836	2,138,099.91
TEL-	INTERSTATE TELECOMMUNICATIONS	60	461,890	461,602	19,618.07

COMBINED		OF NEW MEXICO REVENUE SYS	D TEM	PAGE 16 RUN DATE: 05/12/97 RUN NUMBER: 910.00		
	MONTHLY * ANALYS EDITED *	IS OF GRUSS RECEIFTS TAX I	JI JIANDARD	INDOSTRIAL CLASSIFI		
		BUSINESS ACTIVITY RE	EPORTED IN	APRIL, 1997		
LOCATI	ION : 27-000 DE BACA COUNTY					
SIC			NO. TAX RETURNS	TOTAL REPORTED GROSS RECEIPTS	TAXABLE GROSS RECEIPTS	REPORTED TAX DUE
0100 AGRI	AGRICULTURAL PRODUCTION TOT. AGRICULTURE					
1389 MINE	OIL AND GAS FIELD SERVICES, TOT. MINING	EXCEPT DRILLING				
1500 1610 1700 CONS	GENERAL BUILDING CONTRACTOR HIGHWAY CONTRACTORS SPECIAL TRADE CONTRACTORS TOT. CONTRACT CONSTRUCTION	5	10 18	66,034 591,655	23,085 316,597	1,354.41 17,885.27
2700 3500 3900 MFG-	PRINTING AND PUBLISHING MACHINERY, EXCEPT ELECTRICA MISCELLANEOUS MANUFACTURING TOT. MANUFACTURING		5	30,832	19,919	1,232.50
4100 4200 4810 4830	LOCAL AND HIGHWAY PASSENGER MOTOR FREIGHT TRANS., WAREH TELEPHONE AND TELEGRAPH COM RADIO AND TELEVISION BROADC.	DUSING, TRANS. SERVICES MUNICATIONS	4 14	67,045 71,301	865 63,902	48.65 3,791.87
4900 4920 TCU-	ELECTRIC WATER AND SANITARY GAS UTILITIES TOT. TRANSPORTATION, COMMUN		4 3 28	103,287 93,663 356,858	85,126 82,845 253,860	5,036.32 5,059.48 15,243.24
5080 5090 WHSL	MACHINERY, EQUIPMENT AND SU MISCELLANEOUS WHOLESALERS TOT. WHOLESALE TRADE	PPLIES				
5200 5300 5400 5540 5600	BUILDING MATERIALS GENERAL MERCHANDISE, EXCEPT RETAIL FOOD STDRES GASOLINE SERVICE STATIONS APPAREL AND ACCESSORY STORE	5	3	6,534	6,534	392.51
5700 5800	FURNITURE, HOME FURNISHINGS EATING AND DRINKING PLACES		4 3	33,990	33,990 48,345	2,103.12 2,965.98
58 13 59 10 5990 RETL	LIQUOR DISPENSERS - BY THE I DRUG AND PROPRIETARY STORES MISCELLANEOUS RETAILERS TOT. RETAIL TRADE		3 27 47	48,345 375,131 836,081	48,345 75,690 415,064	4,611.31 25,572.98
6000 6200 6510	BANKS SECUTY. AND COMDTY. BROKERS REAL EST. OPER-LESR-AGT., E	TC., AND TITLE ABSTRACT				
FIRE	TOT. FINANCE, INSURANCE AND	REAL ESTATE	6	5,032	4,776	295.27



TAXATION AND REVENUE DEPARTMENT STATE OF NEW MEXICO COMBINED REVENUE SYSTEM ANALYSIS OF GROSS RECEIPTS TAX BY STANDARD INDUSTRIAL CLASSIFICATION

PAGE 17

RUN DATE: 05/12/97

RUN NUMBER: 910.00

* MONTHLY * * EDITED *

BUSINESS ACTIVITY REPORTED IN APRIL, 1997

LOCATION : 27-000 DE BACA COUNTY

SIC CODE		ND. TAX RETURNS	TOTAL REPORTED GROSS RECEIPTS	TAXABLE GROSS RECEIPTS	REPORTED TAX DUE
7000 7200 7300 7500 7600 7900 8010	HOTELS, MOTELS, TRAILER PARKS AND OTHER LODGING PERSONAL SERVICES MISCELLANEOUS BUSINESS SERVICES AUTOMOBILE RENTAL, REPAIR AND OTHER SERVICES MISCELLANEOUS REPAIR SERVICES AMUSEMENT AND RECREATION SERVICES	8 5	40, 111 17, 481	38,256 15,637	2,222.02 963.91
8060 8600	PHYSICIANS, DENTISTS AND OTHERS HOSPITALS AND OTHER HEALTH SERVICES NONPROFIT MEMBERSHIP ORGANIZATIONS	3	89,733	89,733	5,552.20
8900 SERV	MISCELLANEOUS SERVICES TOT. SERVICES	10 34	54,425 258,368	53,878 254,123	3,333.72 15,571.90
тот-	TOTAL FOR ALL INDUSTRIES IN THIS LOCATION	143	2,348,859	1,281,163	76,747.51
TEL-	INTERSTATE TELECOMMUNICATIONS	12	1,837	1,835	77.99

* MONTHLY * * EDITED *

BUSINESS ACTIVITY REPORTED IN APRIL, 1997

LOCATION : 07-000 DONA ANA COUNTY

SIC CODE		NO. TAX RETURNS	TOTAL REPORTED GROSS RECEIPTS	TAXABLE GROSS RECEIPTS	REPORTED TAX DUE
0100 0700 AGRI	AGRICULTURAL PRODUCTION AGRICULTURAL SERVICES TOT. AGRICULTURE	23 15 38	3,688,501 145,823 3,834,324	39,658 142,974 182,632	2,469.34 8,900.47 11,369.81
1381 1389 MINE	OIL AND GAS WELL DRILLING OIL AND GAS FIELD SERVICES, EXCEPT DRILLING TOT. MINING				
1500	GENERAL BUILDING CONTRACTORS	223	11,784,217	9,555,056	587,141.83
1610	HIGHWAY CONTRACTORS	4	875,651	813,560	51,123.81
1620	NON-BUILDING HEAVY CONTRACTORS, EXCEPT HIGHWAY	19	3,717,480	3,706,348	220,084.73
1700	SPECIAL TRADE CONTRACTORS	222	7,137,043	4,044,885	250,060.13
CONS	TOT. CONTRACT CONSTRUCTION	468	23,514,390	18,119,849	1,108,410.50
00145	TOT. CONTRACT CONSTRUCTION	400	23, 514, 390	10,119,649	1,108,410.50
2000 2300	FOOD AND KINDRED PRODUCTS, EXCEPT MEAT PRODUCTS APPAREL AND TEXTILE MILL PRODUCTS	20	1,949,250	379,944	24,220.84
2400	LUMBER, WOOD AND PAPER PRODUCTS	10	534,209	74,275	4,735.04
2700	PRINTING AND PUBLISHING	7	419,218	208,336	12,523.16
2800	CHEMICALS AND ALLIED PRODUCTS		,	,	;020110
2900	PETROLEUM REFINING AND RELATED INDUSTRIES				
3200	STONE, CLAY, GLASS, AND CONCRETE PRODUCTS	4	367,155	53,025	3.351.55
3400	PRIMARY METAL INDUST., FABRICATED METAL PRODUCTS	Ř	339,282	75,029	4,561.53
3500	MACHINERY, EXCEPT ELECTRICAL	8 4	341,203	27,750	1,618.43
3600	ELECTRICAL MACHINERY, EQUIPMENT AND SUPPLIES	8	61,971		
3670	ELECTRONIC COMPONENTS AND ACCESSORIES	0	61,971	45,364	2,851.51
3700	TRANSPORTATION EQUIPMENT	3	420 720	420 700	0E C10 0E
3800	PROF., SCIENTIF., OPTIC., OTHER PRECIS. INSTRUMTS.	3	439,722	439,722	25,612.95
3900		40	0 070 440	000 000	04 000 FF
	MISCELLANEOUS MANUFACTURING	43	3,370,118	363,286	21,629.57
MFG-	TOT. MANUFACTURING	114	7,980,049	1,717,798	104,353.59
4400	LOCAL AND LITCHWAY DASSENCED TRANSPORTATION				
4100	LOCAL AND HIGHWAY PASSENGER TRANSPORTATION				
4200	MOTOR FREIGHT TRANS., WAREHOUSING, TRANS. SERVICES	23	2,955,924	148,728	9,080.23
4500	AIR TRANSPORTATION				
4810	TELEPHONE AND TELEGRAPH COMMUNICATIONS	107	3,720,584	3,706,784	230,459.90
4830	RADIO AND TELEVISION BROADCASTING	6	133,345	103,380	6,482.08
4900	ELECTRIC WATER AND SANITARY SERVICE UTILITIES	33	6,617,984	5,178,832	317,414.09
4920	GAS UTILITIES				
тси-	TOT. TRANSPORTATION, COMMUNICATIONS AND UTILITIES	175	14,303,306	9,864,614	608,948.66
5010	MOTOR VEHICLES AND AUTOMOTIVE EQUIPMENT				
5020	DRUGS, CHEMICALS AND ALLIED PRODUCTS	7	899,182	13,002	770.38
5040	GROCERIES AND RELATED PRODUCTS	19	1,618,197	316,931	19,323.00
5060	ELECTRICAL GOODS AND HOUSEHOLD APPLIANCES		.,,	0.0,001	.0,020.00
5070	HARDWARE, PLUMBING AND HEATING EQUIP. AND SUPPLIES	8	807,066	126,123	8,040.37

TAXATION AND REVENUE DEPARTMENT STATE OF NEW MEXICO COMBINED REVENUE SYSTEM ANALYSIS OF GROSS RECEIPTS TAX BY STANDARD INDUSTRIAL CLASSIFICATION

PAGE 19 RUN DATE: 05/12/97 RUN NUMBER: 910.00

* MONTHLY * * EDITED *

BUSINESS ACTIVITY REPORTED IN APRIL, 1997

LOCATION : 07-000 DONA ANA COUNTY

SIC CODE		NO. TAX RETURNS	TOTAL REPORTED GROSS RECEIPTS	TAXABLE GROSS RECEIPTS	REPORTED TAX DUE
5080	MACHINERY, EQUIPMENT AND SUPPLIES	17	1,789,537	575,445	35,212.53
5090	MISCELLANEOUS WHOLESALERS	105	2 202 405	303,443	24,884.14
5092	PETROLEUM AND PETROLEUM PRODUCTS	15	3,292,405	575,445 393,273 844,827 2,519,691	24,884.14
WHSL	TOT. WHOLESALE TRADE	179	1,375,360	844,827	52,545.75
WHIL		179	10,560,518	2,519,691	156,656.73
5200	BUILDING MATERIALS HARDWARE STORES FARM EQUIPMENT DEALERS GENERAL MERCHANDISE, EXCEPT DEPARTMENT STORES	14	2,644,011	1,079,722	68,401.33
5251	HARDWARE STORES	9	1,098,742	906,905	57,723.98
5252	FARM EQUIPMENT DEALERS	3	157,543	65,752	3,891.05
5300	GENERAL MERCHANDISE, EXCEPT DEPARTMENT STORES	34	2,019,531	1.876.282	118,719.28
5310	DEPARTMENT STORES	11	6.480.418	6.341.023	404,239.20
5400	RETAIL FOOD STORES	61	11.238.335	9,508,012	604,980.58
5510	MOTOR VEHICLE DEALERS	12	3 360 677	1 152 482	73,397.91
5540	GASOLINE SERVICE STATIONS	24	2 071 136	542 247	34, 149.37
5592	MOBILE HOME DEALERS	7	1 585 912	1 179 379	94,310.41
5599	DEPARTMENT STORES RETAIL FOOD STORES MOTOR VEHICLE DEALERS GASOLINE SERVICE STATIONS MOBILE HOME DEALERS MISCELLANEOUS VEHICLE AND AUTO ACCESSORY DEALERS APPAREL AND ACCESSORY STORES	30	1 913 616	1 479 974	94,310.41
5600	ADDADEL AND ACCESSORY STORES	40	1,313,010	1,4/0,0/4	94,205.95
5700	AFFAREL AND ACCESSORT STORES	40	1,767,374	1,737,695	110,681.77
5800	FATING AND DRINKING DIAGES	28	1,225,809	997,574	63,593.56
	LAURD DICERCERCE BY THE DRINK	132	4,780,702	4,552,692	289,222.71
5813	LIQUOR DISPENSERS - BY THE DRINK	20	1,639,819	1,631,792	101,993.36
5910	DRUG AND PROPRIETARY STORES	3	2,071,060	1,862,572	118,738.95
5920	PACKAGE LIQUOR STORES	7	291,886	289,492	17,993.71
5990	MISCELLANEOUS RETAILERS	456	16,061,724	12,243,180	777,995.84
RETL	APPAREL AND ACCESSORY STORES FURNITURE, HOME FURNISHINGS AND APPLIANCE STORES EATING AND DRINKING PLACES LIQUOR DISPENSERS - BY THE DRINK DRUG AND PROPRIETARY STORES PACKAGE LIQUOR STORES MISCELLANEOUS RETAILERS TOT. RETAIL TRADE	899	60,428,294	1,079,722 906,905 65,752 1,876,282 6,341,023 9,508,012 1,152,482 542,247 1,479,379 1,478,874 1,737,695 997,574 4,552,692 1,631,792 1,862,572 289,492 12,243,180 47,745,676	3,034,238.96
6000	BANKS	10	833 056	612,678 75,704	38,732.39
6100	CREDIT AGENCIES, EXCEPT BANKS AND S-AND-L ASSOC.	12	77,626	75,704	4,773.75
6120	SAVINGS AND LOAN ASSOCIATIONS				
6200	SECUTY. AND COMDTY. BROKERS, DELRS., EXCGS., SERV.	8	156,900	156,900	9,998.25
6300	INSURANCE AGENTS, CARRIERS, BROKERS AND SERVICES	16	106,296	103.956	6,605,40
6510	REAL EST. OPER-LESR-AGT., ETC., AND TITLE ABSTRACT	61	1.364.453	856,882	53,473,85
6550	SECUTY. AND COMDTY. BROKERS, DELRS., EXCGS., SERV. INSURANCE AGENTS, CARRIERS, BROKERS AND SERVICES REAL EST. OPER-LESR-AGT., ETC., AND TITLE ABSTRACT REAL ESTATE SUBDIVIDERS AND DEVELOPERS	5	390.583	156,900 103,956 856,882 0	0.00
6700	HOLDING AND OTHER INVESTMENT COMPANIES			c -	0.00
FIRE	TOT. FINANCE, INSURANCE AND REAL ESTATE	118	3,359,321	1,929,703	121,462.07
7000	HOTELS, MOTELS, TRAILER PARKS AND OTHER LODGING PERSONAL SERVICES MISCELLANEOUS BUSINESS SERVICES	44	1,401,155	1,127,493	71 930 67
7200	DEDSONAL SEDVICES	106	1,401,155	1,127,493	71,839.67
7300	MISCELLANEOUS DUSINESS SEDVICES	196	1,814,516	1,698,436	107,218.07
7391	MISCELLANEOUS DUSINESS SERVICES	217	6,292,250	4,883,921	305,147.55
	AUTOMOBILE DENTAL DEDATE AND OTHER CERVICES		4,790,793	4,726,058	274,719.51
7500	AUTUMUBILE RENTAL, REPAIR AND UTHER SERVICES	114	1,184,040	1,063,235	66,740.80
7600	MISCELLANEOUS REPAIR SERVICES	63	350,047	251,766	15,582.33
7800	MULION PICTURE THEATERS AND PRODUCTION	3	351,223	344,229	21,944.62
7900	AMUSEMENT AND RECREATION SERVICES	17	94,092	94,092	5,990.32
8010	PHYSICIANS, DENTISTS AND OTHERS	143	5,181,944	4,978,969	316,632.92
8060	PERSONAL SERVICES MISCELLANEOUS BUSINESS SERVICES COMMERCIAL RESEARCH AND DEVELOPMENT LABORATORIES AUTOMOBILE RENTAL, REPAIR AND OTHER SERVICES MISCELLANEOUS REPAIR SERVICES MOTION PICTURE THEATERS AND PRODUCTION AMUSEMENT AND RECREATION SERVICES PHYSICIANS, DENTISTS AND OTHERS HOSPITALS AND OTHER HEALTH SERVICES	48	4,190,998	1,127,493 1,698,436 4,883,921 4,726,058 1,063,235 251,766 344,229 94,092 4,978,969 3,119,154	192,345.49

PAGE 20 RUN DATE: 05/12/97 RUN NUMBER: 910.00

* MONTHLY * * EDITED *

BUSINESS ACTIVITY REPORTED IN APRIL, 1997

LOCATION : 07-000 DONA ANA COUNTY

SIC		NO. TAX RETURNS	TOTAL REPORTED GROSS RECEIPTS	TAXABLE GROSS RECEIPTS	REPORTED TAX DUE
8100 8200 8600 8900 8910 SERV	LEGAL SERVICES EDUCATIONAL SERVICES NONPROFIT MEMBERSHIP ORGANIZATIONS MISCELLANEOUS SERVICES ENGINEERING AND ARCHITECTURAL SERVICES TOT. SERVICES	47 38 5 436 30 1,405	770,630 604,814 34,360 7,439,921 3,741,392 38,242,176	751,986 593,503 34,360 5,870,824 3,692,663 33,230,689	47,939.14 36,433.22 2,190.45 358,461.27 215,659.90 2,038,845.26
9393 9395 GOVT	LOCAL GOVERNMENT - MUNICIPALITIES LOCAL GOVERNMENT - SCHOOL DISTRICTS TOT, GOVERNMENT				
9999	NONCLASSIFIABLE ESTABLISHMENTS ~ (SERVICES)	11	62,979	1,702	106.09
TOT-	TOTAL FOR ALL INDUSTRIES IN THIS LOCATION	3,412	163,087,580	116,095,588	7,234,261.21
TEL-	INTERSTATE TELECOMMUNICATIONS	100	1,263,464	1,256,585	53,404.87



TAXATION AND REVENUE DEPARTMENT STATE OF NEW MEXICO COMBINED REVENUE SYSTEM ANALYSIS OF GROSS RECEIPTS TAX BY STANDARD INDUSTRIAL CLASSIFICATION

* MONTHLY * * EDITED *

BUSINESS ACTIVITY REPORTED IN APRIL, 1997

LOCATION : 03-000 EDDY COUNTY

SIC CODE		NO. TAX RETURNS	TOTAL REPORTED GROSS RECEIPTS	TAXABLE GROSS RECEIPTS	REPORTED TAX DUE
0100 0700 AGRI	AGRICULTURAL PRODUCTION AGRICULTURAL SERVICES TOT. AGRICULTURE	6	616,664	38,236	2,214.80
		0	010,004	30,230	2,214.80
1310	CRUDE PETROL., NATURAL GAS, NATURAL GAS LIQUIDS	. –			
1381	OIL AND GAS WELL DRILLING	17	3,976,628	3,857,927	218,089.88
1389 1400	OIL AND GAS FIELD SERVICES, EXCEPT DRILLING NONMETALLIC MINERALS, EXCEPT FUELS AND POTASH	45	4,114,346	4,056,011	231,108.83
MINE	TOT. MINING	68	8,471,615	8,289,082	472,163.91
1500	GENERAL BUILDING CONTRACTORS	52	8,445,495	8,277,635	471,057.31
1610	HIGHWAY CONTRACTORS	3	153,938	143,006	8,817.19
1620	NON-BUILDING HEAVY CONTRACTORS, EXCEPT HIGHWAY	5	305,470	301,757	17,797.30
1700	SPECIAL TRADE CONTRACTORS	97	2,620,559	2, 150, 581	125,490.43
CONS	TOT. CONTRACT CONSTRUCTION	157	11,525,462	10,872,980	623, 162.23
			· · · · · · · · · · · · · · · · · · ·		010,00100
2300	APPAREL AND TEXTILE MILL PRODUCTS				
2400	LUMBER, WOOD AND PAPER PRODUCTS	3	188,739	114,899	7,109.38
2700	PRINTING AND PUBLISHING	5	217,948	194,830	12,054.27
2800	CHEMICALS AND ALLIED PRODUCTS	4	87,441	48,489	3,000,23
2900	PETROLEUM REFINING AND RELATED INDUSTRIES	5	6,273,553	206,601	12,775.35
3200	STONE, CLAY, GLASS, AND CONCRETE PRODUCTS				· - , · · · · · · · · ·
3400	PRIMARY METAL INDUST., FABRICATED METAL PRODUCTS	3	151,809	146,282	8,229.44
3500	MACHINERY, EXCEPT ELECTRICAL				
3600 3700	ELECTRICAL MACHINERY,EQUIPMENT AND SUPPLIES TRANSPORTATION EQUIPMENT	7	38,184	19,650	1,215.73
3900	MISCELLANEOUS MANUFACTURING	15	355,454	269,063	15,380.53
MFG-	TOT. MANUFACTURING	49	8,086,106	1,727,868	104,789.72
4400	LOCAL AND LITCHWAY DASSENCED TRANSPORTATION				
4100 4200	LOCAL AND HIGHWAY PASSENGER TRANSPORTATION				
	MOTOR FREIGHT TRANS., WAREHOUSING, TRANS. SERVICES	25	1,376,411	1,122,938	62,097.90
4500	AIR TRANSPORTATION	4	8,025	8,025	451.38
4810	TELEPHONE AND TELEGRAPH COMMUNICATIONS	80	502,798	474,559	28,524.51
4830	RADIO AND TELEVISION BROADCASTING				
4900	ELECTRIC WATER AND SANITARY SERVICE UTILITIES	10	10,167,931	5,359,344	311,294.96
4920	GAS UTILITIES	5	918,406	789,068	48,046.15
TCU-	TOT. TRANSPORTATION, COMMUNICATIONS AND UTILITIES	128	13,128,178	7,898,223	459,342.79
5010	MOTOR VEHICLES AND AUTOMOTIVE EQUIPMENT				
5020	DRUGS, CHEMICALS AND ALLIED PRODUCTS	. 7	332,059	223,390	13,661.99
5040	GROCERIES AND RELATED PRODUCTS	5	250,509	10,638	
5060	ELECTRICAL GOODS AND HOUSEHOLD APPLIANCES	5	250, 509	10,030	658.21
5070	HARDWARE, PLUMBING AND HEATING EQUIP. AND SUPPLIES				
5080	MACHINERY, EQUIPMENT AND SUPPLIES	17	2,308,365	2,096,634	124,861.44

RUN DATE: 05/12/97 RUN NUMBER: 910.00

PAGE 21

* MONTHLY * * EDITED *

BUSINESS ACTIVITY REPORTED IN APRIL, 1997

LOCATION : 03-000 EDDY COUNTY

SIC CODE		NO. TAX RETURNS	TOTAL REPORTED GROSS RECEIPTS	TAXABLE GROSS RECEIPTS	REPORTED TAX DUE
5090	MISCELLANEOUS WHOLESALERS	61	7,518,620	296,004	17,478.76
	MISCELLANEOUS WELLESALERS	13	1,064,663	800,550	49,395.78
5092	PETROLEUM AND PETROLEUM PRODUCTS	13			
WHSL	MISCELLANEOUS WHOLESALERS PETROLEUM AND PETROLEUM PRODUCTS TOT. WHOLESALE TRADE	107	11,971,277	3,809,379	229,702.53
5200	BUILDING MATERIALS	10	1,171,948	870,738	53,876.94
5251	HARDWARE STORES	3		50 500	
5252	FARM EQUIPMENT DEALERS	10	527,382	367,217	21,469.18
5300	GENERAL MERCHANDISE, EXCEPT DEPARTMENT STORES		414,019	288 212	17,766.17
5310	DEPARTMENT STORES	11	2,474,033	56,730 367,217 288,212 2,401,118 4,569,293 168,844 46,257 228,546 266,247	148,568.96
5400	RETAIL FOOD STORES	25	5,001,980	4 569 293	282,461.23
		23	242,373	4,000,200	10,447.20
5510	MOTOR VEHICLE DEALERS	4	242,373	100,044	10,447.20
5540	GASOLINE SERVICE STATIONS	4	101,603	46,257	2,855.93
5592	MOBILE HOME DEALERS	3 5	248,259	228,546	14,141.26
5599	MISCELLANEOUS VEHICLE AND AUTO ACCESSORY DEALERS	5	362,198	266,247	16,474.03
5600	APPAREL AND ACCESSORY STORES	15	418,939	266,247 418,396 264,518	25,885.98
5700	FURNITURE, HOME FURNISHINGS AND APPLIANCE STORES	9	264,518	264,518	16,367.04
5800	EATING AND DRINKING PLACES	55	1.602.309	1.483.083	91,520.69
5813	LIQUOR DISPENSERS - BY THE DRINK	11	199,884	199.884	12,367.79
5910	DRUG AND PROPRIETARY STORES	4	1 073 471	1,483,083 199,884 870,699 569,101	53,874.48
5920	PACKAGE LIQUOR STORES	4	569 239	569 101	33,335.99
5990	MISCELLANEOUS RETAILERS	235	5 953 803	5 126 596	212,000,47
		424	3,333,803	10 105 479	313,809.47 1,118,732.52
RETL	TOT. RETAIL TRADE	424	264,518 1,602,309 199,884 1,073,471 569,239 5,953,803 20,707,295	16, 195,476	1,110,752.52
6000	BANKS	7	452,534	342,203	21,173.81
6100	CREDIT AGENCIES, EXCEPT BANKS AND S-AND-L ASSOC.				
6120	SAVINGS AND LOAN ASSOCIATIONS				
6200	SECUTY. AND COMDTY. BROKERS, DELRS., EXCGS., SERV.				
6300	INSURANCE AGENTS, CARRIERS, BROKERS AND SERVICES	4	82,428	2,945	182.22
6510	REAL EST. OPER-LESR-AGT., ETC., AND TITLE ABSTRACT	22	82,428 262,875	197,836	12,241.11
6550	REAL ESTATE SUBDIVIDERS AND DEVELOPERS		328,428-	215,438-	13,330.22-
		0	528,428	215,458	13,330.22
6700	HOLDING AND OTHER INVESTMENT COMPANIES		504 040	0.47 0.00	04 507 04
FIRE	TOT. FINANCE, INSURANCE AND REAL ESTATE	4 1	504,840	347,926	21,527.94
7000	HOTELS, MOTELS, TRAILER PARKS AND OTHER LODGING	43	419,281	392,140	24,130.03
7200	PERSONAL SERVICES	94	550,794		
7300	MISCELLANEOUS BUSINESS SERVICES	79	1,454,657	1.365 509	84,078.82
7500	AUTOMOBILE RENTAL, REPAIR AND OTHER SERVICES	35	1,373,256	539,689 1,365,509 550,685	33,753.48
		39	1,373,230	334,079	20,755.48
7600	MISCELLANEOUS REPAIR SERVICES	39	404,743	334,079	20,415.87
7800	MOTION PICTURE THEATERS AND PRODUCTION				
7900	AMUSEMENT AND RECREATION SERVICES				
8010	PHYSICIANS, DENTISTS AND OTHERS	25		661,776	40,947.40
8060	HOSPITALS AND OTHER HEALTH SERVICES	8	5,338,146	1,343,225 272,711	83,112.02
8100	LEGAL SERVICES	7	272,711	272,711	16,874.00
8200	EDUCATIONAL SERVICES	6	4,841	4,841	299.55



TAXATION AND REVENUE DEPARTMENT STATE OF NEW MEXICO COMBINED REVENUE SYSTEM ANALYSIS OF GROSS RECEIPTS TAX BY STANDARD INDUSTRIAL CLASSIFICATION

PAGE 23 RUN DATE: 05/12/97 RUN NUMBER: 910.00

* MONTHLY * * EDITED *

BUSINESS ACTIVITY REPORTED IN APRIL, 1997

LOCATION : 03-000 EDDY COUNTY

SIC CODE		NO. TAX RETURNS	TOTAL REPORTED GROSS RECEIPTS	TAXABLE GROSS RECEIPTS	REPORTED TAX DUE
8600 8900 8910 SERV	NONPROFIT MEMBERSHIP ORGANIZATIONS MISCELLANEOUS SERVICES ENGINEERING AND ARCHITECTURAL SERVICES TOT. SERVICES	5 277 7 629	10,887 3,826,167 551,451 14,993,266	10,887 3,557,126 540,968 9,696,117	627.23 212,904.83 30,589.04 588,379.49
9999	NONCLASSIFIABLE ESTABLISHMENTS - (SERVICES)	6	3,968	3,968	245.54
TOT-	TOTAL FOR ALL INDUSTRIES IN THIS LOCATION	1,615	90,008,670	60,879,257	3,620,261.47
TEL-	INTERSTATE TELECOMMUNICATIONS	70	268,551	266,367	11,320.62

PAGE 24 RUN DATE: 05/12/97 RUN NUMBER: 910.00

* MONTHLY * * EDITED *

BUSINESS ACTIVITY REPORTED IN APRIL, 1997

LOCATION : 08-000 GRANT C	COUNTY
---------------------------	--------

SIC CODE		NO. TAX RETURNS	TOTAL REPORTED GROSS RECEIPTS	TAXABLE GROSS RECEIPTS	REPORTED TAX DUE
0100 0700 AGRI	AGRICULTURAL PRODUCTION AGRICULTURAL SERVICES TOT. AGRICULTURE	4	7,889	7,889	458.55
1020 1094 1310 1389 MINE	COPPER URANIUM CRUDE PETROL., NATURAL GAS, NATURAL GAS LIQUIDS OIL AND GAS FIELD SERVICES, EXCEPT DRILLING TOT. MINING	6	86,281	32,061	1,886.23
1500 1610	GENERAL BUILDING CONTRACTORS HIGHWAY CONTRACTORS	33	3,035,402	2,932,840	174,936.49
1620 1700 CONS	NON-BUILDING HEAVY CONTRACTORS, EXCEPT HIGHWAY SPECIAL TRADE CONTRACTORS TOT. CONTRACT CONSTRUCTION	76 115	2,413,960 6,726,190	2,052,883 6,255,986	126,889.88 376,368.43
2000 2400 2700 2800	FOOD AND KINDRED PRODUCTS, EXCEPT MEAT PRODUCTS LUMBER, WOOD AND PAPER PRODUCTS PRINTING AND PUBLISHING CHEMICALS AND ALLIED PRODUCTS	8 4	59,006 7,203	30,800 7,181	1,948.36 449.90
3500 3600 3700	MACHINERY, EXCEPT ELECTRICAL ELECTRICAL MACHINERY,EQUIPMENT AND SUPPLIES TRANSPORTATION EQUIPMENT	6	9,730	9,730	619.89
3900 MFG-	MISCELLANEOUS MANUFACTURING TOT. MANUFACTURING	16 39	81,170 192,821	68,889 124,515	4,069.60 7,573.47
4000 4100 4200 4500 4810 4830 4900 4920 TCU-	RAILROAD TRANSPORTATION LOCAL AND HIGHWAY PASSENGER TRANSPORTATION MOTOR FREIGHT TRANS., WAREHOUSING, TRANS. SERVICES AIR TRANSPORTATION TELEPHONE AND TELEGRAPH COMMUNICATIONS RADIO AND TELEVISION BROADCASTING ELECTRIC WATER AND SANITARY SERVICE UTILITIES GAS UTILITIES TOT. TRANSPORTATION, COMMUNICATIONS AND UTILITIES	11 5 83 5 13 5 126	452,880 157,354 554,525 184,931 4,060,576 385,192 6,019,868	452,880 33,616 552,157 184,931 3,878,174 359,227 5,507,315	26,475.51 2,011.40 34,093.88 11,789.33 227,838.68 22,605.09 327,506.86
5010 5020 5060 5070 5080 5090 WHSL	MOTOR VEHICLES AND AUTOMOTIVE EQUIPMENT DRUGS, CHEMICALS AND ALLIED PRODUCTS ELECTRICAL GOODS AND HOUSEHOLD APPLIANCES HARDWARE, PLUMBING AND HEATING EQUIP. AND SUPPLIES MACHINERY, EQUIPMENT AND SUPPLIES MISCELLANEOUS WHOLESALERS TOT. WHOLESALE TRADE	8 4 39 55	346,236 171,027 126,807 723,410	219,446 168,873 73,620 497,044	13,989.69 10,765.64 4,528.17 31,516.98



TAXATION AND REVENUE DEPARTMENT STATE OF NEW MEXICO COMBINED REVENUE SYSTEM ANALYSIS OF GROSS RECEIPTS TAX BY STANDARD INDUSTRIAL CLASSIFICATION

PAGE 25 RUN DATE: 05/12/97 RUN NUMBER: 910.00

* MONTHLY * * EDITED *

BUSINESS ACTIVITY REPORTED IN APRIL, 1997

LOCATION : 08-000 GRANT COUNTY

SIC CODE		NO. TAX RETURNS	TOTAL REPORTED GROSS RECEIPTS	TAXABLE GROSS RECEIPTS	REPORTED TAX DUE
5200 5251	BUILDING MATERIALS HARDWARE STORES	3	676,095	467,322	29,750.72
5300	GENERAL MERCHANDISE, EXCEPT DEPARTMENT STORES	25	133,347	127,729	7,950,46
5310	DEPARTMENT STORES	6	461,800	431,777	27,524.75
5400	RETAIL FOOD STORES	13	3,330,905	2,888,888	183,834,73
5510	MOTOR VEHICLE DEALERS		0,000,000	2,000,000	100,004,75
5540	GASOLINE SERVICE STATIONS	4	20,643	20,235	1,240.37
5599	MISCELLANEOUS VEHICLE AND AUTO ACCESSORY DEALERS	3	203,780	176,477	11,250,42
5600	APPAREL AND ACCESSORY STORES	9	213,459	212,516	13,547.85
5700	FURNITURE, HOME FURNISHINGS AND APPLIANCE STORES	6	82,441	81,611	5,201.59
5800	EATING AND DRINKING PLACES	26	372,386	338,090	21,524.67
5813	LIQUOR DISPENSERS - BY THE DRINK	10	160, 153	156,564	9,683.88
5910	DRUG AND PROPRIETARY STORES		100,100	150,504	3,003.00
5920	PACKAGE LIQUOR STORES	6	18,508	18,508	1,179.87
5990	MISCELLANEOUS RETAILERS	164	5,050,801	4,719,251	294,664.59
RETL	TOT. RETAIL TRADE	280	10,945,916	9,780,572	
		200	10,040,010	3,780,372	616,381.26
6000	BANKS	4	90,332	74,476	4,747.83
6100	CREDIT AGENCIES, EXCEPT BANKS AND S-AND-L ASSOC.	4	15,091	14,871	948.02
6200	SECUTY. AND COMDTY. BROKERS, DELRS., EXCGS., SERV.		,	14,071	548.02
6300	INSURANCE AGENTS, CARRIERS, BROKERS AND SERVICES	3	5,775	5,775	366,00
6510	REAL EST. OPER-LESR-AGT., ETC., AND TITLE ABSTRACT	11	104,232	65,601	4,078.00
6550	REAL ESTATE SUBDIVIDERS AND DEVELOPERS		,	00,001	4,078.00
6700	HOLDING AND OTHER INVESTMENT COMPANIES				
FIRE	TOT. FINANCE, INSURANCE AND REAL ESTATE	27	246,248	191,541	12,104.22
			210,240	101, 541	12,104.22
7000	HOTELS, MOTELS, TRAILER PARKS AND OTHER LODGING	14	27,538	15,280	545.83
7200	PERSONAL SERVICES	33	235,434	235,434	14,927,23
7300	MISCELLANEOUS BUSINESS SERVICES	49	2,576,993	1,721,549	101, 155.52
7500	AUTOMOBILE RENTAL, REPAIR AND OTHER SERVICES	24	263,563	199,546	12,469.66
7600	MISCELLANEOUS REPAIR SERVICES	17	103,248	79,592	5,000.56
7800	MOTION PICTURE THEATERS AND PRODUCTION				3,000.00
7900	AMUSEMENT AND RECREATION SERVICES	5	21,777	21,427	1,342.58
8010	PHYSICIANS, DENTISTS AND OTHERS	23	535,844	533,914	33,865.13
8060	HOSPITALS AND OTHER HEALTH SERVICES	11	499,544	451,435	28,586.72
8100	LEGAL SERVICES	6	35,873	35,873	2,286.93
8200	EDUCATIONAL SERVICES			66,676	2,200.33
8900	MISCELLANEOUS SERVICES	144	537,530	448,688	28,075.29
8910	ENGINEERING AND ARCHITECTURAL SERVICES	4	766,013	712,515	41,879.29
SERV	TOT. SERVICES	335	5,663,304	4,515,199	273,956,33
			0,000,004	4,010,100	2/3,330.33
9999	NONCLASSIFIABLE ESTABLISHMENTS - (SERVICES)	3	22,242	9,862	628,73
				,	

PAGE 26 RUN DATE: 05/12/97 RUN NUMBER: 910.00

* MONTHLY * * EDITED *

BUSINESS ACTIVITY REPORTED IN APRIL, 1997

LOCATION : 08-000 GRANT COUNTY

SIC CODE		NO. TAX RETURNS	TOTAL REPORTED GROSS RECEIPTS	TAXABLE GROSS RECEIPTS	REPORTED TAX DUE
TOT-	TOTAL FOR ALL INDUSTRIES IN THIS LOCATION	990	30,634,169	26,921,984	1,648,381.06
TEL-	INTERSTATE TELECOMMUNICATIONS	77	271,267	270,170	11,482.20

TAXATION AND REVENUE DEPARTMENT STATE OF NEW MEXICO COMBINED REVENUE SYSTEM ANALYSIS OF GROSS RECEIPTS TAX BY STANDARD INDUSTRIAL CLASSIFICATION

_

* MONTHLY * * EDITED *

BUSINESS ACTIVITY REPORTED IN APRIL, 1997

LOCATION	:	24-000	GUADALUPE	COUNTY
----------	---	--------	-----------	--------

SIC CODE		NO. TAX RETURNS	TOTAL REPORTED GROSS RECEIPTS	TAXABLE GROSS RECEIPTS	REPORTED TAX DUE
1389 MINE	OIL AND GAS FIELD SERVICES, EXCEPT DRILLING TOT. MINING				
1500 1610 1700	GENERAL BUILDING CONTRACTORS HIGHWAY CONTRACTORS				
CONS	SPECIAL TRADE CONTRACTORS TOT. CONTRACT CONSTRUCTION	16 29	122,665 485,984	85,062 373,898	4,687.00 20,916.57
2700 3600 3900	PRINTING AND PUBLISHING ELECTRICAL MACHINERY,EQUIPMENT AND SUPPLIES MISCELLANEOUS MANUFACTURING				
MFG-	TOT. MANUFACTURING	5	16,028	14,772	904.76
4200 4810	MOTOR FREIGHT TRANS., WAREHOUSING, TRANS. SERVICES TELEPHONE AND TELEGRAPH COMMUNICATIONS	33	136,327	124,618	7,383.18
4830	RADIO AND TELEVISION BROADCASTING	4	49,691	48,297	2,952.39
4900 4920	ELECTRIC WATER AND SANITARY SERVICE UTILITIES GAS UTILITIES	5	212,014	179,958	10,532.61
TCU-	TOT. TRANSPORTATION, COMMUNICATIONS AND UTILITIES	45	404,937	354,419	20,955.17
5040 5080	GROCERIES AND RELATED PRODUCTS MACHINERY, EQUIPMENT AND SUPPLIES	4	35,753	631	38.68
5090 5092	MISCELLANEOUS WHOLESALERS PETROLEUM AND PETROLEUM PRODUCTS	5	51,868	46,908	2,553.16
WHSL	TOT. WHOLESALE TRADE	14	136,644	96,562	5,594.48
5300	GENERAL MERCHANDISE, EXCEPT DEPARTMENT STORES	8	45,526	19,778	1,193.20
5400	RETAIL FOOD STORES	5	339,166	316,570	19,315.29
5540	GASOLINE SERVICE STATIONS	7	106,337	105,253	6,392,47
5599	MISCELLANEOUS VEHICLE AND AUTO ACCESSORY DEALERS	4	23,418	21,658	1,322.54
5600 5700	APPAREL AND ACCESSORY STORES FURNITURE, HOME FURNISHINGS AND APPLIANCE STORES	3	10,060	10,060	616.18
5800 5813 5910	EATING AND DRINKING PLACES LIQUOR DISPENSERS - BY THE DRINK DRUG AND PROPRIETARY STORES	11	226,625	226,625	13,872.82
5990 RETL	MISCELLANEOUS RETAILERS TOT. RETAIL TRADE	29 71	1,204,949 2,000,444	520,788 1,238,486	31,859.16 75,659.13
6000 6300					,
FIRE	INSURANCE AGENTS, CARRIERS, BROKERS AND SERVICES TOT. FINANCE, INSURANCE AND REAL ESTATE	3	5,681	5,551	334.76
7000	HOTELS, MOTELS, TRAILER PARKS AND OTHER LODGING	18	259,725	259,725	15,900.06

PAGE 27 RUN DATE: 05/12/97 RUN NUMBER: 910.00

PAGE 28 RUN DATE: 05/12/97 RUN NUMBER: 910.00

* MONTHLY * * EDITED *

BUSINESS ACTIVITY REPORTED IN APRIL, 1997

LOCATION : 24-000 GUADALUPE COUNTY

SIC CODE		NO. TAX RETURNS	TOTAL REPORTED GROSS RECEIPTS	TAXABLE GROSS RECEIPTS	REPORTED TAX DUE
7200 7300 7500 7600	PERSONAL SERVICES MISCELLANEOUS BUSINESS SERVICES AUTOMOBILE RENTAL, REPAIR AND OTHER SERVICES MISCELLANEOUS REPAIR SERVICES	4 11 7	5,988 44,036 55,056	5,9 88 26,074 47,302	366.29 1,580.30 2,894.82
7800 7900 8010	MOTION PICTURE THEATERS AND PRODUCTION AMUSEMENT AND RECREATION SERVICES PHYSICIANS, DENTISTS AND OTHERS HOSPITALS AND OTHER HEALTH SERVICES	8 4	35,288 11,389	35,288 11,389	2,161.39 697.55
8060 8900 SERV	MISCELLANEOUS SERVICES TOT. SERVICES	27 83	29,856 485,569	29,778 430,775	1,813.96 26,347.22
9999	NONCLASSIFIABLE ESTABLISHMENTS - (SERVICES)				
тот-	TOTAL FOR ALL INDUSTRIES IN THIS LOCATION	253	3,598,294	2,577,470	154,567.74
TEL-	INTERSTATE TELECOMMUNICATIONS	23	3,103	3,100	131.75

TAXATION AND REVENUE DEPARTMENT STATE OF NEW MEXICO COMBINED REVENUE SYSTEM ANALYSIS OF GROSS RECEIPTS TAX BY STANDARD INDUSTRIAL CLASSIFICATION

* MONTHLY * * EDITED *

BUSINESS ACTIVITY REPORTED IN APRIL, 1997

LOCATION : 31-000 HARDING COUNTY

SIC CODE		ND. TAX Returns	TOTAL REPORTED GROSS RECEIPTS	TAXABLE GROSS RECEIPTS	REPORTED TAX DUE
0100 AGRI	AGRICULTURAL PRODUCTION TOT. AGRICULTURE				
1389 MINE	OIL AND GAS FIELD SERVICES, EXCEPT DRILLING TOT. MINING				
1700 CONS	SPECIAL TRADE CONTRACTORS TOT. CONTRACT CONSTRUCTION	5 5	8,762 8,762	6,957 6,957	376.03 376.03
2900 3600 3900	PETROLEUM REFINING AND RELATED INDUSTRIES ELECTRICAL MACHINERY,EQUIPMENT AND SUPPLIES MISCELLANEOUS MANUFACTURING			-,	070.00
MFG-	TOT. MANUFACTURING	4	5,743	5,743	303.23
4100 4810	LOCAL AND HIGHWAY PASSENGER TRANSPORTATION TELEPHONE AND TELEGRAPH COMMUNICATIONS	20	29,618	27,435	1 520 04
4900 TCU-	ELECTRIC WATER AND SANITARY SERVICE UTILITIES TOT. TRANSPORTATION, COMMUNICATIONS AND UTILITIES	26	113,546	105,825	1,536.81
5090	MISCELLANEOUS WHOLESALERS	6	20,446		5,749.84
WHSL	TOT. WHOLESALE TRADE	6	20,446	3,859 3,859	231.41 231.41
5300 5400 5510 5800 5813 5990 RETL	GENERAL MERCHANDISE, EXCEPT DEPARTMENT STORES RETAIL FOOD STORES MOTOR VEHICLE DEALERS EATING AND DRINKING PLACES LIQUOR DISPENSERS - BY THE DRINK MISCELLANEOUS RETAILERS TOT. RETAIL TRADE	13 20	30,265 106,916	30,219 99,655	1,805.39 5,940.50
6000 F I RE	BANKS TOT. FINANCE, INSURANCE AND REAL ESTATE	-	,	33,033	5,940.50
7200	PERSONAL SERVICES	4	170	146	8.36
7300 MISCELLANEOUS BUSINESS SERVICES 7500 AUTOMOBILE RENTAL, REPAIR AND OTHER SERVICES 8900 MISCELLANEOUS SERVICES	4	6,293	6,269	378.23	
SERV	TOT. SERVICES	12	8,428	8,379	497.39
TOT-	TOTAL FOR ALL INDUSTRIES IN THIS LOCATION	78	279,707	242,350	13,760.44
TEL-	INTERSTATE TELECOMMUNICATIONS	15	2,816	2,793	118.73



* MONTHLY * * EDITED *

BUSINESS ACTIVITY REPORTED IN APRIL, 1997

LOCATION	:	23-000	HIDALGO	COUNTY	
----------	---	--------	---------	--------	--

SIC CODE		NO. TAX RETURNS	TOTAL REPORTED GROSS RECEIPTS	TAXABLE GROSS RECEIPTS	REPORTED TAX DUE
0700 AGR I	AGRICULTURAL SERVICES TOT. AGRICULTURE				
1094 1381 MINE	URANIUM OIL AND GAS WELL DRILLING TOT. MINING				
1500 1610 1700 CONS	GENERAL BUILDING CONTRACTORS HIGHWAY CONTRACTORS SPECIAL TRADE CONTRACTORS TOT. CONTRACT CONSTRUCTION	11 22	454,115 918,427	414,879 625,282	22,337.67 34,414.56
2700 2800 3600 3700 3900	PRINTING AND PUBLISHING CHEMICALS AND ALLIED PRODUCTS ELECTRICAL MACHINERY,EQUIPMENT AND SUPPLIES TRANSPORTATION EQUIPMENT MISCELLANEOUS MANUFACTURING	3	8,880	8,634	528.85
MFG-	TOT. MANUFACTURING	9	16,588	15,384	918.08
4100 4200	LOCAL AND HIGHWAY PASSENGER TRANSPORTATION MOTOR FREIGHT TRANS., WAREHOUSING, TRANS. SERVICES	3	13,549	13,549	711.32
4810	TELEPHONE AND TELEGRAPH COMMUNICATIONS	25 6	51,224 1,350,391	49,414 1,318,918	2,656.51 70,194.39
4900 4920	ELECTRIC WATER AND SANITARY SERVICE UTILITIES GAS UTILITIES	ю	1,350,391	1,318,318	70, 194.39
TCU-	TOT. TRANSPORTATION, COMMUNICATIONS AND UTILITIES	37	1,444,125	1,409,111	75,009.57
5040 5070	GROCERIES AND RELATED PRODUCTS HARDWARE, PLUMBING AND HEATING EQUIP. AND SUPPLIES				
5080	MACHINERY, EQUIPMENT AND SUPPLIES	5	2,735	1,641	93.90
5090 WHSL	MISCELLANEOUS WHOLESALERS TOT. WHOLESALE TRADE	15 23	1,322,843 1,389,699	14,638 80,379	783.15 4,242.30
WIIJE	TOT, WHOLESALE TRADE				
5200 5251	BUILDING MATERIALS HARDWARE STORES	6	164,563	137,555	7,840.74
5252 5300 5310	FARM EQUIPMENT DEALERS GENERAL MERCHANDISE, EXCEPT DEPARTMENT STORES DEPARTMENT STORES	8	198,921	167,625	8,882.81
5400	RETAIL FOOD STORES	7	450,033	383,382	23,399.81
5510 5540	MOTOR VEHICLE DEALERS GASOLINE SERVICE STATIONS	3	120,463	31,892	1,953.38
5599	MISCELLANEOUS VEHICLE AND AUTO ACCESSORY DEALERS	_			
5800	EATING AND DRINKING PLACES	20	442,550	438,969	26,486.34
5813 5910	LIQUOR DISPENSERS - BY THE DRINK DRUG AND PROPRIETARY STORES	3	9,408	9,408	559.61

TAXATION AND REVENUE DEPARTMENT STATE OF NEW MEXICO COMBINED REVENUE SYSTEM ANALYSIS OF GROSS RECEIPTS TAX BY STANDARD INDUSTRIAL CLASSIFICATION

* MONTHLY * * EDITED *

BUSINESS ACTIVITY REPORTED IN APRIL, 1997

_

RUN DATE: 05/12/97

RUN NUMBER: 910.00

PAGE 31

LOCATION : 23-000 HIDALGO COUNTY

SIC CODE		NO. TAX RETURNS	TOTAL REPORTED GROSS RECEIPTS	TAXABLE GROSS RECEIPTS	REPORTED TAX DUE
5920 5990 RETL	PACKAGE LIQUOR STORES MISCELLANEOUS RETAILERS TOT, RETAIL TRADE	4 44 103	101,172 243,439 1,989,900	92,909 115,601 1,565,599	5,589.41 6,724.04 92,854.47
6000 6100 6200 6300	BANKS CREDIT AGENCIES, EXCEPT BANKS AND S-AND-L ASSOC. SECUTY. AND COMDTY. BROKERS, DELRS., EXCGS., SERV. INSURANCE AGENTS, CARRIERS, BROKERS AND SERVICES				
6510 6700	REAL EST. OPER-LESR-AGT., ETC., AND TITLE ABSTRACT HOLDING AND OTHER INVESTMENT COMPANIES	3	17,670	13,660	836.67
FIRE	TOT. FINANCE, INSURANCE AND REAL ESTATE	9	53,843	49,833	3,050.16
7000 7200 7500 7500 8010 8060 8900 SERV 9393 GOVT	HOTELS, MOTELS, TRAILER PARKS AND OTHER LODGING PERSONAL SERVICES MISCELLANEOUS BUSINESS SERVICES AUTOMOBILE RENTAL, REPAIR AND OTHER SERVICES MISCELLANEOUS REPAIR SERVICES PHYSICIANS, DENTISTS AND OTHERS HOSPITALS AND OTHER HEALTH SERVICES MISCELLANEOUS SERVICES TOT. SERVICES LOCAL GOVERNMENT - MUNICIPALITIES TOT. GOVERNMENT	8 5 11 6 3 4 24 64	184,954 3,109 25,017 86,139 32,676 4,293 156,789 81,514 574,492	167,884 3,109 25,017 54,840 32,676 4,293 156,663 81,511 525,993	10,282.91 174.27 1,532.07 3,149.01 1,715.50 257.34 9,595.58 4,494.31 31,200.99
TOT-	TOTAL FOR ALL INDUSTRIES IN THIS LOCATION	272	7,169,982	4,380,931	248,096.11
TEL-	INTERSTATE TELECOMMUNICATIONS	17	10,289	9,455	401.84

STATE OF NEW MEXICO COMBINED REVENUE SYSTEM

ANALYSIS OF GROSS RECEIPTS TAX BY STANDARD INDUSTRIAL CLASSIFICATION

* EDITED *

BUSINESS ACTIVITY REPORTED IN APRIL, 1997

LOCATION : 06-000 LEA COUNTY

SIC CODE		NO. TAX RETURNS	TOTAL REPORTED GROSS RECEIPTS	TAXABLE GROSS RECEIPTS	REPORTED TAX DUE
0100 0700 AGRI	AGRICULTURAL PRODUCTION AGRICULTURAL SERVICES TOT. AGRICULTURE	3 4 7	112,202 43,785 155,987	13,565 43,785 57,350	712.18 2,659.40 3,371.58
1310 1381 1389 MINE	CRUDE PETROL., NATURAL GAS, NATURAL GAS LIQUIDS OIL AND GAS WELL DRILLING OIL AND GAS FIELD SERVICES, EXCEPT DRILLING TOT. MINING	5 19 133 157	44,312 5,534,192 17,915,265 23,493,769	25,736 5,534,192 17,125,861 22,685,789	1,351.14 296,599.44 983,480.42 1,281,431.00
1500 1610 1620 1700 CONS	GENERAL BUILDING CONTRACTORS HIGHWAY CONTRACTORS NON-BUILDING HEAVY CONTRACTORS, EXCEPT HIGHWAY SPECIAL TRADE CONTRACTORS TOT. CONTRACT CONSTRUCTION	29 5 6 118 158	1,247,664 434,116 707,815 5,405,423 7,795,018	1,220,523 318,488 536,682 4,828,573 6,904,265	65,715.62 17,587.93 28,836.05 263,491.76 375,631.36
2000 2010 2400	FOOD AND KINDRED PRODUCTS, EXCEPT MEAT PRODUCTS MEAT PACKING AND OTHER MEAT PRODUCTS LUMBER, WOOD AND PAPER PRODUCTS	9	648,694	4,309	261.86
2700 2800 2900 3200	PRINTING AND PUBLISHING CHEMICALS AND ALLIED PRODUCTS PETROLEUM REFINING AND RELATED INDUSTRIES STONE, CLAY, GLASS, AND CONCRETE PRODUCTS	9 3 4	786,602 90,627 746,815	589,976 87,884 666,820	35,403.50 4,618.25 40,009.21
3400 3500	PRIMARY METAL INDUST., FABRICATED METAL PRODUCTS MACHINERY, EXCEPT ELECTRICAL	4	310,026	167,891	9,986.92
3600 3670 3700	ELECTRICAL MACHINERY, EQUIPMENT AND SUPPLIES ELECTRONIC COMPONENTS AND ACCESSORIES TRANSPORTATION EQUIPMENT	6	5,630	5,630	334.55
3900 MFG-	MISCELLANEOUS MANUFACTURING TOT. MANUFACTURING	21 63	823,722 3,601,521	325,838 2,011,373	17,965.64 118,314.68
4100 4200 4500 4600	LOCAL AND HIGHWAY PASSENGER TRANSPORTATION MOTOR FREIGHT TRANS., WAREHOUSING, TRANS. SERVICES AIR TRANSPORTATION PIPELINE TRANSPORTATION	12	2,116,302	1,935,116	101,893.43
4810 4830 4900 4920 TCU-	TELEPHONE AND TELEGRAPH COMMUNICATIONS RADIO AND TELEVISION BROADCASTING ELECTRIC WATER AND SANITARY SERVICE UTILITIES GAS UTILITIES TOT. TRANSPORTATION, COMMUNICATIONS AND UTILITIES	114 8 13 12 164	641,686 182,271 8,624,577 3,078,242 14,994,004	630,310 152,744 6,673,473 2,470,676 12,184,915	37,650.25 9,172.92 364,144.53 146,526.95 678,003.63
5020 5040 5060 5070	DRUGS, CHEMICALS AND ALLIED PRODUCTS GROCERIES AND RELATED PRODUCTS ELECTRICAL GOODS AND HOUSEHOLD APPLIANCES HARDWARE, PLUMBING AND HEATING FOULD AND SUPPLIES	11 9	749,278 810,124	514,458 65,374	29,551.90 4,083.07

5070 HARDWARE, PLUMBING AND HEATING EQUIP. AND SUPPLIES

* MONTHLY *

TAXATION AND REVENUE DEPARTMENT STATE OF NEW MEXICO COMBINED REVENUE SYSTEM ANALYSIS OF GROSS RECEIPTS TAX BY STANDARD INDUSTRIAL CLASSIFICATION

_

PAGE 33 RUN DATE: 05/12/97 RUN NUMBER: 910.00

* MONTHLY * * EDITED *

BUSINESS ACTIVITY REPORTED IN APRIL, 1997

LOCATION : 06-000 LEA COUNTY

SIC CODE		NO. TAX RETURNS	TOTAL REPORTED GROSS RECEIPTS	TAXABLE GROSS RECEIPTS	REPORTED TAX DUE
5080	MACHINERY, EQUIPMENT AND SUPPLIES	20	1 000 000		
5090		30	1,929,880	1,511,903	88,720.07
	MISCELLANEOUS WHOLESALERS	83	1,747,702	1,128,021	65,752.57
5092	PETROLEUM AND PETROLEUM PRODUCTS	12	1,903,922	1,523,057	88,633.64
WHSL	TOT. WHOLESALE TRADE	152	7,754,225	4,911,562	286,866.39
5200 5251	BUILDING MATERIALS HARDWARE STORES	9	1,098,177	815,500	49,068.77
5300	GENERAL MERCHANDISE, EXCEPT DEPARTMENT STORES	24	447,193	415,219	25,256.37
5310	DEPARTMENT STORES	12	1,910,614	1,877,950	112,753,42
5400	RETAIL FOOD STORES	32	4,564,835	4,081,441	
5510	MOTOR VEHICLE DEALERS	5	4,564,835 539,839 169,870	4,081,441	245,455.36
5540	GASOLINE SERVICE STATIONS	11	160,839	464,085 161,679	27,845.07
5592	MOBILE HOME DEALERS		169,870	161,679	9,789.72
5599	MISCELLANEOUS VEHICLE AND AUTO ACCESSORY DEALERS	13	1,537,889	1,228,101	74,089.84
5600	APPAREL AND ACCESSORY STORES	28	371,871 262,292 1,775,672	352,962	21,167.83
5700	FURNITURE, HOME FURNISHINGS AND APPLIANCE STORES	11	262,292	229,536	13,772.17
5800	EATING AND DRINKING PLACES	61	1 775 670	1 711 077	13,772.17
5813	LIQUOR DISPENSERS - BY THE DRINK	20	1,775,672	1,711,977	
5910	DRUG AND PROPRIETARY STORES		335,108	321,548	18,449.67
5920	PACKAGE LIQUOR STORES	3	664,597	585,013	35,199.81
		6	857,508	738,725 6,731,850	44,318.51
5990	MISCELLANEOUS RETAILERS	310	8,777,573	6,731,850	400,296.32
RETL	TOT. RETAIL TRADE	548	262,292 1,775,672 335,108 664,597 857,508 8,777,573 23,783,423	20,145,097	1,203,684.17
6000	BANKS	8	268,308	215,647	12,991.30
6100 6120	CREDIT AGENCIES, EXCEPT BANKS AND S-AND-L ASSOC. SAVINGS AND LOAN ASSOCIATIONS				
6200	SECUTY. AND COMDTY. BROKERS, DELRS., EXCGS., SERV.	3	12,174	12,174	734.63
6300	INSURANCE AGENTS, CARRIERS, BROKERS AND SERVICES	4	19,857 162,262 3,445 527,636	17,293 98,400 3,445 386,454	1.038.31
6510	REAL EST. OPER-LESR-AGT., ETC., AND TITLE ABSTRACT	17	162,262	98 400	5,855.44
6700	HOLDING AND OTHER INVESTMENT COMPANIES	5	3 445	3 445	206.69
FIRE	TOT. FINANCE, INSURANCE AND REAL ESTATE	41	527,636	386 454	23, 196. 16
			027,000		
7000	HOTELS, MOTELS, TRAILER PARKS AND OTHER LODGING	29	375,009	373,781	22,647.62
7200	PERSONAL SERVICES	95	264,865	262,030	15,710.38
7300	MISCELLANEOUS BUSINESS SERVICES	58		3,309,999	195, 164.13
7391	COMMERCIAL RESEARCH AND DEVELOPMENT LABORATORIES		0,0,0,00	0,000,000	100,104.10
7500	AUTOMOBILE RENTAL, REPAIR AND OTHER SERVICES	48	1,415,728	1,325,128	80 1E7 10
7600	MISCELLANEOUS REPAIR SERVICES	110	1,449,923		
7800	MISCELLANEOUS BUSINESS SERVICES COMMERCIAL RESEARCH AND DEVELOPMENT LABORATORIES AUTOMOBILE RENTAL, REPAIR AND OTHER SERVICES MISCELLANEOUS REPAIR SERVICES MOTION PICTURE THEATERS AND PRODUCTION AMUSEMENT AND RECREATION SERVICES PHYSICIANS, DENTISTS AND OTHERS HOSPITALS AND OTHER HEALTH SERVICES LEGAL SERVICES EDUCATIONAL SERVICES	113	1,449,923	984,926	57,828.04
7900	AMUSEMENT AND RECREATION SERVICES	6	51,120	49,813	2,988.79
8010	PHYSICIANS, DENTISTS AND OTHERS	35	1,042,612	1 017 888	
8060	HOSPITALS AND OTHER HEALTH SERVICES	10	5,908,676	49,813 1,017,888 1,534,715	60,868.67
8100	LEGAL SERVICES	14	3, 300, 076	1,004,710	92,095.64
8200	EDUCATIONAL SERVICES	14	319,218	317,703	19,219.70
5200	LUGGATIONAL JERVICED	9	18,737	17,237	1,041.66

PAGE 34 RUN DATE: 05/12/97 RUN NUMBER: 910.00

* MONTHLY * * EDITED *

BUSINESS ACTIVITY REPORTED IN APRIL, 1997

LOCATION : 06-000 LEA COUNTY

SIC CODE		NO. TAX RETURNS	TOTAL REPORTED GROSS RECEIPTS	TAXABLE GROSS RECEIPTS	REPORTED TAX DUE
8600 8900 8910 SERV	NONPROFIT MEMBERSHIP ORGANIZATIONS MISCELLANEOUS SERVICES ENGINEERING AND ARCHITECTURAL SERVICES TOT. SERVICES	324 4 756	5,866,056 373,218 21,151,763	5,081,428 241,537 14,624,349	298,807.02 13,628.15 866,647.11
9282 9395 GOVT	STATE GOVERNMENT - EDUCATIONAL INSTITUTIONS LOCAL GOVERNMENT - SCHOOL DISTRICTS TOT. GOVERNMENT				
9999	NONCLASSIFIABLE ESTABLISHMENTS - (SERVICES)				
тот-	TOTAL FOR ALL INDUSTRIES IN THIS LOCATION	2,050	103,277,349	83,931,156	4,838,346.17
TEL-	INTERSTATE TELECOMMUNICATIONS	85	259,379	256,179	10,887.64



TAXATION AND REVENUE DEPARTMENT STATE OF NEW MEXICO COMBINED REVENUE SYSTEM ANALYSIS OF GROSS RECEIPTS TAX BY STANDARD INDUSTRIAL CLASSIFICATION

* MONTHLY * * EDITED *

BUSINESS ACTIVITY REPORTED IN APRIL, 1997

LOCATION : 26-000 LINCOLN COUNTY

SIC CODE		NO. TAX RETURNS	TOTAL REPORTED GROSS RECEIPTS	TAXABLE GROSS RECEIPTS	REPORTED TAX DUE
0700 AGR I	AGRICULTURAL SERVICES TOT. AGRICULTURE				
1500 1620 1700 CONS	GENERAL BUILDING CONTRACTORS NON-BUILDING HEAVY CONTRACTORS, EXCEPT HIGHWAY SPECIAL TRADE CONTRACTORS TOT. CONTRACT CONSTRUCTION	112 4 86 202	2,155,743 124,167 658,796 2,938,705	1,970,057 111,359 429,709 2,511,125	114,034.21 5,707.13 26,067.33 145,808.67
2000 2300 2400 2700	FOOD AND KINDRED PRODUCTS, EXCEPT MEAT PRODUCTS APPAREL AND TEXTILE MILL PRODUCTS LUMBER, WOOD AND PAPER PRODUCTS PRINTING AND PUBLISHING	6			-
3200 3600 3700	STONE, CLAY, GLASS, AND CONCRETE PRODUCTS ELECTRICAL MACHINERY,EQUIPMENT AND SUPPLIES TRANSPORTATION EQUIPMENT	6 4 5	111,919 49,925- 3,430	81,825 6,486 3,430	5,483.07 377.71 223.54
3900 MFG-	MISCELLANEOUS MANUFACTURING TOT. MANUFACTURING	13 34	734,353 826,003	11,098 127,440	752.04 8,543.07
4100 4200 4810 4830	LOCAL AND HIGHWAY PASSENGER TRANSPORTATION MOTOR FREIGHT TRANS., WAREHOUSING, TRANS. SERVICES TELEPHONE AND TELEGRAPH COMMUNICATIONS RADIO AND TELEVISION BROADCASTING	10 86	56,173 111,295	31,164 90,605	1,890.29 5,388.61
4900 4920 TCU-	ELECTRIC WATER AND SANITARY SERVICE UTILITIES GAS UTILITIES TOT. TRANSPORTATION, COMMUNICATIONS AND UTILITIES	10 6 119	1,162,418 1,106,220 2,495,275	1,032,107 1,007,440 2,214,457	62,493.42 66,684.02 139,363.63
5010 5020 5040	MOTOR VEHICLES AND AUTOMOTIVE EQUIPMENT DRUGS, CHEMICALS AND ALLIED PRODUCTS GROCERIES AND RELATED PRODUCTS				
5070 5080 5090 5092 WHSL	HARDWARE, PLUMBING AND HEATING EQUIP. AND SUPPLIES MACHINERY, EQUIPMENT AND SUPPLIES MISCELLANEOUS WHOLESALERS PETROLEUM AND PETROLEUM PRODUCTS TOT. WHOLESALE TRADE	8 5 6 35 7 65	117,055 108,714 1,732 374,397 193,839 824,062	23,019 35,888 1,732 67,191 157,756 303,345	1,536.63 2,453.03 115.69 4,033.27 9,458.59 18,640.32
5200 5251 5300 5310 5400 5510	BUILDING MATERIALS HARDWARE STORES GENERAL MERCHANDISE, EXCEPT DEPARTMENT STORES DEPARTMENT STORES RETAIL FOOD STORES MOTOR VEHICLE DEALERS	5 5 22 5 24	843,317 210,184 307,507 226,409 1,973,226	395,685 159,627 244,954 204,042 1,835,378	26,405.34 11,074.12 15,355.70 14,150.73 126,178.10
5540 5592	GASOLINE SERVICE STATIONS MOBILE HOME DEALERS	5	130,591	23,405	1,450.90

RUN DATE: 05/12/97 RUN NUMBER: 910.00

PAGE 35

TAXATION AND REVENUE DEPARTMENT STATE OF NEW MEXICO COMBINED REVENUE SYSTEM * MONTHLY * ANALYSIS OF GROSS RECEIPTS TAX BY STANDARD INDUSTRIAL CLASSIFICATION

PAGE 36 RUN DATE: 05/12/97 RUN NUMBER: 910.00

* EDITED *

BUSINESS ACTIVITY REPORTED IN APRIL, 1997

LOCATION : 26-000 LINCOLN COUNTY

SIC CODE		NO. TAX RETURNS	TOTAL REPORTED GROSS RECEIPTS	TAXABLE GROSS RECEIPTS	REPORTED TAX DUE
5599 5600 5700 5800 5813 5910 5920 5990 RETL	MISCELLANEOUS VEHICLE AND AUTO ACCESSORY DEALERS APPAREL AND ACCESSORY STORES FURNITURE, HOME FURNISHINGS AND APPLIANCE STORES EATING AND DRINKING PLACES LIQUOR DISPENSERS - BY THE DRINK DRUG AND PROPRIETARY STORES PACKAGE LIQUOR STORES MISCELLANEOUS RETAILERS TOT. RETAIL TRADE	33 12 58 3 4 211 400	428,426 192,743 1,123,299 1,833,521 165,314 686,735 4,129,315 12,465,892	424,215 110,774 1,091,034 1,214,849 165,314 661,852 3,335,952 10,073,358	28,853.72 7,409.97 71,638.85 62,920.63 11,387.89 45,915.96 225,282.27 661,376.30
6000 6120 6200 6300 6510 6550 6700 FIRE	BANKS SAVINGS AND LOAN ASSOCIATIONS SECUTY. AND COMDTY. BROKERS, DELRS., EXCGS., SERV. INSURANCE AGENTS, CARRIERS, BROKERS AND SERVICES REAL EST. OPER-LESR-AGT., ETC., AND TITLE ABSTRACT REAL ESTATE SUBDIVIDERS AND DEVELOPERS HOLDING AND OTHER INVESTMENT COMPANIES TOT. FINANCE, INSURANCE AND REAL ESTATE	5 10 28 6 3 55	464,948 162,186 490,109 31,458 32,406 1,198,916	161,487 162,186 433,425 26,657 32,406 828,887	10,856.33 10,588.84 27,753.10 1,573.81 2,248.15 53,903.12
7000 7200 7500 7500 7900 8010 8060 8100 8200 8600 8900 8910 SERV	HOTELS, MOTELS, TRAILER PARKS AND OTHER LODGING PERSONAL SERVICES MISCELLANEOUS BUSINESS SERVICES AUTOMOBILE RENTAL, REPAIR AND OTHER SERVICES MISCELLANEOUS REPAIR SERVICES AMUSEMENT AND RECREATION SERVICES PHYSICIANS, DENTISTS AND OTHERS HOSPITALS AND OTHER HEALTH SERVICES LEGAL SERVICES EDUCATIONAL SERVICES NONPROFIT MEMBERSHIP ORGANIZATIONS MISCELLANEOUS SERVICES ENGINEERING AND ARCHITECTURAL SERVICES TOT. SERVICES	59 39 51 18 26 5 30 14 11 5 177 440	698,603 102,857 303,443 206,282 168,337 149,607 392,204 303,647 67,256 8,205 997,489 3,492,046	653,592 86,646 282,521 164,700 129,200 149,607 392,204 276,962 67,110 8,205 885,790 3,136,039	42,358.47 5,481.97 19,096.29 11,183.64 7,865.01 9,314.80 26,979.59 18,926.00 4,655.78 553.77 53,193.63 202,349.29
9393 GOVT	LOCAL GOVERNMENT - MUNICIPALITIES TOT. GOVERNMENT	4 4	16,944 16,944	16,944 16,944	995.47 995.47
9999	NONCLASSIFIABLE ESTABLISHMENTS - (SERVICES)				
TOT-	TOTAL FOR ALL INDUSTRIES IN THIS LOCATION	1,325	24,317,791	19,255,155	1,233,869.64
TEL-	INTERSTATE TELECOMMUNICATIONS	59	67,516	63,983	2,719.30

REPORT	NO.	080
--------	-----	-----

RT ND. 080	TAXATION AND REVENUE DEPARTMENT STATE OF NEW MEXICO	RU
* MONTHLY * * EDITED *	COMBINED REVENUE SYSTEM ANALYSIS OF GROSS RECEIPTS TAX BY STANDARD INDUSTRIAL CLASSIFICATION	RU

BUSINESS ACTIVITY REPORTED IN APRIL, 1997

LOCATION : 32-000 LOS ALAMOS COUNTY

SIC CODE		NO. TAX RETURNS	TOTAL REPORTED GROSS RECEIPTS	TAXABLE GROSS RECEIPTS	REPORTED TAX DUE
1500 1620 1700 CONS	GENERAL BUILDING CONTRACTORS NON-BUILDING HEAVY CONTRACTORS, EXCEPT HIGHWAY SPECIAL TRADE CONTRACTORS TOT. CONTRACT CONSTRUCTION	47 80	2,778,755 4,655,397	952,604 2,679,000	56,561.01 159,065.76
2400 2700 2800 3200 3500 3600 3670 3900 MFG-	LUMBER, WOOD AND PAPER PRODUCTS PRINTING AND PUBLISHING CHEMICALS AND ALLIED PRODUCTS STONE, CLAY, GLASS, AND CONCRETE PRODUCTS MACHINERY, EXCEPT ELECTRICAL ELECTRICAL MACHINERY, EQUIPMENT AND SUPPLIES ELECTRONIC COMPONENTS AND ACCESSORIES MISCELLANEOUS MANUFACTURING TOT. MANUFACTURING				
4200 4500	MOTOR FREIGHT TRANS., WAREHOUSING, TRANS. SERVICES AIR TRANSPORTATION				
4810	TELEPHONE AND TELEGRAPH COMMUNICATIONS	29	539,021	538,726	04.070.40
4830 4900 4920	RADIO AND TELEVISION BROADCASTING ELECTRIC WATER AND SANITARY SERVICE UTILITIES GAS UTILITIES	5	183,491	183,491	31,979.19 10,894.78
TCU-	TOT. TRANSPORTATION, COMMUNICATIONS AND UTILITIES	39	894,901	724,620	43,016.69
5010	MOTOR VEHICLES AND AUTOMOTIVE EQUIPMENT				
5020 5040	DRUGS, CHEMICALS AND ALLIED PRODUCTS GROCERIES AND RELATED PRODUCTS	4	1,635	1,425	84.64
5060 5070 5080	ELECTRICAL GOODS AND HOUSEHOLD APPLIANCES HARDWARE, PLUMBING AND HEATING EQUIP. AND SUPPLIES	3	285,337	8,062	478.69
5090	MACHINERY, EQUIPMENT AND SUPPLIES MISCELLANEOUS WHOLESALERS	3 27	6,114 603,945	6,098	362.06
5092 WHSL	PETROLEUM AND PETROLEUM PRODUCTS TOT. WHOLESALE TRADE		·	335,103	19,910.21
		42	1,039,819	467,095	27,747.21
5200 5300	BUILDING MATERIALS GENERAL MERCHANDISE, EXCEPT DEPARTMENT STORES				
5310	DEPARTMENT STORES	6	267,852	264,532	15,706.57
5400 5510	RETAIL FOOD STORES MOTOR VEHICLE DEALERS	7	3,113,438	3,024,220	179,563.04
5540	GASOLINE SERVICE STATIONS				
5599 5600 5700	MISCELLANEOUS VEHICLE AND AUTO ACCESSORY DEALERS APPAREL AND ACCESSORY STORES FURNITURE, HOME FURNISHINGS AND APPLIANCE STORES	4	74,242	52,088	3,092.71

PAGE 37 RUN DATE: 05/12/97 RUN NUMBER: 910.00

PAGE 38 RUN DATE: 05/12/97 RUN NUMBER: 910.00

* MONTHLY * * EDITED *

BUSINESS ACTIVITY REPORTED IN APRIL, 1997

LOCATION : 32-000 LOS ALAMOS COUNTY

SIC CODE		NO. TAX RETURNS	TOTAL REPORTED GROSS RECEIPTS	TAXABLE GROSS RECEIPTS	REPORTED TAX DUE
5800 5813 5910	EATING AND DRINKING PLACES LIQUOR DISPENSERS - BY THE DRINK DRUG AND PROPRIETARY STORES	18 3	260,040 72,640	259,234 72,640	15,392.01 4,313.03
5990	MISCELLANEOUS RETAILERS	83	903,331	624,560	37,083.34
RETL	TOT. RETAIL TRADE	129	4,961,316	4,470,508	265,436.50
6000 6100 6200	BANKS CREDIT AGENCIES, EXCEPT BANKS AND S-AND-L ASSOC. SECUTY. AND COMDTY. BROKERS, DELRS., EXCGS., SERV.	4	382,030	86,660	5,145.42
6300	INSURANCE AGENTS, CARRIERS, BROKERS AND SERVICES	5	5,090	5,090	302.22
6510	REAL EST. OPER-LESR-AGT., ETC., AND TITLE ABSTRACT	13	268,495	252,447	14,989.06
6550 6700	REAL ESTATE SUBDIVIDERS AND DEVELOPERS HOLDING AND OTHER INVESTMENT COMPANIES	3	12,604	1,496	88.85
FIRE	TOT. FINANCE, INSURANCE AND REAL ESTATE	29	679,565	356,414	21,162.11
7000	HOTELS, MOTELS, TRAILER PARKS AND OTHER LODGING	8	237,951	237,214	14,084.57
7200	PERSONAL SERVICES	44	139,029	138,251	8,208.68
7300	MISCELLANEOUS BUSINESS SERVICES	74	4,726,932	4,489,907	266,588.23
7391	COMMERCIAL RESEARCH AND DEVELOPMENT LABORATORIES	3	147,005	15,655	929.55
7500	AUTOMOBILE RENTAL, REPAIR AND OTHER SERVICES	9	300,034	282,900	16,797.17
7600	MISCELLANEOUS REPAIR SERVICES	9	272,703	264,341	15,695.25
8010	PHYSICIANS, DENTISTS AND OTHERS	34	899,542	899,317	53,396.94
8060	HOSPITALS AND OTHER HEALTH SERVICES	4	129,096	117,546	6,979.32
8100	LEGAL SERVICES	8 5	67,611	65,890	3,912.21
8200	EDUCATIONAL SERVICES	5	18,242	18,078	1,073.38
8600	NONPROFIT MEMBERSHIP ORGANIZATIONS	3	18,905	582	34.58
8900	MISCELLANEOUS SERVICES	117	16,061,283	12,362,636	734,031.57
8910	ENGINEERING AND ARCHITECTURAL SERVICES	13	3,579,675	3,168,796	188,147.29
SERV	TOT. SERVICES	331	26,598,009	22,061,114	1,309,878.74
9300 GOVT	LOCAL GOVERNMENT - COUNTIES TOT. GOVERNMENT				
9999	NONCLASSIFIABLE ESTABLISHMENTS - (SERVICES)				
TOT-	TOTAL FOR ALL INDUSTRIES IN THIS LOCATION	681	41,674,234	32,462,849	1,927,487.75
TEL-	INTERSTATE TELECOMMUNICATIONS	28	537,131	536,943	22,820.09

TAXATION AND REVENUE DEPARTMENT STATE OF NEW MEXICO COMBINED REVENUE SYSTEM ANALYSIS OF GROSS RECEIPTS TAX BY STANDARD INDUSTRIAL CLASSIFICATION

* MONTHLY * * EDITED *

BUSINESS ACTIVITY REPORTED IN APRIL, 1997

LOCATION	:	19-000	LUNA	COUNTY	
STC					

SIC CODE		NO. TAX RETURNS	TOTAL REPORTED GROSS RECEIPTS	TAXABLE GROSS RECEIPTS	REPORTED TAX DUE
0100 0700 AGRI	AGRICULTURAL PRODUCTION AGRICULTURAL SERVICES TOT. AGRICULTURE				
1500 1610 1700	GENERAL BUILDING CONTRACTORS HIGHWAY CONTRACTORS SPECIAL TRADE CONTRACTORS	38	534,091	413,340	26,143,33
CONS 2000	TOT. CONTRACT CONSTRUCTION	63	745,957	583,023	36,724.31
2400 2700 2800	LUMBER, WOOD AND PAPER PRODUCTS PRINTING AND PUBLISHING CHEMICALS AND ALLIED PRODUCTS	3 5	45,992 119,274	35,998 97,962	2,098.87 6,306.32
3600 3700 3900	ELECTRICAL MACHINERY,EQUIPMENT AND SUPPLIES TRANSPORTATION EQUIPMENT MISCELLANEOUS MANUFACTURING	3	42,106	20,899	1,315.06
MFG-	TOT. MANUFACTURING	11 27	670,848 1,254,651	3,016 255,000	193.52 15,823.51
4000 4200 4500	RAILROAD TRANSPORTATION MOTOR FREIGHT TRANS., WAREHOUSING, TRANS. SERVICES AIR TRANSPORTATION	6	119,330	4,023	257.33
4810 4830 4900	TELEPHONE AND TELEGRAPH COMMUNICATIONS RADIO AND TELEVISION BROADCASTING ELECTRIC WATER AND SANITARY SERVICE UTILITIES	47 6 8	570,700 150,310 1,138,990	568,230 142,920 1,046,889	35,948.16 9,200.50
4920 TCU-	GAS UTILITIES TOT. TRANSPORTATION, COMMUNICATIONS AND UTILITIES	71	2,066,962	1,849,357	63,416.77 114,120.36
5010 5020 5040	MOTOR VEHICLES AND AUTOMOTIVE EQUIPMENT DRUGS, CHEMICALS AND ALLIED PRODUCTS				
5040 5080 5090 5092 WHSL	GROCERIES AND RELATED PRODUCTS MACHINERY, EQUIPMENT AND SUPPLIES MISCELLANEOUS WHOLESALERS PETROLEUM AND PETROLEUM PRODUCTS TOT. WHOLESALE TRADE	7 5 25 3 43	1,355,106 276,692 379,764 139,334 2,190,811	79,100 195,383 56,322 132,053 479,088	5,007.91 11,474.67 3,611.81 7,810.31 28,949.26
5200 5300 5310 5400	BUILDING MATERIALS GENERAL MERCHANDISE, EXCEPT DEPARTMENT STORES DEPARTMENT STORES	10 4	1,459,829 1,288,517	1,318,561 1,276,299	84,784.99 82,161.74
5510 5540 5592	RETAIL FOOD STORES MOTOR VEHICLE DEALERS GASOLINE SERVICE STATIDNS MOBILE HOME DEALERS	13 4 7	1,063,801 50,943 203,818	880,039 44,138 200,839	56,672.37 2,649.56 12,929.02
5599	MISCELLANEOUS VEHICLE AND AUTO ACCESSORY DEALERS	З	217,436	178,870	11,514.75



PAGE 40 RUN DATE: 05/12/97 RUN NUMBER: 910.00

* MONTHLY * * EDITED *

BUSINESS ACTIVITY REPORTED IN APRIL, 1997

LOCATION : 19-000 LUNA COUNTY

SIC CODE		ND. TAX RETURNS	TOTAL REPORTED GROSS RECEIPTS	TAXABLE GROSS RECEIPTS	REPORTED TAX DUE
5600 5700 5800 5813 5910 5920	APPAREL AND ACCESSORY STORES FURNITURE, HOME FURNISHINGS AND APPLIANCE STORES EATING AND DRINKING PLACES LIQUOR DISPENSERS - BY THE DRINK DRUG AND PROPRIETARY STORES PACKAGE LIQUOR STORES	9 20 10	196,188 699,134 240,662	187,006 692,056 240,030	12,027.79 44,551.14 15,419.40
5990 RETL	MISCELLANEOUS RETAILERS TOT. RETAIL TRADE	105 191	855,520 6,988,444	836,390 6,375,052	52,745.58 408,984.31
6000 6100 6200 6300	BANKS CREDIT AGENCIES, EXCEPT BANKS AND S-AND-L ASSOC. SECUTY. AND COMDTY. BROKERS, DELRS., EXCGS., SERV. INSURANCE AGENTS, CARRIERS, BROKERS AND SERVICES	3 5	87,058 10,401	80,646 10,401	5,192.63 669.58
6510 6700	REAL EST. OPER-LESR-AGT., ETC., AND TITLE ABSTRACT HOLDING AND OTHER INVESTMENT COMPANIES	6	61,298	59,987	3,670.52
FIRE	TOT. FINANCE, INSURANCE AND REAL ESTATE	17	168,031	160,307	10,129.69
7000 7200 7500 7600 7800 7900 8010 8060 8100 8200 8900 8900 8910 SERV	HOTELS, MOTELS, TRAILER PARKS AND OTHER LODGING PERSONAL SERVICES MISCELLANEOUS BUSINESS SERVICES AUTOMOBILE RENTAL, REPAIR AND OTHER SERVICES MISCELLANEOUS REPAIR SERVICES MOTION PICTURE THEATERS AND PRODUCTION AMUSEMENT AND RECREATION SERVICES PHYSICIANS, DENTISTS AND OTHERS HOSPITALS AND OTHER HEALTH SERVICES LEGAL SERVICES EDUCATIONAL SERVICES MISCELLANEOUS SERVICES ENGINEERING AND ARCHITECTURAL SERVICES TOT. SERVICES	19 27 26 22 17 6 13 5 8 68 215	306,084 122,640 359,433 170,287 122,774 19,141 215,658 165,505 107,972 318,708 2,106,448	282,912 119,945 348,536 154,940 117,658 19,141 215,658 165,505 107,674 286,625 2,016,839	18,104.68 7,663.74 21,645.80 9,964.93 7,220.39 1,232.18 13,882.99 10,654.40 6,931.50 18,135.67 128,198.38
9393 GOVT	LOCAL GOVERNMENT - MUNICIPALITIES TOT. GOVERNMENT				
TOT-	TOTAL FOR ALL INDUSTRIES IN THIS LOCATION	637	16,607,468	12,418,458	787,704.22
TEL-	INTERSTATE TELECOMMUNICATIONS	42	153,743	152,562	6,483.89

TAXATION AND REVENUE DEPARTMENT STATE OF NEW MEXICO COMBINED REVENUE SYSTEM ANALYSIS OF GROSS RECEIPTS TAX BY STANDARD INDUSTRIAL CLASSIFICATION

PAGE 41 RUN DATE: 05/12/97

RUN NUMBER: 910.00

* MONTHLY * * EDITED *

BUSINESS ACTIVITY REPORTED IN APRIL, 1997

LOCATION : 13-000 MCKINLEY COUNTY

SIC		NO. TAX	TOTAL REPORTED	TAXABLE	REPORTED
CODE		RETURNS	GROSS RECEIPTS	GROSS RECEIPTS	TAX DUE
0700	AGRICULTURAL SERVICES	3	98,561	91,779	5,530.33
AGRI	TOT. AGRICULTURE	3 3	98,561	91,779	5,530.33
1094				· -	_,
1200	URANIUM COAL				
1310	CRUDE PETROL., NATURAL GAS, NATURAL GAS LIQUIDS				
1389	OIL AND GAS FIELD SERVICES, EXCEPT DRILLING				
MINE	TOT. MINING	6	8,580,856	6,090,766	342,605.61
1500	GENERAL BUILDING CONTRACTORS	47	2,116,831	1 600 464	
1610	HIGHWAY CONTRACTORS	47	2,110,031	1,629,161	100,517.51
1620	NON-BUILDING HEAVY CONTRACTORS, EXCEPT HIGHWAY				
1700 CONS	SPECIAL TRADE CONTRACTORS	67	913,676	656,509	38,950.17
CONS	TOT. CONTRACT CONSTRUCTION	125	3,280,263	2,436,392	148,558.36
2000	FOOD AND KINDRED PRODUCTS, EXCEPT MEAT PRODUCTS				
2400	LUMBER, WOOD AND PAPER PRODUCTS	5	220,157	200,595	12,289,44
2700	PRINTING AND PUBLISHING	7	583,302	261,583	16,185.37
2900	PETROLEUM REFINING AND RELATED INDUSTRIES	4	2,507,766	1,494,365	85,532.58
3600	ELECTRICAL MACHINERY, EQUIPMENT AND SUPPLIES		_,,	, , , , , , , , , , , , , , , , , , , ,	00,002.00
3700	TRANSPORTATION EQUIPMENT				
3900	MISCELLANEOUS MANUFACTURING	27	626,024	54,075	3,201,27
MFG-	TOT. MANUFACTURING	48	4,501,342	2,092,365	122,144.95
			.,	2,002,000	122, 144.00
4100	LOCAL AND HIGHWAY PASSENGER TRANSPORTATION				
4200	MOTOR FREIGHT TRANS., WAREHOUSING, TRANS. SERVICES	5	26,580	22,813	1,375.44
4500	AIR TRANSPORTATION		- , - <u>-</u>	,	.,
4810	TELEPHONE AND TELEGRAPH COMMUNICATIONS	47	1,055,489	1,051,302	62,365.21
4830	RADIO AND TELEVISION BROADCASTING	4	103,979	76,494	4,725.29
4900	ELECTRIC WATER AND SANITARY SERVICE UTILITIES	7	1,637,297	1,385,079	77,910.69
4920	GAS UTILITIES		· , · , ·	,,,,,,,,,,,,,,,,,,,,,,,,,,,,,,,,,,,,,,,	,,,,,,,,,,,,,,,,,,,,,,,,,,,,,,,,,,,,,,,
TCU-	TOT. TRANSPORTATION, COMMUNICATIONS AND UTILITIES	68	3,623,509	3,137,199	183,137.50
				. ,	, , , , , , , , , , , , , , , , , , , ,
5010	MOTOR VEHICLES AND AUTOMOTIVE EQUIPMENT	5	950,904	116,982	7,238,29
5020	DRUGS, CHEMICALS AND ALLIED PRODUCTS	3	755	344	21.31
5040	GROCERIES AND RELATED PRODUCTS	9	1,173,345	154,830	9,573.63
5060	ELECTRICAL GOODS AND HOUSEHOLD APPLIANCES	3	183,994	104,391	6,459,16
5070	HARDWARE, PLUMBING AND HEATING EQUIP. AND SUPPLIES	3	20,671	12,828	792.48
5080	MACHINERY, EQUIPMENT AND SUPPLIES	9 3 3 5	18, 183	12,089	713.67
5090	MISCELLANEOUS WHOLESALERS	65	2,264,673	175,232	10,919,13
5092	PETROLEUM AND PETROLEUM PRODUCTS	5	2,786,563	1,996,583	112,375.32
WHSL	TOT. WHOLESALE TRADE	98	7,399,086	2,573,279	148,092.99
					,
5200	BUILDING MATERIALS	5	1,190,611	579,959	35,868.41
				,	,

* MONTHLY * * EDITED *

BUSINESS ACTIVITY REPORTED IN APRIL, 1997

LOCATION : 13-000 MCKINLEY COUNTY

SIC CODE		ND. TAX RETURNS	TOTAL REPORTED GROSS RECEIPTS	TAXABLE GROSS RECEIPTS	REPORTED TAX DUE
5251	HARDWARE STORES				
5300	GENERAL MERCHANDISE, EXCEPT DEPARTMENT STORES	17	643.809	422.575	25,663,46
5310	DEPARTMENT STORES	6	1,822,937	1,796,289	111, 144.13
5400	RETAIL FOOD STORES	24	8,664,425	7,672,505	469,822.11
5510	MOTOR VEHICLE DEALERS	5	798,091	728, 183	45,056.35
5540	GASOLINE SERVICE STATIONS	18	1,161,607	562,444	32,811.48
5592	MOBILE HOME DEALERS				
5599	MISCELLANEOUS VEHICLE AND AUTO ACCESSORY DEALERS	14	1,080,271	956,275	58,922.59
5600	APPAREL AND ACCESSORY STORES	27	1,336,381	1,332,350	82,435.21
5700	FURNITURE, HOME FURNISHINGS AND APPLIANCE STORES	10	486,017	233,027	14,405.18
5800	EATING AND DRINKING PLACES	52	2,549,062	2,534,514	155,946.78
5813	LIQUOR DISPENSERS - BY THE DRINK	15	659,412	658,466	39,254.86
5910	DRUG AND PROPRIETARY STORES				
5920	PACKAGE LIQUOR STORES	4	84,476	80,141	4,863.75
5990	MISCELLANEOUS RETAILERS	222	22,561,669	19,996,769	1,163,740.68
RETL	TOT. RETAIL TRADE	425	44,551,442	38,706,223	2,311,091.25
6000	BANKS	5	222,107	208,857	12,881.61
6100	CREDIT AGENCIES, EXCEPT BANKS AND S-AND-L ASSOC.				
6120	SAVINGS AND LOAN ASSOCIATIONS				
6200	SECUTY. AND COMDTY. BROKERS, DELRS., EXCGS., SERV.				
6300	INSURANCE AGENTS, CARRIERS, BROKERS AND SERVICES	6	10,360	10,360	637.16
6510	REAL EST. OPER-LESR-AGT., ETC., AND TITLE ABSTRACT	12	76,233	46, 199	2,839.16
FIRE	TOT. FINANCE, INSURANCE AND REAL ESTATE	29	382,374	318,264	19,624.83
7000	HOTELS, MOTELS, TRAILER PARKS AND OTHER LODGING	31	913,160	905,004	55,994,29
7200	PERSONAL SERVICES	69	371,577	371,466	22,685.43
7300	MISCELLANEOUS BUSINESS SERVICES	44	1,061,108	818,584	50,054.96
7500	AUTOMOBILE RENTAL, REPAIR AND OTHER SERVICES	32	406,029	368,571	22,381.83
7600	MISCELLANEOUS REPAIR SERVICES	16	174,337	170,603	10,552.82
7800	MOTION PICTURE THEATERS AND PRODUCTION			··· · ···	
7900	AMUSEMENT AND RECREATION SERVICES	7	109,178	53,191	3,257.30
8010	PHYSICIANS, DENTISTS AND OTHERS	30	693,524	685,064	42,370.81
8060	HOSPITALS AND OTHER HEALTH SERVICES	12	691,698	627,801	38,845.19
8100	LEGAL SERVICES	10	186,592	185,114	11,415.74
8200	EDUCATIONAL SERVICES	6	33,640	33, 187	2,022.07
8600	NONPROFIT MEMBERSHIP ORGANIZATIONS	-		,	- ,
8900	MISCELLANEOUS SERVICES	118	1,240,335	1,038,079	63,266,26
8910	ENGINEERING AND ARCHITECTURAL SERVICES		,,,,,,,,,,,,,,,,,,,,,,,,,,,,,,,,,,,,,,,	,,,,,,,,,,,,,,,,,,,,,,,,,,,,,,,,,,,,,,,	,
SERV	TOT. SERVICES	379	6,073,931	5,449,417	334,773.27
9200	STATE GOVT EXCLUDE EDUCATION AND INSTITUTIONS				
9393	LOCAL GOVERNMENT - MUNICIPALITIES				
GOVT	TOT. GOVERNMENT	3	1,511,907	835,168	51,241.05



TAXATION AND REVENUE DEPARTMENT STATE OF NEW MEXICO COMBINED REVENUE SYSTEM ANALYSIS OF GROSS RECEIPTS TAX BY STANDARD INDUSTRIAL CLASSIFICATION

PAGE 43 RUN DATE: 05/12/97 RUN NUMBER: 910.00

* MONTHLY * * EDITED *

BUSINESS ACTIVITY REPORTED IN APRIL, 1997

LOCATION : 13-000 MCKINLEY COUNTY

SIC CODE		NO. TAX RETURNS	TOTAL REPORTED GROSS RECEIPTS	TAXABLE GROSS RECEIPTS	REPORTED TAX DUE
9999	NONCLASSIFIABLE ESTABLISHMENTS - (SERVICES)	3	7,957	7,592	429.49
TOT-	TOTAL FOR ALL INDUSTRIES IN THIS LOCATION	1,187	80,011,228	61,738,446	3,667,229.63
TEL-	INTERSTATE TELECOMMUNICATIONS	44	334,488	333,951	14,192.93

PAGE 44 RUN DATE: 05/12/97 RUN NUMBER: 910.00

* MONTHLY * * EDITED *

BUSINESS ACTIVITY REPORTED IN APRIL, 1997

LOCATI	INN	30-000	MORA	COUNTY

SIC CODE		NO. TAX RETURNS	TOTAL REPORTED GROSS RECEIPTS	TAXABLE GROSS RECEIPTS	REPORTED TAX DUE
0100 0700 AGRI	AGRICULTURAL PRODUCTION AGRICULTURAL SERVICES TOT. AGRICULTURE				
1500 1620 1700 CONS	GENERAL BUILDING CONTRACTORS NON-BUILDING HEAVY CONTRACTORS, EXCEPT HIGHWAY SPECIAL TRADE CONTRACTORS TOT. CONTRACT CONSTRUCTION	6 3 11 20	571,160 8,404 56,060 635,625	558,740 6,104 39,508 604,353	30,191.82 328.11 2,126.29 32,646.22
2300 3600 3900 MFG-	APPAREL AND TEXTILE MILL PRODUCTS ELECTRICAL MACHINERY,EQUIPMENT AND SUPPLIES MISCELLANEOUS MANUFACTURING TOT. MANUFACTURING	6	3,119	4,555-	244.85-
4 100 48 10 4900 TCU-	LOCAL AND HIGHWAY PASSENGER TRANSPORTATION TELEPHONE AND TELEGRAPH COMMUNICATIONS ELECTRIC WATER AND SANITARY SERVICE UTILITIES TOT. TRANSPORTATION, COMMUNICATIONS AND UTILITIES	15 2 1	120,802 273,136	85,697 217,534	4,709.87 11,898.35
5020 5040 5070 5080 5090 WHSL	DRUGS, CHEMICALS AND ALLIED PRODUCTS GROCERIES AND RELATED PRODUCTS HARDWARE, PLUMBING AND HEATING EQUIP. AND SUPPLIES MACHINERY, EQUIPMENT AND SUPPLIES MISCELLANEOUS WHOLESALERS TOT. WHOLESALE TRADE	6 10	198,010 199,198	105,127 105,610	5,651.59 5,677.54
5200 5300 5310	BUILDING MATERIALS GENERAL MERCHANDISE, EXCEPT DEPARTMENT STORES DEPARTMENT STORES	4	5,944 284,160	5,944	323.61 12,223.70
5400 5510 5540 5599 5600	RETAIL FOOD STORES MOTOR VEHICLE DEALERS GASOLINE SERVICE STATIONS MISCELLANEOUS VEHICLE AND AUTO ACCESSORY DEALERS APPAREL AND ACCESSORY STORES	5	24,863	23,414	1,408.19
5800 5813 5990 RETL	EATING AND DRINKING PLACES LIQUOR DISPENSERS - BY THE DRINK MISCELLANEOUS RETAILERS TOT. RETAIL TRADE	16 38	62,287 414,389	38,379 319,633	2,065.58 17,362.42
6000					

6510 REAL EST. OPER-LESR-AGT., ETC., AND TITLE ABSTRACT

FIRE TOT. FINANCE, INSURANCE AND REAL ESTATE



PAGE 45 RUN DATE: 05/12/97 RUN NUMBER: 910.00

* MONTHLY * * EDITED *

BUSINESS ACTIVITY REPORTED IN APRIL, 1997

LOCATION : 30-000 MORA COUNTY

SIC CODE		NO. TAX RETURNS	TOTAL REPORTED GROSS RECEIPTS	TAXABLE GROSS RECEIPTS	REPORTED TAX DUE
7000 7200 7300 7500 7900 8060	HOTELS, MOTELS, TRAILER PARKS AND OTHER LODGING PERSONAL SERVICES MISCELLANEOUS BUSINESS SERVICES AUTOMOBILE RENTAL, REPAIR AND OTHER SERVICES AMUSEMENT AND RECREATION SERVICES HOSPITALS AND OTHER HEALTH SERVICES	4 6 9	2,663 5,348 28,933	2,656 3,188 28,124	143.03 172.12 1,511.70
8900 SERV	MISCELLANEOUS SERVICES TOT. SERVICES	11 34	29,175 151,131	28,547 138,947	1,536.59 7,471.62
TOT-	TOTAL FOR ALL INDUSTRIES IN THIS LOCATION	133	1,690.234	1,386,950	75 140 00
			1,000,204	1,000,000	75,112.00
TEL-	INTERSTATE TELECOMMUNICATIONS	16	3,630	3,627	154.17

PAGE 46 RUN DATE: 05/12/97 RUN NUMBER: 910.00

* MONTHLY * * EDITED *

BUSINESS ACTIVITY REPORTED IN APRIL, 1997

LOCATION : 15-000	OTERO	COUNTY
-------------------	-------	--------

SIC CODE		NO. TAX RETURNS	TOTAL REPORTED GROSS RECEIPTS	TAXABLE GROSS RECEIPTS	REPORTED TAX DUE
0100 0700 AGRI	AGRICULTURAL PRODUCTION AGRICULTURAL SERVICES TOT. AGRICULTURE				
1500	GENERAL BUILDING CONTRACTORS	86	2,180,508	1,654,861	97,807.25
1500 1610	HIGHWAY CONTRACTORS	3	190,479	6,169	347.76
1620	NON-BUILDING HEAVY CONTRACTORS, EXCEPT HIGHWAY	3	473,913	473,913	29,323.34
1700	SPECIAL TRADE CONTRACTORS	119	1,511,558	514,957	31,075.52
CONS	TOT. CONTRACT CONSTRUCTION	211	4,356,458	2,649,899	158,553.87
2000	FOOD AND KINDRED PRODUCTS, EXCEPT MEAT PRODUCTS				
2400	LUMBER, WOOD AND PAPER PRODUCTS	6	1,063,254	18,956	1,103.48
2700	PRINTING AND PUBLISHING	4	19,577	18,017	1,114.73
3200	STONE, CLAY, GLASS, AND CONCRETE PRODUCTS				
3400	PRIMARY METAL INDUST., FABRICATED METAL PRODUCTS				
3600	ELECTRICAL MACHINERY, EQUIPMENT AND SUPPLIES	5	16,274	16,274	1,006.71
3700	TRANSPORTATION EQUIPMENT				
3800	PROF., SCIENTIF., OPTIC., OTHER PRECIS. INSTRUMTS.				
3900	MISCELLANEOUS MANUFACTURING	17	78,552	61,752	3,523.78
MFG-	TOT. MANUFACTURING	40	4,352,107	159,499	9,498.72
4100	LOCAL AND HIGHWAY PASSENGER TRANSPORTATION				
4200	MOTOR FREIGHT TRANS., WAREHOUSING, TRANS. SERVICES	23	302,221	106,916	6,511.21
4500	AIR TRANSPORTATION	4	6,391	6,285	388.29
4600	PIPELINE TRANSPORTATION				
4810	TELEPHONE AND TELEGRAPH COMMUNICATIONS	75	1,259,311	1,238,243	74,792.01
4830	RADIO AND TELEVISION BROADCASTING	10	453,895	443,837	27,435.48
4900	ELECTRIC WATER AND SANITARY SERVICE UTILITIES	11	2,186,053	1,449,449	86,747.15
4920	GAS UTILITIES	4	995,836	572,252	35,108.01
TCU-	TOT. TRANSPORTATION, COMMUNICATIONS AND UTILITIES	131	5,373,383	3,985,949	241,221.37
5010	MOTOR VEHICLES AND AUTOMOTIVE EQUIPMENT				
5020	DRUGS, CHEMICALS AND ALLIED PRODUCTS	3	1,294	466	26.87
5040	GROCERIES AND RELATED PRODUCTS	9	947,021	102,579	6,334.66
5060	ELECTRICAL GOODS AND HOUSEHOLD APPLIANCES				
5070	HARDWARE, PLUMBING AND HEATING EQUIP. AND SUPPLIES	3	639,145	150,484	9,311.22
5080	MACHINERY, EQUIPMENT AND SUPPLIES	10	118,335	87,131	5,294.76
5090	MISCELLANEOUS WHOLESALERS	53	160,705	67,006	4,058.20
5092	PETROLEUM AND PETROLEUM PRODUCTS	5	285,728	235,753	13,708.14
WHSL	TOT. WHOLESALE TRADE	88	2,863,490	836,849	50,702.25
5200	BUILDING MATERIALS	7	1,575,975	789,105	48,825,86
5200	HARDWARE STORES	4	443,893	240,842	14,902.08
5251	HARDWARE STORES	-		,	,



TAXATION AND REVENUE DEPARTMENT STATE OF NEW MEXICO COMBINED REVENUE SYSTEM ANALYSIS OF GROSS RECEIPTS TAX BY STANDARD INDUSTRIAL CLASSIFICATION

* MONTHLY * * EDITED *

BUSINESS ACTIVITY REPORTED IN APRIL, 1997

LOCATION : 15-000 OTERO COUNTY

SIC CODE		NO. TAX RETURNS	TOTAL REPORTED GROSS RECEIPTS	TAXABLE GROSS RECEIPTS	REPORTED TAX DUE
5300 5310 5400 5510 5540 5592	GENERAL MERCHANDISE, EXCEPT DEPARTMENT STORES DEPARTMENT STORES RETAIL FOOD STORES MOTOR VEHICLE DEALERS GASOLINE SERVICE STATIONS MOBILE HOME DEALERS	15 8 21 9 8	200,175 2,100,868 5,707,987 2,436,072 621,005	199,561 2,060,006 5,089,984 325,001 198,429	12,204.16 127,455.50 314,331.16 20,100.97 12,186.39
5599 5600 5700 5800 5813 5910 5920	MISCELLANEOUS VEHICLE AND AUTO ACCESSORY DEALERS APPAREL AND ACCESSORY STORES FURNITURE, HOME FURNISHINGS AND APPLIANCE STORES EATING AND DRINKING PLACES LIQUOR DISPENSERS - BY THE DRINK DRUG AND PROPRIETARY STORES PACKAGE LIQUOR STORES	12 17 15 67 8 4	596,859 469,116 206,267 1,669,701 209,827 517,533	436,151 467,348 184,605 1,600,155 209,827 456,842	26,954.00 28,917.18 11,359.03 97,729.53 12,770.39 28,267.07
5990 RETL	MISCELLANEOUS RETAILERS TOT. RETAIL TRADE	258 458	4,765,307 21,670,890	4,301,953 16,683,105	264,991.11 1,028,423.48
6000 6120 6200 6300 6510 6550 6700 FIRE	BANKS CREDIT AGENCIES, EXCEPT BANKS AND S-AND-L ASSOC. SAVINGS AND LOAN ASSOCIATIONS SECUTY. AND COMDTY. BROKERS, DELRS., EXCGS., SERV. INSURANCE AGENTS, CARRIERS, BROKERS AND SERVICES REAL EST. OPER-LESR-AGT., ETC., AND TITLE ABSTRACT REAL ESTATE SUBDIVIDERS AND DEVELOPERS HOLDING AND OTHER INVESTMENT COMPANIES TOT. FINANCE, INSURANCE AND REAL ESTATE	3	170,321 23,345 28,002 18,664 21,712 326,995 40,913-	124,243 23,345 2,636 18,664 21,712 307,682 169,028	1,341.24
7000 7200 7300 7391 7500 7600 7800	HOTELS, MOTELS, TRAILER PARKS AND OTHER LODGING PERSONAL SERVICES MISCELLANEOUS BUSINESS SERVICES COMMERCIAL RESEARCH AND DEVELOPMENT LABORATORIES AUTOMOBILE RENTAL, REPAIR AND OTHER SERVICES MISCELLANEOUS REPAIR SERVICES MOTION PICTURE THEATERS AND PRODUCTION	24 91 95 43 24	537,308 848,007 1,634,349 445,985 122,865	479,649 820,290 1,567,837 365,589 102,254	29,526.16 50,333.70 94,345.47 22,351.75 6,301.39
7900 8010 8060 8100 8200 8200 8900 8910 SERV	AMUSEMENT AND RECREATION SERVICES PHYSICIANS, DENTISTS AND OTHERS HOSPITALS AND OTHER HEALTH SERVICES LEGAL SERVICES EDUCATIONAL SERVICES NONPROFIT MEMBERSHIP ORGANIZATIONS MISCELLANEOUS SERVICES ENGINEERING AND ARCHITECTURAL SERVICES TOT. SERVICES	7 43 19 19 6 4 209 10 598	26,978 1,005,895 1,051,421 177,366 13,532 64,257 3,839,348 3,231,342 13,183,338	25,702 1,002,002 1,027,521 175,127 13,532 28,931 3,476,284 3,173,071 12,442,476	200,388.63

9100 FEDERAL GOVERNMENT - ALL OTHER

PAGE 47 RUN DATE: 05/12/97 RUN NUMBER: 910.00

•

REPORT NO. 080 * MONTHLY * * EDITED *	STA	AND REVENUE DEP ATE OF NEW MEXIC INED REVENUE SYS FAX BY STANDARD	CO STEM	ICATION	PAGE 48 RUN DATE: 05/12/97 RUN NUMBER: 910.00
	BUSINESS ACTIVIT	TY REPORTED IN	APRIL, 1997		
LOCATION : 15-000 D	TERO COUNTY				
SIC CODE		NO. TAX RETURNS	TOTAL REPORTED GROSS RECEIPTS	TAXABLE GROSS RECEIPTS	REPORTED TAX DUE
GOVT TOT. GOVERNME	NT				
9999 NONCLASSIFIAB	LE ESTABLISHMENTS - (SERVICES)				
TOT- TOTAL FOR ALL	INDUSTRIES IN THIS LOCATION	1,582	51,791,378	36,958,155	2,233,890.09
TEL- INTERSTATE TE	LECOMMUNICATIONS	67	570,299	569,895	24,220.53

TAXATION AND REVENUE DEPARTMENT STATE OF NEW MEXICO COMBINED REVENUE SYSTEM ANALYSIS OF GROSS RECEIPTS TAX BY STANDARD INDUSTRIAL CLASSIFICATION

-

* MONTHLY * * EDITED *

BUSINESS ACTIVITY REPORTED IN APRIL, 1997

LOCATION : 10-000 QUAY COUNTY

SIC CODE		NO. TAX RETURNS	TOTAL REPORTED GROSS RECEIPTS	TAXABLE GROSS RECEIPTS	REPORTED TAX DUE
0700 AGR I	AGRICULTURAL SERVICES TOT. AGRICULTURE				
1500 1700 CONS	GENERAL BUILDING CONTRACTORS SPECIAL TRADE CONTRACTORS TOT. CONTRACT CONSTRUCTION	10 36 46	168,321 507,416 675,737	165,003 398,851 563,854	10,055.11 23,615.86 33,670.97
2700 3400 3600 3700 3900 MFG-	PRINTING AND PUBLISHING PRIMARY METAL INDUST., FABRICATED METAL PRODUCTS ELECTRICAL MACHINERY,EQUIPMENT AND SUPPLIES TRANSPORTATION EQUIPMENT MISCELLANEOUS MANUFACTURING TOT. MANUFACTURING				
4100	LOCAL AND HIGHWAY PASSENGER TRANSPORTATION				
4200 4810	MOTOR FREIGHT TRANS., WAREHOUSING, TRANS. SERVICES TELEPHONE AND TELEGRAPH COMMUNICATIONS	12	67,350	44,362	2,366.12
4830	RADIO AND TELEVISION BROADCASTING	50	260,848	252,118	15,752.66
4900	ELECTRIC WATER AND SANITARY SERVICE UTILITIES	7 8	79,378	79,345	5,107.81
4920	GAS UTILITIES	0	464,644	396,176	24,553.61
TCU-	TOT. TRANSPORTATION, COMMUNICATIONS AND UTILITIES	81	1,092,750	965,399	60,199.60
5020	DRUGS, CHEMICALS AND ALLIED PRODUCTS				
5040	GROCERIES AND RELATED PRODUCTS	5	3,582	15	0.07
5080	MACHINERY, EQUIPMENT AND SUPPLIES	_	0,002	15	0.97
5090 5092	MISCELLANEOUS WHOLESALERS	19	88,731	25,572	1,496.36
WHSL	PETROLEUM AND PETROLEUM PRODUCTS TOT. WHOLESALE TRADE	4	387,074	378,441	24,362,16
NI IOL	TOT: WIDELSALE TRADE	33	483,119	407,184	26,054.19
5200 5251 5252	BUILDING MATERIALS HARDWARE STORES FARM EQUIPMENT DEALERS	5	66,775	24,844	1,534.15
5300 5310	GENERAL MERCHANDISE, EXCEPT DEPARTMENT STORES DEPARTMENT STORES	10	345,446	309,070	19,875.14
5400	RETAIL FOOD STORES	8	1,296,224	1,142,886	73,573,29
5510 5540	MOTOR VEHICLE DEALERS	6	110,096	78,965	5,083.38
5599	GASOLINE SERVICE STATIONS MISCELLANEOUS VEHICLE AND AUTO ACCESSORY DEALERS	16	920,660	243,364	15,666.57
5600	APPAREL AND ACCESSORY STORES	6	91,788	74,216	4,777.63
5700	FURNITURE, HOME FURNISHINGS AND APPLIANCE STORES	6	07 200		
5800	EATING AND DRINKING PLACES	16	27,380 417,616	26,965	1,733.33
5813	LIQUOR DISPENSERS - BY THE DRINK	3	20,560	414,845 20,560	26,617.56
5910	DRUG AND PROPRIETARY STORES		_0,000	20,000	1,323.55



* MONTHLY * * EDITED *

BUSINESS ACTIVITY REPORTED IN APRIL, 1997

LOCATION : 10-000 QUAY COUNTY

SIC CODE		ND. TAX RETURNS	TOTAL REPORTED GROSS RECEIPTS	TAXABLE GROSS RECEIPTS	REPORTED TAX DUE
5990 RETL	MISCELLANEOUS RETAILERS TOT. RETAIL TRADE	69 152	212,724 4,034,506	140,928 2,970,635	9,093.53 191,078.78
6000 6120 6200	BANKS SAVINGS AND LOAN ASSOCIATIONS SECUTY. AND COMDTY. BROKERS, DELRS., EXCGS., SERV.	4	91,766	91,766	5,907.43
6300	INSURANCE AGENTS, CARRIERS, BROKERS AND SERVICES	3	1,498	1,498	93.13
6510	REAL EST. OPER-LESR-AGT., ETC., AND TITLE ABSTRACT	12	24,497	13,727	877.73
	HOLDING AND OTHER INVESTMENT COMPANIES	12	24,497	13,727	877.73
6700		22	110 400	108 652	6 092 90
FIRE	TOT. FINANCE, INSURANCE AND REAL ESTATE	22	119,422	108,652	6,983.89
7000	HOTELS, MOTELS, TRAILER PARKS AND OTHER LODGING	13	180,862	172,632	11,113.17
7000 7200	PERSONAL SERVICES	12	67,540	67,540	4,347.89
		29			
7300	MISCELLANEOUS BUSINESS SERVICES		221,536	181,043	11,633.05
7500	AUTOMOBILE RENTAL, REPAIR AND OTHER SERVICES	12 9	165,875	130, 114	7,998.07
7600	MISCELLANEOUS REPAIR SERVICES	9	97,287	92,142	5,909.86
7800	MOTION PICTURE THEATERS AND PRODUCTION			00.001	1 0 10 10
7900	AMUSEMENT AND RECREATION SERVICES	4	29,599	28,264	1,819.48
8010	PHYSICIANS, DENTISTS AND OTHERS	14	218,006	216,471	13,935.33
8060	HOSPITALS AND OTHER HEALTH SERVICES	_			
8100	LEGAL SERVICES	3	19,607	19,607	1,262.20
8200	EDUCATIONAL SERVICES				
8600	NONPROFIT MEMBERSHIP ORGANIZATIONS				
8900	MISCELLANEOUS SERVICES	48	368,987	362,267	22,910.08
8910	ENGINEERING AND ARCHITECTURAL SERVICES	З	13,864	13,796	877.30
SERV	TOT. SERVICES	153	1,506,555	1,407,269	89,749.89
9999	NONCLASSIFIABLE ESTABLISHMENTS - (SERVICES)				
тот-	TOTAL FOR ALL INDUSTRIES IN THIS LOCATION	503	8,299,074	6,717,193	426,671.73
TEL-	INTERSTATE TELECOMMUNICATIONS	45	73,354	73,273	3,114.12

PAGE 50

RUN DATE: 05/12/97

RUN NUMBER: 910.00

TAXATION AND REVENUE DEPARTMENT STATE OF NEW MEXICO COMBINED REVENUE SYSTEM ANALYSIS OF GROSS RECEIPTS TAX BY STANDARD INDUSTRIAL CLASSIFICATION

* MONTHLY * * EDITED *

BUSINESS ACTIVITY REPORTED IN APRIL, 1997

LOCATION : 17-000 RIO ARRIBA COUNTY

SIC		NO. TAX	TOTAL REPORTED	TAXABLE	DEDODTED
CODE		RETURNS	GROSS RECEIPTS	GROSS RECEIPTS	REPORTED TAX DUE
0100	AGRICULTURAL PRODUCTION		_		
0700	AGRICULTURAL SERVICES	3	7,269	7,149	430.01
0800	FORESTRY AND FISHERIES				
AGRI	TOT. AGRICULTURE	6	67,853	54,049	2 200 20
1001		_	07,000	34,049	3,266.28
1381 1389	OIL AND GAS WELL DRILLING				
MINE	OIL AND GAS FIELD SERVICES, EXCEPT DRILLING TOT. MINING				
	ion. Milana	16	2,811,188	2,773,336	156,000.16
1500	GENERAL BUILDING CONTRACTORS	44	928,873	0.00 00.4	
1610	HIGHWAY CONTRACTORS	5	688,249	868,684	50,793.26
1620	NON-BUILDING HEAVY CONTRACTORS, EXCEPT HIGHWAY	6	158,153	561,820	31,602.38
1700	SPECIAL TRADE CONTRACTORS	75	1,261,653	156,580	9,349.04
CONS	TOT. CONTRACT CONSTRUCTION	130		836,321	47,680.59
		130	3,036,928	2,423,405	139,425.27
2000	FOOD AND KINDRED PRODUCTS, EXCEPT MEAT PRODUCTS	6	137,645	24,706	4 400 50
2400	LUMBER, WOOD AND PAPER PRODUCTS	6	44,702	23,628	1,480.56
2700	PRINTING AND PUBLISHING	4	12,329	7,906	1,320.84
2900	PETROLEUM REFINING AND RELATED INDUSTRIES	•	12,020	7,906	485.65
3200	STONE, CLAY, GLASS, AND CONCRETE PRODUCTS				
3600	ELECTRICAL MACHINERY, EQUIPMENT AND SUPPLIES	4	4,268	4,268	
3700	TRANSPORTATION EQUIPMENT	•	4,200	4,208	261.08
3800	PROF., SCIENTIF., OPTIC., OTHER PRECIS. INSTRUMTS.				
3900	MISCELLANEOUS MANUFACTURING	16	145,606	20,254	
MFG-	TOT. MANUFACTURING	41	453,318	129,473	1,151.72
			400,010	129,473	7,709.70
4100	LOCAL AND HIGHWAY PASSENGER TRANSPORTATION	5	41,955	41,955	2,335.10
4200	MOTOR FREIGHT TRANS., WAREHOUSING, TRANS. SERVICES	14	47,171	39,078	2,335.10
4600	PIPELINE TRANSPORTATION			00,070	2,197.06
4810	TELEPHONE AND TELEGRAPH COMMUNICATIONS	40	169,464	157,027	9,276.19
4830	RADIO AND TELEVISION BROADCASTING			107,027	3,278.19
4900	ELECTRIC WATER AND SANITARY SERVICE UTILITIES	11	1,460,691	1,168,175	67,389,79
4920	GAS UTILITIES	3	542,770	405,691	23,838.49
TCU-	TOT. TRANSPORTATION, COMMUNICATIONS AND UTILITIES	77	2,379,352	1,915,099	110,947.80
5010	MOTOR VEHICLES AND AUTOMOTIVE EQUIPMENT			, ,	
5020	DPUGS CHEMICALS AND ALLIED DODUCTO				
5020	DRUGS, CHEMICALS AND ALLIED PRODUCTS GROCERIES AND RELATED PRODUCTS				
5080	MACHINERY FOULDMENT AND SUDDLIES	3	41,029	11,646	661.94
5090	MACHINERY, EQUIPMENT AND SUPPLIES MISCELLANEOUS WHOLESALERS	4	649	607	37.42
5092	PETDOLEUM AND DETDOLEUM DRODUCTO	34	823,822	24,704	1,429.85
WHSL	PETROLEUM AND PETROLEUM PRODUCTS TOT. WHOLESALE TRADE	3	312,311	229,466	14, 198.21
WIJL	IUI. WHOLEJALE IKAUE	48	1,185,774	274,386	16,817.77
F000					

5200 BUILDING MATERIALS

PAGE 52 RUN DATE: 05/12/97 RUN NUMBER: 910.00

* MONTHLY * * EDITED *

BUSINESS ACTIVITY REPORTED IN APRIL, 1997

LOCATION : 17-000 RID ARRIBA COUNTY

SIC CODE		NO. TAX RETURNS	TOTAL REPORTED GROSS RECEIPTS	TAXABLE GROSS RECEIPTS	REPORTED TAX DUE
5252	FARM EQUIPMENT DEALERS	10	001 000	624 040	28, 040, 00
5300	GENERAL MERCHANDISE, EXCEPT DEPARTMENT STORES	19	901,639	634,219	38,910.09
5310	DEPARTMENT STORES	3 35	131,787 2,935,988	131,617 2,501,371	8,141.44 154,095.83
5400	RETAIL FOOD STORES	35	2,935,988	2,501,371	154,095.83
5510	MOTOR VEHICLE DEALERS	27	226,431	164,741	9,576.31
5540 5592	GASOLINE SERVICE STATIONS MOBILE HOME DEALERS	21	226,431	104,741	9,578.31
5592	MISCELLANEOUS VEHICLE AND AUTO ACCESSORY DEALERS	3	300,692	253,761	15,694,94
5600	APPAREL AND ACCESSORY STORES	5	8,514	8,278	512.21
5700	FURNITURE, HOME FURNISHINGS AND APPLIANCE STORES	4	9,531	9,531	589.76
5800	EATING AND DRINKING PLACES	40	597,448	582,920	35,441,31
5813	LIQUOR DISPENSERS - BY THE DRINK	13	199,689	194,148	11,410.13
5910	DRUG AND PROPRIETARY STORES	3	1,311,210	1,056,279	65,357.24
5920	PACKAGE LIQUOR STORES	9	147,113	62,580	3,443.41
5990	MISCELLANEOUS RETAILERS	109	1,069,738	781,667	47, 127.31
RETL	TOT. RETAIL TRADE	277	8,868,855	6,862,274	419,737.72
6000 6120	BANKS SAVINGS AND LOAN ASSOCIATIONS	3	95,529	89,214	5,498.09
6200	SECUTY. AND COMDTY. BROKERS, DELRS., EXCGS., SERV.				
6300	INSURANCE AGENTS, CARRIERS, BROKERS AND SERVICES	4	23,231	23,231	1,428.84
6510	REAL EST. OPER-LESR-AGT., ETC., AND TITLE ABSTRACT	16	156,424	154,062	9,115.43
6550	REAL ESTATE SUBDIVIDERS AND DEVELOPERS	10	100,424	101,002	0,110110
6700	HOLDING AND OTHER INVESTMENT COMPANIES	3	408,940	370,420	22,898.98
FIRE	TOT. FINANCE, INSURANCE AND REAL ESTATE	30	715,714	664,269	40,479.34
7000	HOTELS, MOTELS, TRAILER PARKS AND OTHER LODGING	18	68.892	68,892	4,048.09
7200	PERSONAL SERVICES	28	52,737	52,638	3,199.74
7300	MISCELLANEOUS BUSINESS SERVICES	26	193,478	187,694	11,235.32
7500	AUTOMOBILE RENTAL, REPAIR AND OTHER SERVICES	15	48,308	44,657	2,701.89
7600	MISCELLANEOUS REPAIR SERVICES	6	6,718	4,988	333.98
7900	AMUSEMENT AND RECREATION SERVICES	5	7,247	7,247	425.76
8010	PHYSICIANS, DENTISTS AND OTHERS	26	528,651	519,941	31,952.01
8060	HOSPITALS AND OTHER HEALTH SERVICES	6	693,673	670,200	39,148.08
8100	LEGAL SERVICES	10	63,475	63,475	3,901.65
8200 8600	EDUCATIONAL SERVICES NONPROFIT MEMBERSHIP ORGANIZATIONS				
8600	MISCELLANEOUS SERVICES	129	1,071,094	1,026,548	59,528.06
8900	ENGINEERING AND ARCHITECTURAL SERVICES	9	86,926	79,594	4,667.96
SERV	TOT. SERVICES	282	2,827,756	2,732,430	161,524.03
9393	LOCAL GOVERNMENT - MUNICIPALITIES				

9393 LOCAL GOVERNMENT - MUNICIPALITIES

GOVT TOT. GOVERNMENT



*

TAXATION AND REVENUE DEPARTMENT STATE OF NEW MEXICO COMBINED REVENUE SYSTEM ANALYSIS OF GROSS RECEIPTS TAX BY STANDARD INDUSTRIAL CLASSIFICATION

PAGE 53 RUN DATE: 05/12/97 RUN NUMBER: 910.00

_

* MONTHLY * * EDITED *

BUSINESS ACTIVITY REPORTED IN APRIL, 1997

LOCATION : 17-000 RIO ARRIBA COUNTY

SIC CODE		NO. TAX RETURNS	TOTAL REPORTED GROSS RECEIPTS	TAXABLE GROSS RECEIPTS	REPORTED TAX DUE
9999	NONCLASSIFIABLE ESTABLISHMENTS - (SERVICES)				
тот-	TOTAL FOR ALL INDUSTRIES IN THIS LOCATION	912	22,386,730	17,857,675	1,057,607.25
TEL-	INTERSTATE TELECOMMUNICATIONS	36	49,314	45,934	1,990.31

5310

5400

DEPARTMENT STORES

RETAIL FOOD STORES

TAXATION AND REVENUE DEPARTMENT STATE OF NEW MEXICO COMBINED REVENUE SYSTEM

4

12

105,891

1,560,350

105,064

1,387,744

PAGE 54 RUN DATE: 05/12/97 RUN NUMBER: 910.00

REPORTED

15,421.69

62,816.41

5,398.94

290.13

534.93

599.00

575.96

234.20 1,873.29 3,364.83

6,901.67

5,598.96

20,965.54

6,491.44

85,825.29

409.77

8,623.67

6,021.02

20,596.31

7,958.72

53,503.37

13,172.32

101,850.74

TAX DUE

ANALYSIS OF GROSS RECEIPTS TAX BY STANDARD INDUSTRIAL CLASSIFICATION

* MONTHLY * * EDITED *

> BUSINESS ACTIVITY REPORTED IN APRIL, 1997

LOCATI	ON : 11-000 ROOSEVELT COUNTY			
SIC CODE		NO. TAX RETURNS	TOTAL REPORTED GROSS RECEIPTS	TAXABLE GROSS RECEIPTS
0100 0700 AGRI	AGRICULTURAL PRODUCTION AGRICULTURAL SERVICES TOT. AGRICULTURE			
1389 MINE	OIL AND GAS FIELD SERVICES, EXCEPT DRILLING TOT. MINING			
1500 1620	GENERAL BUILDING CONTRACTORS NON-BUILDING HEAVY CONTRACTORS, EXCEPT HIGHWAY	44	517,271	253,510
1700 CONS	SPECIAL TRADE CONTRACTORS Tot. Contract construction	85	1,402,456	1,039,230
2000 2010	FOOD AND KINDRED PRODUCTS, EXCEPT MEAT PRODUCTS MEAT PACKING AND OTHER MEAT PRODUCTS			
2700	PRINTING AND PUBLISHING	4	150,495	87,256
3500 3600	MACHINERY, EXCEPT ELECTRICAL ELECTRICAL MACHINERY,EQUIPMENT AND SUPPLIES TRANSPORTATION EQUIPMENT	3	4,747	4,747
3700 3900	MISCELLANEOUS MANUFACTURING	4	9,483	
MFG-	TOT. MANUFACTURING	16	4,868,042	146,268
4100	LOCAL AND HIGHWAY PASSENGER TRANSPORTATION	9		101,161
4200	MOTOR FREIGHT TRANS., WAREHOUSING, TRANS. SERVICES	12		11,391
4810	TELEPHONE AND TELEGRAPH COMMUNICATIONS	66	368,167	347,424
4830	RADIO AND TELEVISION BROADCASTING	6	137,665	131,174
4900	ELECTRIC WATER AND SANITARY SERVICE UTILITIES	10		943,692
4920	GAS UTILITIES	5	294,908	220,712
TCU-	TOT. TRANSPORTATION, COMMUNICATIONS AND UTILITIES	108	2,852,189	1,755,554
5010	MOTOR VEHICLES AND AUTOMOTIVE EQUIPMENT			
5020	DRUGS, CHEMICALS AND ALLIED PRODUCTS	•	4 700 007	9,308
5040	GROCERIES AND RELATED PRODUCTS	6	1,732,237	9,308
5070	HARDWARE, PLUMBING AND HEATING EQUIP. AND SUPPLIES		0.705	0.705
5080	MACHINERY, EQUIPMENT AND SUPPLIES	4		3,785
5090	MISCELLANEOUS WHOLESALERS	23	1,362,700	32,061
5092	PETROLEUM AND PETROLEUM PRODUCTS	5	61,420	57,543
WHSL	TOT. WHOLESALE TRADE	42	3,181,464	116,490
5200	BUILDING MATERIALS	3	163,128	90,488
5251	HARDWARE STORES	3	27.011	7,291
5252	FARM EQUIPMENT DEALERS	10	342,532	339,950
5300	GENERAL MERCHANDISE, EXCEPT DEPARTMENT STORES	4	105,891	

TAXATION AND REVENUE DEPARTMENT STATE OF NEW MEXICO COMBINED REVENUE SYSTEM ANALYSIS OF GROSS RECEIPTS TAX BY STANDARD INDUSTRIAL CLASSIFICATION

* MONTHLY * * EDITED *

BUSINESS ACTIVITY REPORTED IN APRIL, 1997

LOCATION : 11-000 ROOSEVELT COUNTY

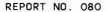
SIC CODE		NO. TAX RETURNS	TOTAL REPORTED GROSS RECEIPTS	TAXABLE GROSS RECEIPTS	REPORTED TAX DUE
5510 5540 5592	MOTOR VEHICLE DEALERS GASOLINE SERVICE STATIONS MOBILE HOME DEALERS	8	120,069-	285,340-	17,712.97-
5599 5600 5700	MISCELLANEOUS VEHICLE AND AUTO ACCESSORY DEALERS APPAREL AND ACCESSORY STORES FURNITURE, HOME FURNISHINGS AND APPLIANCE STORES	5 5 8	222,485 38,898 50,124	205,952 38,898	12,742.97 2,406.80
5800 5813 5910	EATING AND DRINKING PLACES LIQUOR DISPENSERS - BY THE DRINK DRUG AND PROPRIETARY STORES	11	412,664	48,483 312,614	2,972.19 19,322.99
5920 5990	PACKAGE LIQUOR STORES MISCELLANEOUS RETAILERS	3 95	268,492 1,176,921	208,330 340,914	12,890.42 20,516.28
RETL 6000	TOT. RETAIL TRADE BANKS	173	5,264,365	3,677,440	220,627.95
6100 6200 6300	CREDIT AGENCIES, EXCEPT BANKS AND S-AND-L ASSOC. SECUTY. AND COMDTY. BROKERS, DELRS., EXCGS., SERV. INSURANCE AGENTS, CARRIERS, BROKERS AND SERVICES	3	42,643	42,556	2,633.18
6510 6550 6700	REAL EST. OPER-LESR-AGT., ETC., AND TITLE ABSTRACT REAL ESTATE SUBDIVIDERS AND DEVELOPERS HOLDING AND OTHER INVESTMENT COMPANIES	10	89,049	49,530	3,064.67
FIRE 7000	TOT. FINANCE, INSURANCE AND REAL ESTATE	20	379,429	329,268	20,372.85
7200 7300	HOTELS, MOTELS, TRAILER PARKS AND OTHER LODGING PERSONAL SERVICES MISCELLANEOUS BUSINESS SERVICES	5 19 32	84,826 54,715	84,826 54,654	5,248.59 3,381.69
7500 7600 7800	AUTOMOBILE RENTAL, REPAIR AND OTHER SERVICES MISCELLANEOUS REPAIR SERVICES MOTION PICTURE THEATERS AND PRODUCTION	15 27	626,642 100,637 88,879	211,088 90,684 84,341	12,496.56 5,593.01 5,106.43
8010 8060 8100	HOSPITALS AND OTHER HEALTH SERVICES LEGAL SERVICES	17 3	255,700 17,974	220,760 17,974	13,659.50 1,112.13
8200 8600 8900	EDUCATIONAL SERVICES NONPROFIT MEMBERSHIP ORGANIZATIONS				.,
SERV	MISCELLANEOUS SERVICES TOT. SERVICES	53 177	209,940 1,514,568	151,147 990,728	9,195.12 60,449.46
TOT-	TOTAL FOR ALL INDUSTRIES IN THIS LOCATION	630	19,671,244	8,082,662	483,160.85
TEL-	INTERSTATE TELECOMMUNICATIONS	43	117,361	117,244	4,982.84

* MONTHLY * * EDITED *

BUSINESS ACTIVITY REPORTED IN APRIL, 1997

LOCATION : 29-000 SANDOVAL COUNTY

SIC CODE		NO. TAX RETURNS	TOTAL REPORTED GROSS RECEIPTS	TAXABLE GROSS RECEIPTS	REPORTED TAX DUE
0100 0700	AGRICULTURAL PRODUCTION AGRICULTURAL SERVICES	4	59,989	48,101	2,965.66
0800 AGR I	FORESTRY AND FISHERIES TOT. AGRICULTURE	7	82,880	68,991	4,234.71
1389 MINE	OIL AND GAS FIELD SERVICES, EXCEPT DRILLING TOT. MINING	4 4	52- 52-	52- 52-	2.92- 2.92-
1500 1610	GENERAL BUILDING CONTRACTORS HIGHWAY CONTRACTORS	132 7	18,971,950 720,720	12,696,518 649,848	729,320.28 36,978.69
1620	NON-BUILDING HEAVY CONTRACTORS, EXCEPT HIGHWAY	5	40,646	39,521	2,396.55
1700	SPECIAL TRADE CONTRACTORS	167	6,687,831	2,765,426	158,883.83
CONS	TOT. CONTRACT CONSTRUCTION	311	26,421,148	2,765,426 16,151,313	927,579.35
2000 2300	FOOD AND KINDRED PRODUCTS, EXCEPT MEAT PRODUCTS APPAREL AND TEXTILE MILL PRODUCTS				
2400	LUMBER, WOOD AND PAPER PRODUCTS	7 6	480,135	5,478	321.22
2700	PRINTING AND PUBLISHING	6	129,709	114,783	7,099.26
2900	PETROLEUM REFINING AND RELATED INDUSTRIES	8	956,068	568,949 26.165	34,658.47
3200 3400	STONE, CLAY, GLASS, AND CONCRETE PRODUCTS PRIMARY METAL INDUST., FABRICATED METAL PRODUCTS	7	291,811	,	1,502.13
3500	MACHINERY, EXCEPT ELECTRICAL	3	201,905	79,410-	4,913.51-
3600 3670 3800	ELECTRICAL MACHINERY,EQUIPMENT AND SUPPLIES ELECTRONIC COMPONENTS AND ACCESSORIES PROF., SCIENTIF., OPTIC., OTHER PRECIS. INSTRUMTS.	6	21,369	21,369	1,319.03
3900	MISCELLANEOUS MANUFACTURING	44	4,096,698	474,372	28,752.93
MFG-	TOT. MANUFACTURING	88	6,888,509	1,696,217	103,463.00
4100	LOCAL AND HIGHWAY PASSENGER TRANSPORTATION				
4200	MOTOR FREIGHT TRANS., WAREHOUSING, TRANS. SERVICES	6	38,437	37,457	2,282,42
4810	TELEPHONE AND TELEGRAPH COMMUNICATIONS	106	1,612,271	1,602,969	97,146.00
4830	RADIO AND TELEVISION BROADCASTING		,,,,,,,,,,,,,,,,,,,,,,,,,,,,,,,,,,,,,,,	1,002,000	37,140.00
4900	ELECTRIC WATER AND SANITARY SERVICE UTILITIES	18	5,599,003	5,008,434	306,436.95
4920	GAS UTILITIES	5	1,298,744	1, 174, 824	72,067.87
TCU-	TOT. TRANSPORTATION, COMMUNICATIONS AND UTILITIES	141	8,815,781	8,082,458	493,379.77
5010	MOTOR VEHICLES AND AUTOMOTIVE EQUIPMENT	4	224,304	98,174	6,074.50
5020	DRUGS, CHEMICALS AND ALLIED PRODUCTS	3	3,157	3,157	191.75
5040	GROCERIES AND RELATED PRODUCTS	11	66,985	25,734	1,472,69
5070	HARDWARE, PLUMBING AND HEATING EQUIP. AND SUPPLIES	5	323,863	14,953	925.02
5080	MACHINERY, EQUIPMENT AND SUPPLIES	4	46,040	45,443	2,811.72
5090	MISCELLANEOUS WHOLESALERS	82	2,112,299	997,846	57,253.98
5092	PETROLEUM AND PETROLEUM PRODUCTS	3	97,758	78,674	4,790.96
WHSL	TOT. WHOLESALE TRADE	112	2,874,405	1,263,980	73,520.62



* MONTHLY * * EDITED *

BUSINESS ACTIVITY REPORTED IN APRIL, 1997

LOCATION : 29-000 SANDOVAL COUNTY

SIC CODE		NO. TAX RETURNS	TOTAL REPORTED GROSS RECEIPTS	TAXABLE GROSS RECEIPTS	REPORTED TAX DUE
5200 5251	BUILDING MATERIALS HARDWARE STORES	5	175,077	48,127	2,971.35
5300	GENERAL MERCHANDISE, EXCEPT DEPARTMENT STORES	27	649,921	461,603	28,069.32
5310	DEPARTMENT STORES	4	1,206,495	1,199,853	74,232.98
5400	RETAIL FOOD STORES	21	4,532,077	4,266,516	263,467.22
5540	GASOLINE SERVICE STATIONS	9	220, 126	192,714	11,837.77
5599	MISCELLANEOUS VEHICLE AND AUTO ACCESSORY DEALERS	10	442.055	382,891	23,611.91
5600	APPAREL AND ACCESSORY STORES	14	544,529	505,429	28,492.10
5700	FURNITURE, HOME FURNISHINGS AND APPLIANCE STORES	9	329,718	131,996	7,797.58
5800	EATING AND DRINKING PLACES	45	2,040,546	2,028,990	124,410.09
5813	LIQUOR DISPENSERS - BY THE DRINK	16	610,642	603,283	36,984.59
5910	DRUG AND PROPRIETARY STORES	3	5,372,751	1,266,913	78,390.27
5920	PACKAGE LIQUOR STORES				
5990	MISCELLANEOUS RETAILERS	240	72,514,096	4,255,854	259,219.62
RETL	TOT. RETAIL TRADE	407	88,793,432	15,448,938	945,917.86
6000	BANKS	12	214,343	163,846	10,091.38
6100	CREDIT AGENCIES, EXCEPT BANKS AND S-AND-L ASSOC.	6	54,610	54,457	3,332.17
6200	SECUTY. AND COMDTY. BROKERS, DELRS., EXCGS., SERV.		10,219	10,219	631.97
6300	INSURANCE AGENTS, CARRIERS, BROKERS AND SERVICES	3	116,131	10,219 18,560	1,148.42
6510	REAL EST. OPER-LESR-AGT., ETC., AND TITLE ABSTRACT	49	1,221,031	1,078,385	63,619.60
6550	REAL ESTATE SUBDIVIDERS AND DEVELOPERS	4	3,256,483	3,256,483 5,801	201,164.95
6700	HOLDING AND OTHER INVESTMENT COMPANIES	3	20,261		360.69
FIRE	TOT. FINANCE, INSURANCE AND REAL ESTATE	80	4,893,079	4,587,751	280,349.18
7000	HOTELS, MOTELS, TRAILER PARKS AND OTHER LODGING	15	260,813	256,988	15,841.69
7200	PERSONAL SERVICES	129	502,155	489,150	30,081.60
7300	MISCELLANEOUS BUSINESS SERVICES	140	5,439,631	2,831,647	171,937.11
7391	COMMERCIAL RESEARCH AND DEVELOPMENT LABORATORIES	140	5,405,051	2,001,047	171,937.11
7500	AUTOMOBILE RENTAL, REPAIR AND OTHER SERVICES	48	242,538	209,976	12,839.64
7600	MISCELLANEOUS REPAIR SERVICES	25	268,374	122,362	7,342.17
7800	MOTION PICTURE THEATERS AND PRODUCTION	5	40,294	31,581	
7900	AMUSEMENT AND RECREATION SERVICES	•	40,204	01,001	1,004.20
8010	PHYSICIANS, DENTISTS AND OTHERS	22	329,567	325,567	20,135,41
8060	HOSPITALS AND OTHER HEALTH SERVICES	14	232,705	171,489	10,507.00
8100	LEGAL SERVICES	14	116,958	116,683	7,185.08
8200	EDUCATIONAL SERVICES	13	140,329	110,286	6,778.00
8600	NONPROFIT MEMBERSHIP ORGANIZATIONS	5	81,693	11,860	733.82
8900	MISCELLANEOUS SERVICES	237	3,751,738	2,148,707	127,570.09
8910	ENGINEERING AND ARCHITECTURAL SERVICES	10	101,461	100,699	6,129.50
SERV	TOT. SERVICES	683	11,661,532	7,055,570	426,970.93
9100				,,,,,,,,,,,,,,,,,,,,,,,,,,,,,,,,,,,,,,,	420,010.00

9100 FEDERAL GOVERNMENT - ALL OTHER 9393 LOCAL GOVERNMENT - MUNICIPALITIES

RUN DATE: 05/12/97 RUN NUMBER: 910.00

PAGE 57

PAGE 58 RUN DATE: 05/12/97 RUN NUMBER: 910.00

* MONTHLY * * EDITED *

BUSINESS ACTIVITY REPORTED IN APRIL, 1997

LOCATION : 29-000 SANDOVAL COUNTY

SIC CODE		NO. TAX RETURNS	TOTAL REPORTED GROSS RECEIPTS	TAXABLE GROSS RECEIPTS	REPORTED TAX DUE
GOVT	TOT. GOVERNMENT				
9999	NONCLASSIFIABLE ESTABLISHMENTS - (SERVICES)				
тот-	TOTAL FOR ALL INDUSTRIES IN THIS LOCATION	1,837	150,4 52 ,663	54,374,070	3,256,487.59
TEL-	INTERSTATE TELECOMMUNICATIONS	89	401,657	401,275	17,054.14

TAXATION AND REVENUE DEPARTMENT STATE OF NEW MEXICO COMBINED REVENUE SYSTEM ANALYSIS OF GROSS RECEIPTS TAX BY STANDARD INDUSTRIAL CLASSIFICATION

* MONTHLY * * EDITED *

BUSINESS ACTIVITY REPORTED IN APRIL, 1997

LOCATION : 16-000 SAN JUAN COUNTY

SIC CODE		NO. TAX RETURNS	TOTAL REPORTED GROSS RECEIPTS	TAXABLE GROSS RECEIPTS	REPORTED TAX DUE
0100 0700 AGR I	AGRICULTURAL PRODUCTION AGRICULTURAL SERVICES TOT. AGRICULTURE	6	103,292	99,032	5,781.75
1200 1310	COAL CRUDE PETROL., NATURAL GAS, NATURAL GAS LIQUIDS		,	00,002	5,781.75
1381 1389 MINE	OIL AND GAS WELL DRILLING OIL AND GAS FIELD SERVICES, EXCEPT DRILLING TOT. MINING	5 74 82	984,516 10,867,677 45,254,274	382,854 9,385,257 43,159,545	21,698.67 539,651.16
1500	GENERAL BUILDING CONTRACTORS	122	5,208,739	3,977,865	2,439,617.98 230,511.18
1610 1620 1700	HIGHWAY CONTRACTORS NON-BUILDING HEAVY CONTRACTORS, EXCEPT HIGHWAY SPECIAL TRADE CONTRACTORS	158	7,895,434	5,618,962	320,657.28
CONS	TOT. CONTRACT CONSTRUCTION	293	13,925,426	10,323,003	592,736.22
2000 2300 2400	FOOD AND KINDRED PRODUCTS, EXCEPT MEAT PRODUCTS APPAREL AND TEXTILE MILL PRODUCTS LUMBER, WOOD AND PAPER PRODUCTS	8	785,516	140,757	8,202.65
2700 2800	PRINTING AND PUBLISHING CHEMICALS AND ALLIED PRODUCTS	8	113,252 503,657	82,337 401,349	4,693.68 23,830.54
2900 3200 3400	PETROLEUM REFINING AND RELATED INDUSTRIES STONE, CLAY, GLASS, AND CONCRETE PRODUCTS	12 5	3,320,505 328,210	1,989,619 132,519	116,052.13 7,825.73
3400 3500 3600	PRIMARY METAL INDUST., FABRICATED METAL PRODUCTS MACHINERY, EXCEPT ELECTRICAL ELECTRICAL MACHINERY,EQUIPMENT AND SUPPLIES	9	46,082 41,845	33,683	1,960.70
3670 3700	ELECTRONIC COMPONENTS AND ACCESSORIES TRANSPORTATION EQUIPMENT	3	41,843	41,845 13,115	2,488.14 789.07
3900 MFG-	MISCELLANEOUS MANUFACTURING TOT. MANUFACTURING	31 93	757,973 6,545,641	271,043 3,355,798	15,721.27 196,382.35
4100 4200	LOCAL AND HIGHWAY PASSENGER TRANSPORTATION MOTOR FREIGHT TRANS., WAREHOUSING, TRANS. SERVICES	41	2,067,290	1,030,821	58,501.49
4500 4600 4810	AIR TRANSPORTATION PIPELINE TRANSPORTATION	3	283,496	96,865	5,737.56
4810 4830 4900	TELEPHONE AND TELEGRAPH COMMUNICATIONS RADIO AND TELEVISION BROADCASTING ELECTRIC WATER AND SANITARY SERVICE UTILITIES	95 13	2,349,760 1,022,651	2,348,574 897,753	137,801.01 51,089.88
4920 TCU-	GAS UTILITIES TOT. TRANSPORTATION, COMMUNICATIONS AND UTILITIES	162	1,863,156 8,380,745	1,648,085 6,548,931	96,660.98 379,732.95
5010 5020	MOTOR VEHICLES AND AUTOMOTIVE EQUIPMENT DRUGS, CHEMICALS AND ALLIED PRODUCTS	5 12	500,821 442,596	264,303	15,692.99
5040	GROCERIES AND RELATED PRODUCTS	12	471,738	269,580 154,389	15,569.57 9,344.32

PAGE 59 RUN DATE: 05/12/97 RUN NUMBER: 910.00

PAGE 60 RUN DATE: 05/12/97 RUN NUMBER: 910.00

* MONTHLY * * EDITED *

BUSINESS ACTIVITY REPORTED IN APRIL, 1997

LOCATION : 16-000 SAN JUAN COUNTY

SIC		NO. TAX	TOTAL REPORTED	TAXABLE	REPORTED
CODE		RETURNS	GROSS RECEIPTS	GROSS RECEIPTS	TAX DUE
FOCO	FUEDTRAN COORS AND HOUSEHOLD ADDI TANGES	4	1 500 400	284 000	10 800 40
5060	ELECTRICAL GOODS AND HOUSEHOLD APPLIANCES	4	1,590,420	284,000	16,862.49
5070	HARDWARE, PLUMBING AND HEATING EQUIP. AND SUPPLIES	10	951,887	339,354	20,131.87
5080	MACHINERY, EQUIPMENT AND SUPPLIES	31	4,508,999	3,225,392	190,604.80
5090	MISCELLANEOUS WHOLESALERS	114	37,775,651	1,057,511	62,796.53
5092	PETROLEUM AND PETROLEUM PRODUCTS	10	2,534,962	1,456,854	87,726.72
WHSL	TOT. WHOLESALE TRADE	198	1,590,420 951,887 4,508,999 37,775,651 2,534,962 48,777,074	7,051,383	418,729.29
5200	BUILDING MATERIALS	15	2,505,840	1,059,127	63,300.80
5251	HARDWARE STORES	10	669,585	336,207	19,940.12
5300	GENERAL MERCHANDISE, EXCEPT DEPARTMENT STORES	25	923,294	700 407	40,004 04
5310	DEPARTMENT STORES	10	4,612,204	4,510,087	267,785.41
5400	RETAIL FOOD STORES	53	11,520,010	9,255,614	551,645.48
5510	MOTOR VEHICLE DEALERS	13	1,494,116	738,859	43,712.68
5540		10	299,878	203,565	11,863.86
	GASOLINE SERVICE STATIONS			1,571,896	
5592	MOBILE HOME DEALERS	10	2,645,373	1,571,896	92,855.16
5599	MISCELLANEOUS VEHICLE AND AUTO ACCESSORY DEALERS	19	2,223,096	1,830,137	108,351.17
5600	APPAREL AND ACCESSORY STORES	41	1,563,747	1,529,313	90,804.79
5700	FURNITURE, HOME FURNISHINGS AND APPLIANCE STORES	26	819,894	759,584	45,140.19
5800	EATING AND DRINKING PLACES	69	3,268,108	3,135,866	186,326.16
5813	LIQUOR DISPENSERS - BY THE DRINK	17	795,834	795,834	47,034.43
5910	DRUG AND PROPRIETARY STORES	5	1,436,008	1,120,386	66,774.58
5990	MISCELLANEOUS RETAILERS	396	19,963,495	17,180,821	1,016,937.12
RETL	TOT. RETAIL TRADE	719	54,740,482	17,180,821 44,759,795	2,655,763.29
6000	BANKS	9	438,725	314,239	18,662.35
6100	CREDIT AGENCIES, EXCEPT BANKS AND S-AND-L ASSOC.	-	,		,
6120	SAVINGS AND LOAN ASSOCIATIONS				
6200	SECUTY. AND COMDTY. BROKERS, DELRS., EXCGS., SERV.	6	74,714	74,714	4,435.64
6300	INSURANCE AGENTS, CARRIERS, BROKERS AND SERVICES	7	31,988	21 089	1,877.80
		47	2,796,919	31,988 415,396	24,420.63
6510	REAL EST. OPER-LESR-AGT., ETC., AND TITLE ABSTRACT	47		4 15, 396	24,420.63
6550	REAL ESTATE SUBDIVIDERS AND DEVELOPERS	5	20,447	35,898-	1,943.42-
6700	HOLDING AND OTHER INVESTMENT COMPANIES				
FIRE	TOT. FINANCE, INSURANCE AND REAL ESTATE	78	3,915,122	1,315,692	78,046.09
7000	HOTELS, MOTELS, TRAILER PARKS AND OTHER LODGING	27	795,437	791,250	47,022.16
7200	PERSONAL SERVICES	136	792,323	775,102	45,937.44
7300	MISCELLANEOUS BUSINESS SERVICES	141	4,542,328	3,349,304	196,980.84
7500	MISCELLANEOUS BUSINESS SERVICES AUTOMOBILE RENTAL, REPAIR AND OTHER SERVICES	57	3,108,000	830,020	
7600	MISCELLANEOUS REPAIR SERVICES	90	2,998,041	1,472,422	86,075.66
7800	MOTION PICTURE THEATERS AND PRODUCTION		2,000,041	.,	00,0000
7900	AMUSEMENT AND RECREATION SERVICES	34	155,812	155,000	9,109.69
		73	2,437,630	2,414,311	
8010	PHYSICIANS, DENTISTS AND OTHERS		2,437,630		
8060	HOSPITALS AND OTHER HEALTH SERVICES	27	2,544,484	2,180,693 509,562	129,290.59
8100	LEGAL SERVICES	26	515,922	509,562	30,255.24



TAXATION AND REVENUE DEPARTMENT STATE OF NEW MEXICO COMBINED REVENUE SYSTEM ANALYSIS OF GROSS RECEIPTS TAX BY STANDARD INDUSTRIAL CLASSIFICATION

_

PAGE 61 RUN DATE: 05/12/97 RUN NUMBER: 910.00

* MONTHLY * * EDITED *

BUSINESS ACTIVITY REPORTED IN APRIL, 1997

LOCATION : 16-000 SAN JUAN COUNTY

SIC CODE		NO. TAX RETURNS	TOTAL REPORTED GROSS RECEIPTS	TAXABLE GROSS RECEIPTS	REPORTED TAX DUE
8200 8600	EDUCATIONAL SERVICES NONPROFIT MEMBERSHIP ORGANIZATIONS	12	270,748	269,716	16,014.40
8900	MISCELLANEOUS SERVICES	293	6,469,111	5,213,634	302,968.93
8910	ENGINEERING AND ARCHITECTURAL SERVICES	20	335,370	313,041	18,080.88
SERV	TOT. SERVICES	940	25,310,903	18,618,486	1,094,884.46
9282	STATE GOVERNMENT - EDUCATIONAL INSTITUTIONS	13	15,032	15,032	845.51
9393	LOCAL GOVERNMENT - MUNICIPALITIES	3	3,915,308	3,168,055	183,141.15
GOVT	TOT. GOVERNMENT	16	3,930,340	3,183,087	183,986.66
9999	NONCLASSIFIABLE ESTABLISHMENTS - (SERVICES)	3	5,398	4,659	276.65
тот-	TOTAL FOR ALL INDUSTRIES IN THIS LOCATION	2,590	210,888,696	138,419,411	8,045,937.69
TEL-	INTERSTATE TELECOMMUNICATIONS	87	890,701	877,925	37,311.80

TAXATION AND REVENUE DEPARTMENT STATE OF NEW MEXICO COMBINED REVENUE SYSTEM * MONTHLY * ANALYSIS OF GROSS RECEIPTS TAX BY STANDARD INDUSTRIAL CLASSIFICATION

* EDITED *

BUSINESS ACTIVITY REPORTED IN APRIL, 1997

LOCATION : 12-000 SAN MIGUEL COUNTY

SIC CODE		NO. TAX RETURNS	TOTAL REPORTED GROSS RECEIPTS	TAXABLE GROSS RECEIPTS	REPORTED TAX DUE
0700 0800 AGRI	AGRICULTURAL SERVICES FORESTRY AND FISHERIES TOT. AGRICULTURE				
1500 1610 1620	GENERAL BUILDING CONTRACTORS HIGHWAY CONTRACTORS	35	865,270	833,805	50,688.43
1700 CONS	NON-BUILDING HEAVY CONTRACTORS, EXCEPT HIGHWAY SPECIAL TRADE CONTRACTORS TOT. CONTRACT CONSTRUCTION	77 117	919,255 1,956,365	768,708 1,768,751	48,171.61 109,449.20
2000 2400 2700 2800 3400 3600	FOOD AND KINDRED PRODUCTS, EXCEPT MEAT PRODUCTS LUMBER, WOOD AND PAPER PRODUCTS PRINTING AND PUBLISHING CHEMICALS AND ALLIED PRODUCTS PRIMARY METAL INDUST., FABRICATED METAL PRODUCTS ELECTRICAL MACHINERY, EQUIPMENT AND SUPPLIES	4 3	66,557 71,626	12,525 71,626	742.13 4,566.12
3700 3900 MFG-	TRANSPORTATION EQUIPMENT MISCELLANEOUS MANUFACTURING TOT. MANUFACTURING	16 31	806,675 1,322,733	19,612 143,843	1,239.00 9,070.67
4100 4200 4810 4830 4900 TCU-	LOCAL AND HIGHWAY PASSENGER TRANSPORTATION MOTOR FREIGHT TRANS., WAREHOUSING, TRANS. SERVICES TELEPHONE AND TELEGRAPH COMMUNICATIONS RADIO AND TELEVISION BROADCASTING ELECTRIC WATER AND SANITARY SERVICE UTILITIES TOT. TRANSPORTATION, COMMUNICATIONS AND UTILITIES	7 7 57 9 13 93	38,392 16,906 638,498 192,027 1,580,177 2,466,000	38,392 16,906 629,067 188,986 1,157,984 2,031,336	2,320.89 990.18 38,802.86 12,047.85 71,695.43 125,857.21
5020 5040 5070 5080 5090 5092 WHSL	DRUGS, CHEMICALS AND ALLIED PRODUCTS GROCERIES AND RELATED PRODUCTS HARDWARE, PLUMBING AND HEATING EQUIP. AND SUPPLIES MACHINERY, EQUIPMENT AND SUPPLIES MISCELLANEOUS WHOLESALERS PETROLEUM AND PETROLEUM PRODUCTS TOT. WHOLESALE TRADE	15 5 34 3 62	898,673 62,663 262,736 308,800 1,539,045	96,340 30,308 30,741 182,976 345,656	5,739.32 1,931.67 1,968.14 11,548.72 21,523.88
5200 5251 5300 5310 5400 5510 5540 5592	BUILDING MATERIALS HARDWARE STORES GENERAL MERCHANDISE, EXCEPT DEPARTMENT STORES DEPARTMENT STORES RETAIL FOOD STORES MOTOR VEHICLE DEALERS GASOLINE SERVICE STATIONS MOBILE HOME DEALERS	10 6 32 11	70,125 165,991 2,793,085 360,611	69,991 158,097 2,184,970 204,156	4,412.59 10,078.71 139,152.74 12,982.05

PAGE 63 RUN DATE: 05/12/97 RUN NUMBER: 910.00

* MONTHLY * * EDITED *

BUSINESS ACTIVITY REPORTED IN APRIL, 1997

LOCATION : 12-000 SAN MIGUEL COUNTY

SIC		NO. TAX	TOTAL REPORTED	TAXABLE	REPORTED
CODE		RETURNS	GROSS RECEIPTS	GROSS RECEIPTS	TAX DUE
5599 5600 5700 5800	MISCELLANEOUS VEHICLE AND AUTO ACCESSORY DEALERS APPAREL AND ACCESSORY STORES FURNITURE, HOME FURNISHINGS AND APPLIANCE STORES EATING AND DRINKING PLACES	5 4 9 31	151,379 57,691 219,376 677,964	116,407 57,691 215,049 561,043	7,420.94 3,677.83 13,700.12 35,766.51
5813 5910 5920	LIQUOR DISPENSERS - BY THE DRINK DRUG AND PROPRIETARY STORES PACKAGE LIQUOR STORES	16	350,865	344,412	21,604.93
5990 RETL	MISCELLANEOUS RETAILERS TOT. RETAIL TRADE	100 232	3,109,862 9,324,331	2,762,806 7,725,529	175,856.97 491,648.66
6000 6100 6200	BANKS CREDIT AGENCIES, EXCEPT BANKS AND S-AND-L ASSOC. SECUTY. AND COMDTY. BROKERS, DELRS., EXCGS., SERV.	3	121,850	76,428	4,872.26
6300 6510 6550	INSURANCE AGENTS, CARRIERS, BROKERS AND SERVICES REAL EST. OPER-LESR-AGT., ETC., AND TITLE ABSTRACT REAL ESTATE SUBDIVIDERS AND DEVELOPERS	5 10	44,016 50,628	10,074 35,528	638.26 2,164.06
6700 FIRE	HOLDING AND OTHER INVESTMENT COMPANIES TOT. FINANCE, INSURANCE AND REAL ESTATE	3 25	318,477 544,480	278,701 404,746	17,764.47 25,672.44
7000 7200	HOTELS, MOTELS, TRAILER PARKS AND OTHER LODGING PERSONAL SERVICES	18 39	236,105 192,666	233,298 171,627	14,630.05 10,926.41
7300 7500 7600	MISCELLANEOUS BUSINESS SERVICES AUTOMOBILE RENTAL, REPAIR AND OTHER SERVICES	42 23	668,953 188,204	332,839 175,208	21,051.55
7800 7800 7900	MISCELLANEOUS REPAIR SERVICES MOTION PICTURE THEATERS AND PRODUCTION AMUSEMENT AND RECREATION SERVICES	5	17,058 45,870	13,390 45,870	853.05
8010 8060	PHYSICIANS, DENTISTS AND OTHERS HOSPITALS AND OTHER HEALTH SERVICES	19 9	415,175 472,921	45,870 415,087 428,572	2,924.19 26,461.81 27,321.45
8100 8200 8600	LEGAL SERVICES EDUCATIONAL SERVICES NONPROFIT MEMBERSHIP ORGANIZATIONS	15 6	121,397 47,113	121,397 28,625	7,711.70 1,824.81
8900 8910	MISCELLANEOUS SERVICES ENGINEERING AND ARCHITECTURAL SERVICES	122	936,924	557,314	35,151.62
SERV	TOT. SERVICES	306	3,436,322	2,588,008	163,923.32
9999	NONCLASSIFIABLE ESTABLISHMENTS - (SERVICES)				
TOT-	TOTAL FOR ALL INDUSTRIES IN THIS LOCATION	870	20,650,023	15,015,709	947,645.20
TEL-	INTERSTATE TELECOMMUNICATIONS	48	138,282	138,163	5,871.94

_

PAGE 64 RUN DATE: 05/12/97 RUN NUMBER: 910.00

* MONTHLY * * EDITED *

BUSINESS ACTIVITY REPORTED IN APRIL, 1997

LOCATION : 01-000 SANTA FE COUNTY

SIC CODE		NO. TAX RETURNS	TOTAL REPORTED GROSS RECEIPTS	TAXABLE GROSS RECEIPTS	REPORTED TAX DUE
0100 0700	AGRICULTURAL PRODUCTION AGRICULTURAL SERVICES				
AGRI	TOT. AGRICULTURE	23	436,542	432,266	26,350.02
1500	GENERAL BUILDING CONTRACTORS	288	14,095,575	12, 180, 134	729,896.09
1610	HIGHWAY CONTRACTORS	4	713,110	610,180	35,790.91
1620 1700	NON-BUILDING HEAVY CONTRACTORS, EXCEPT HIGHWAY SPECIAL TRADE CONTRACTORS	23 376	1,654,495 10,934,768	1,514,616 5,523,182	91,987.42 333,748.35
CONS	TOT. CONTRACT CONSTRUCTION	691	27,397,948	19,828,111	1,191,422.77
		_			
2000	FOOD AND KINDRED PRODUCTS, EXCEPT MEAT PRODUCTS	5 10	1,832,622	146,756	9,098.51
2300 2400	APPAREL AND TEXTILE MILL PRODUCTS LUMBER, WOOD AND PAPER PRODUCTS	24	522,173 224,866	31,333- 10,515	1,967.67- 468.84
2700	PRINTING AND PUBLISHING	24	1,186,816	966,467	60,372.55
2800	CHEMICALS AND ALLIED PRODUCTS	20	1,100,010	300,407	00,072.00
2900	PETROLEUM REFINING AND RELATED INDUSTRIES				
3200	STONE, CLAY, GLASS, AND CONCRETE PRODUCTS	12	1,448,904	236,530	13,868.11
3400	PRIMARY METAL INDUST., FABRICATED METAL PRODUCTS	6	64,104	2,645	155.12
3600	ELECTRICAL MACHINERY, EQUIPMENT AND SUPPLIES	4	121,960	121,960	7,613.66
3700	TRANSPORTATION EQUIPMENT				
3800	PROF., SCIENTIF., OPTIC., OTHER PRECIS. INSTRUMTS.	4	16,854	12,578	786.15
3900 MFG-	MISCELLANEOUS MANUFACTURING TOT. MANUFACTURING	103 193	2,104,251 8,034,475	784,870	48,003.47
MPG-	TOT. MANUFACTORING	193	8,034,475	2,620,597	161,431.74
4000	RAILROAD TRANSPORTATION				
4100	LOCAL AND HIGHWAY PASSENGER TRANSPORTATION	. –			
4200 4500	MOTOR FREIGHT TRANS., WAREHOUSING, TRANS. SERVICES	15 6	144,491 70,927	108,130	6,709.09
4500	AIR TRANSPORTATION TELEPHONE AND TELEGRAPH COMMUNICATIONS	81	5,520,127	53,944 5,344,303	3,173.30 328,792.47
4830	RADIO AND TELEVISION BROADCASTING	7	689,951	661,137	40,857.02
4900	ELECTRIC WATER AND SANITARY SERVICE UTILITIES	14	6,732,054	5,703,065	346,781.39
4920	GAS UTILITIES	4	2,632,957	2,257,987	138,130.98
TCU-	TOT. TRANSPORTATION, COMMUNICATIONS AND UTILITIES	131	15,818,132	14,151,214	865,859.83
5010	MOTOR VEHICLES AND AUTOMOTIVE EQUIPMENT				
5020	DRUGS, CHEMICALS AND ALLIED PRODUCTS				
5040	GROCERIES AND RELATED PRODUCTS	22	981,845	236,794	14,782.46
5060	ELECTRICAL GOODS AND HOUSEHOLD APPLIANCES	4	658,031	203, 167	12,697.95
5070	HARDWARE, PLUMBING AND HEATING EQUIP. AND SUPPLIES	9	4,360,086	330,089	20,350.47
5080	MACHINERY, EQUIPMENT AND SUPPLIES	14	1,656,995	888,346	55,516.74
5090	MISCELLANEOUS WHOLESALERS	172	17,580,776	868,224	53,780.14
5092	PETROLEUM AND PETROLEUM PRODUCTS	4	559,187	338,815	20,969.41
WHSL	TOT. WHOLESALE TRADE	229	25,991,272	2,916,582	181,287.03



TAXATION AND REVENUE DEPARTMENT STATE OF NEW MEXICO COMBINED REVENUE SYSTEM ANALYSIS OF GROSS RECEIPTS TAX BY STANDARD INDUSTRIAL CLASSIFICATION

PAGE 65 RUN DATE: 05/12/97 RUN NUMBER: 910.00

* MONTHLY * * EDITED *

BUSINESS ACTIVITY REPORTED IN APRIL, 1997

LOCATION : 01-000 SANTA FE COUNTY

SIC CODE		NO. TAX RETURNS	TOTAL REPORTED GROSS RECEIPTS	TAXABLE GROSS RECEIPTS	REPORTED TAX DUE
5200	BUILDING MATERIALS	9	3,977,277	2,234,476	138,678.42
5251	HARDWARE STORES	7	592,887	255,048	15,940.49
5300	GENERAL MERCHANDISE, EXCEPT DEPARTMENT STORES	29	2 087 333	1,919,068	115,755.72
5310	DEPARTMENT STORES	10	2,087,333 5,165,140 11,358,769	5,029,689	
5400	RETAIL FOOD STORES	35	5,165,140 11,358,769 2,119,673 183,027 1,102,548 1,741,393	5,029,689	314,331.31
5510	MOTOR VEHICLE DEALERS		11,358,789	10,738,662 1,476,593 169,574	669,006.29
5540		14	2,119,673	1,476,593	92,264.83
5592	GASOLINE SERVICE STATIONS	11	183,027	169,574	10,359.61
	MOBILE HOME DEALERS	.5	1,102,548	1,086,203	66,239.41
5599	MISCELLANEOUS VEHICLE AND AUTO ACCESSORY DEALERS	15	1,741,393	1,518,439 4,802,374	94,939.85
5600	APPAREL AND ACCESSORY STORES	101	5,227,837	4,802,374	297,241.28
5700	FURNITURE, HOME FURNISHINGS AND APPLIANCE STORES	31	2,289,067	1,948,455	121,640.06
5800	EATING AND DRINKING PLACES	186	15,445,534	4,802,374 1,948,455 15,005,919 1,181,770 1,979,537 456,816 23,888,206	924,473.97
5813	LIQUOR DISPENSERS - BY THE DRINK	15	1,187,776	1,181,770	73,829.29
5910	DRUG AND PROPRIETARY STORES	3	2,126,241	1,979,537	123,721.05
5920	PACKAGE LIQUOR STORES	6	468,495	456,816	28,266.07
5990	MISCELLANEOUS RETAILERS	806	33.399.278	23,888,206	1,488,796.44
RETL	FURNITURE, HOME FURNISHINGS AND APPLIANCE STORES EATING AND DRINKING PLACES LIQUOR DISPENSERS - BY THE DRINK DRUG AND PROPRIETARY STORES PACKAGE LIQUOR STORES MISCELLANEOUS RETAILERS TOT. RETAIL TRADE	1,283	88 472 274	23,888,206 73,690,829	4,575,484.09
	····	.,200	1,741,393 5,227,837 2,289,067 15,445,534 1,187,776 2,126,241 468,495 33,399,278 88,472,274	,0,000,020	4,575,404.05
6000	BANKS	12	854,455	657,764	41,118.33
6100	CREDIT AGENCIES, EXCEPT BANKS AND S-AND-L ASSOC.	10	180,697	657,764 7,457	456.73
6120	SAVINGS AND LOAN ASSOCIATIONS		100,007	7,437	430.73
6200		10	796,115	476 149	29,752.00
6300	SECUTY. AND COMDTY. BROKERS, DELRS., EXCGS., SERV. INSURANCE AGENTS, CARRIERS, BROKERS AND SERVICES	12		476,146	29,752.00
6510	REAL EST. OPER-LESR-AGT., ETC., AND TITLE ABSTRACT		164,676	149,886	9,256.79
6550		123	5,066,637	476,148 149,886 2,082,494	128,671.04
	REAL ESTATE SUBDIVIDERS AND DEVELOPERS	9	2,090,863	1,153,034	70,998.01
6700	HOLDING AND OTHER INVESTMENT COMPANIES				
FIRE	TOT. FINANCE, INSURANCE AND REAL ESTATE	186	9,442,714	4,567,381	282,770.73
7000	HOTELS, MOTELS, TRAILER PARKS AND OTHER LODGING	75	8 449 014	8,270,834	514,854.67
7200	PERSONAL SERVICES	371	8,449,014 2,543,539 9,581,495	2 138 685	132,800.61
7300	MISCELLANEOUS BUSINESS SERVICES	354	9 581 495	2,138,685 7,267,681	451,659.11
7391	COMMERCIAL RESEARCH AND DEVELOPMENT LABORATORIES	004	3,381,433	7,207,081	451,655.11
7500	AUTOMOBILE RENTAL, REPAIR AND OTHER SERVICES	92	0 000 744	1 000 007	
7600			2,236,744	1,992,007	123,081.80
7800	MISCELLANEOUS REPAIR SERVICES	39	3,741	73,584-	4,973.51-
	MOTION PICTURE THEATERS AND PRODUCTION				
7900	AMUSEMENT AND RECREATION SERVICES	14	2,209,463	2,202,632	128,096.48
8010	PHYSICIANS, DENTISTS AND OTHERS	173	5,333,439	5,206,074	324,516.77
8060	HOSPITALS AND OTHER HEALTH SERVICES	50	3,482,575	3,398,390	210,470.70
8100	LEGAL SERVICES	151	5,450,711	5,225,516 171,113	326,158.98
8200	EDUCATIONAL SERVICES	60	187,200	171,113	10,603.99
8600	NONPROFIT MEMBERSHIP ORGANIZATIONS	16	2,209,463 5,333,439 3,482,575 5,450,711 187,200 643,285 12,694,693	576.725	36,055,65
8900	MISCELLANEOUS SERVICES	829	12.694.693	576,725 7,593,126	466,744.63
8910	ENGINEERING AND ARCHITECTURAL SERVICES	57	1,141,795	885 885	55,008.63
SERV	TOT. SERVICES	2,286	1,141,795 53,990,343	885,885 44,874,528	2,776,293.71
02		2,200	50, 550, 545	44,0/4,020	2,110,293.11

REPORT N	NO. (080
----------	-------	-----

PAGE 66 RUN DATE: 05/12/97 RUN NUMBER: 910.00

* MONTHLY * * EDITED *

BUSINESS ACTIVITY REPORTED IN APRIL, 1997

LOCATION : 01-000 SANTA FE COUNTY

SIC CODE		NO. TAX RETURNS	TOTAL REPORTED GROSS RECEIPTS	TAXABLE GROSS RECEIPTS	REPORTED TAX DUE
9100 9393 GDVT	FEDERAL GOVERNMENT - ALL OTHER LOCAL GOVERNMENT - MUNICIPALITIES TOT. GOVERNMENT				
9999	NONCLASSIFIABLE ESTABLISHMENTS - (SERVICES)				
TOT-	TOTAL FOR ALL INDUSTRIES IN THIS LOCATION	5,039	229,766,946	163,204,167	10,068,274.89
TEL-	INTERSTATE TELECOMMUNICATIONS	63	1,484,884	1,483,262	63,038.61



TAXATION AND REVENUE DEPARTMENT STATE OF NEW MEXICO COMBINED REVENUE SYSTEM ANALYSIS OF GROSS RECEIPTS TAX BY STANDARD INDUSTRIAL CLASSIFICATION

* MONTHLY * * EDITED *

BUSINESS ACTIVITY REPORTED IN APRIL, 1997

LOCATION : 21-000 SIERRA COUNTY

SIC CODE		ND. TAX RETURNS	TOTAL REPORTED GROSS RECEIPTS	TAXABLE GROSS RECEIPTS	REPORTED TAX DUE
1500 1610 1620	GENERAL BUILDING CONTRACTORS HIGHWAY CONTRACTORS NON-BUILDING HEAVY CONTRACTORS, EXCEPT HIGHWAY	22	181,021	134,827	8,286.71
1700 C ONS	SPECIAL TRADE CONTRACTORS TOT. CONTRACT CONSTRUCTION	49 76	460,274 1,325,247	312,372 1,131,150	19,010.05 66,818.81
2700 3400 3600 3700	PRINTING AND PUBLISHING PRIMARY METAL INDUST., FABRICATED METAL PRODUCTS ELECTRICAL MACHINERY,EQUIPMENT AND SUPPLIES TRANSPORTATION EQUIPMENT				
3900	MISCELLANEOUS MANUFACTURING	4	6,325	4,811	276.64
MFG-	TOT. MANUFACTURING	10	27,522	26,008	1,666.07
4200 4500	MOTOR FREIGHT TRANS., WAREHOUSING, TRANS. SERVICES AIR TRANSPORTATION	4	16,048	15,798	961.20
4810 4830	TELEPHONE AND TELEGRAPH COMMUNICATIONS RADIO AND TELEVISION BROADCASTING	38	34,391	32,674	1,985.42
4900	ELECTRIC WATER AND SANITARY SERVICE UTILITIES	3	238,719	224,487	12 000 00
4920	GAS UTILITIES	3	209,341	182,836	12,908.00
тси-	TOT. TRANSPORTATION, COMMUNICATIONS AND UTILITIES	51	567,681	521,493	11,502.65 31,646.69
5040 5070 5080	GROCERIES AND RELATED PRODUCTS HARDWARE, PLUMBING AND HEATING EQUIP. AND SUPPLIES MACHINERY, EQUIPMENT AND SUPPLIES				
5090	MISCELLANEOUS WHOLESALERS	15	181,976	61,326	3,550.45
5092	PETROLEUM AND PETROLEUM PRODUCTS	5	129,857	92,182	6,029.79
WHSL	TOT. WHOLESALE TRADE	25	314,040	153,573	
5200			011,040	155,575	9,584.52
5300 5310	BUILDING MATERIALS GENERAL MERCHANDISE, EXCEPT DEPARTMENT STORES DEPARTMENT STORES	13	381,130	223,599	14,640.70
5400 5510	RETAIL FOOD STORES MOTOR VEHICLE DEALERS	10	1,482,554	1,320,867	86,366.71
5540 5592	GASOLINE SERVICE STATIONS MOBILE HOME DEALERS	4	21,719	21,719	1,364.84
5599 5600	MISCELLANEOUS VEHICLE AND AUTO ACCESSORY DEALERS	10	251,895	173,537	10,763.68
5700	FURNITURE, HOME FURNISHINGS AND APPLIANCE STORES	4	18,123	18,123	1,059.27
5800	EATING AND DRINKING PLACES	11	181,208	181,208	11,455.47
5813 5920	LIQUOR DISPENSERS - BY THE DRINK PACKAGE LIQUOR STORES	13	236,122	228,937	14,226.73
5990	MISCELLANEOUS RETAILERS	106	567,086	519,219	32,603.72



PAGE 68 RUN DATE: 05/12/97 RUN NUMBER: 910.00

* MONTHLY * * EDITED *

BUSINESS ACTIVITY REPORTED IN APRIL, 1997

LOCATION : 21-000 SIERRA COUNTY

SIC CODE		NO. TAX RETURNS	TOTAL REPORTED GROSS RECEIPTS	TAXABLE GROSS RECEIPTS	REPORTED TAX DUE
RETL	TOT. RETAIL TRADE	181	3,554,019	2,963,566	190,613.37
6000 6100 6200 6300 6510 6550 FIRE	BANKS CREDIT AGENCIES, EXCEPT BANKS AND S-AND-L ASSOC. SECUTY. AND COMDTY. BROKERS, DELRS., EXCGS., SERV. INSURANCE AGENTS, CARRIERS, BROKERS AND SERVICES REAL EST. OPER-LESR-AGT., ETC., AND TITLE ABSTRACT REAL ESTATE SUBDIVIDERS AND DEVELOPERS TOT. FINANCE, INSURANCE AND REAL ESTATE	3 9 19	4,385 34,815 115,395	4,385 34,810 115,389	282.20 2,095.07 7,315.87
7000 7200 7500 7500 7600 7900 8010 8060 8100 8200 8600 8600 8900 SERV	HOTELS, MOTELS, TRAILER PARKS AND OTHER LODGING PERSONAL SERVICES MISCELLANEOUS BUSINESS SERVICES AUTOMOBILE RENTAL, REPAIR AND OTHER SERVICES MISCELLANEOUS REPAIR SERVICES AMUSEMENT AND RECREATION SERVICES PHYSICIANS, DENTISTS AND OTHERS HOSPITALS AND OTHER HEALTH SERVICES LEGAL SERVICES EDUCATIONAL SERVICES NONPROFIT MEMBERSHIP ORGANIZATIONS MISCELLANEOUS SERVICES TOT. SERVICES	20 25 22 13 18 4 18 7 4 61 197	234,977 100,333 133,319 107,253 129,352 85,500 86,551 158,707 111,292 275,205 1,431,430	229,143 100,333 133,310 65,071 113,825 54,777 86,551 158,707 111,292 250,362 1,312,312	14,255.81 6,522.56 8,521.29 3,946.76 6,968.61 3,152.21 5,578.48 10,391.16 7,303.50 15,656.27 82,819.78
9100 9393 GOVT	FEDERAL GOVERNMENT - ALL OTHER LOCAL GOVERNMENT - MUNICIPALITIES TOT. GOVERNMENT	3	272,222	214,864	14,021.00
тот-	TOTAL FOR ALL INDUSTRIES IN THIS LOCATION	562	7,607,555	6,438,356	404,486.11
TEL-	INTERSTATE TELECOMMUNICATIONS	34	26,348	25,842	1,099.50

TAXATION AND REVENUE DEPARTMENT STATE OF NEW MEXICO COMBINED REVENUE SYSTEM ANALYSIS OF GROSS RECEIPTS TAX BY STANDARD INDUSTRIAL CLASSIFICATION

* MONTHLY * * EDITED *

BUSINESS ACTIVITY REPORTED IN APRIL, 1997

LOCATION : 2	5-000 SOCO	RRO COUNTY
--------------	------------	------------

SIC CODE		NO. TAX RETURNS	TOTAL REPORTED GROSS RECEIPTS	TAXABLE GROSS RECEIPTS	REPORTED TAX DUE
0100 0700 AGRI	AGRICULTURAL PRODUCTION AGRICULTURAL SERVICES TOT. AGRICULTURE	3	179,414	179,414	9,979.90
1389 MINE	OIL AND GAS FIELD SERVICES, EXCEPT DRILLING TOT. MINING				
1500 1610 1620	GENERAL BUILDING CONTRACTORS HIGHWAY CONTRACTORS NON-BUILDING HEAVY CONTRACTORS, EXCEPT HIGHWAY	23	263,413	255,405	14,613.24
1700 CONS	SPECIAL TRADE CONTRACTORS TOT. CONTRACT CONSTRUCTION	29 58	846,882 1,828,997	701,233 1,675,339	40,544.95 95,642.42
2400 2700	LUMBER, WOOD AND PAPER PRODUCTS PRINTING AND PUBLISHING	4	32,419	24,260	1,455.49
3400 3600 3700	PRIMARY METAL INDUST., FABRICATED METAL PRODUCTS ELECTRICAL MACHINERY,EQUIPMENT AND SUPPLIES TRANSPORTATION EQUIPMENT	4	7,541	4,921	295.13
3900 MFG-	MISCELLANEOUS MANUFACTURING TOT. MANUFACTURING	15 29	659,347 1,002,054	58,368 390,296	3,501 .71 22,237.10
4100 4200	LOCAL AND HIGHWAY PASSENGER TRANSPORTATION MOTOR FREIGHT TRANS., WAREHOUSING, TRANS. SERVICES		.,,	000,200	22,237.10
4810 4900 TCU-	TELEPHONE AND TELEGRAPH COMMUNICATIONS ELECTRIC WATER AND SANITARY SERVICE UTILITIES TOT. TRANSPORTATION, COMMUNICATIONS AND UTILITIES	54 7 66	297,729 1,048,189 1,358,179	294,992 684,709 991,962	17,371.60 39,478.18 57,570.43
5010 5020	MOTOR VEHICLES AND AUTOMOTIVE EQUIPMENT DRUGS, CHEMICALS AND ALLIED PRODUCTS	3	1,252	1,252	75.10
5040 5080 5090	GROCERIES AND RELATED PRODUCTS MACHINERY, EQUIPMENT AND SUPPLIES MISCELLANEOUS WHOLESALERS				
5092 WHSL	PETROLEUM AND PETROLEUM PRODUCTS TOT. WHOLESALE TRADE	20 29	321,528 445,203	186,006 237,758	11,159.39 14,264.53
5200 525 1	BUILDING MATERIALS HARDWARE STORES	_			14,204.30
5300 5310	GENERAL MERCHANDISE, EXCEPT DEPARTMENT STORES DEPARTMENT STORES	3 10	115,663 600,493	85,822 424,430	5,149.32 25,458.80
5400 5510	RETAIL FOOD STORES MOTOR VEHICLE DEALERS	11	1,333,485	1,124,156	67,233.42
5540 5599 5600	GASOLINE SERVICE STATIONS MISCELLANEOUS VEHICLE AND AUTO ACCESSORY DEALERS APPAREL AND ACCESSORY STORES	8	80,298	66,610	3,973.52
0000	STREE BOD ROOLSJURT STORES	4	1,261	1,261	75.64

PAGE 69 RUN DATE: 05/12/97 RUN NUMBER: 910.00

PAGE 70 RUN DATE: 05/12/97 RUN NUMBER: 910.00

* MONTHLY * * EDITED *

BUSINESS ACTIVITY REPORTED IN APRIL, 1997

LOCATION : 25-000 SOCORRO COUNTY

SIC CODE		NO. TAX RETURNS	TOTAL REPORTED GROSS RECEIPTS	TAXABLE GROSS RECEIPTS	REPORTED TAX DUE
5700	FURNITURE, HOME FURNISHINGS AND APPLIANCE STORES	3	14,410	13,985	812.18
5800	EATING AND DRINKING PLACES	20	608,571	330,878	19,414.84
5813 5910 5920	LIQUOR DISPENSERS - BY THE DRINK DRUG AND PROPRIETARY STORES PACKAGE LIQUOR STORES	8	190,943	190,811	11,448.66
5990	MISCELLANEOUS RETAILERS	58	308,536	248,499	14,728.11
RETL	TOT. RETAIL TRADE	135	3,599,715	2,716,135	162,026.62
6000 6100 6200 6300	BANKS CREDIT AGENCIES, EXCEPT BANKS AND S-AND-L ASSOC. SECUTY. AND COMDTY. BROKERS, DELRS., EXCGS., SERV. INSURANCE AGENTS, CARRIERS, BROKERS AND SERVICES	4	68,818	65,898	3,953.88
6510 6550 6700	REAL EST. OPER-LESR-AGT., ETC., AND TITLE ABSTRACT REAL ESTATE SUBDIVIDERS AND DEVELOPERS HOLDING AND OTHER INVESTMENT COMPANIES	9	53,441	53,425	3,055.94
FIRE	TOT. FINANCE, INSURANCE AND REAL ESTATE	18	132,464	125,629	7,388.16
7000	HOTELS, MOTELS, TRAILER PARKS AND OTHER LODGING	13	267,408	266,444	15,984.66
7200	PERSONAL SERVICES	15	15,815	15,815	945.70
7300	MISCELLANEOUS BUSINESS SERVICES	26	280, 115	169, 167	9,993,48
7500	AUTOMOBILE RENTAL, REPAIR AND OTHER SERVICES	15	91,763	86,416	5,177.54
7600	MISCELLANEOUS REPAIR SERVICES	7	57,699	53,388	3,116.93
7900	AMUSEMENT AND RECREATION SERVICES		0,,000		-,
8010	PHYSICIANS, DENTISTS AND OTHERS	9	226,712	223,163	13,020.02
	HOSPITALS AND OTHER HEALTH SERVICES	4	36,460	36,448	2,186.88
8060		4	28,601	28,601	1,716.09
8100 8200	LEGAL SERVICES EDUCATIONAL SERVICES NONPROFIT MEMBERSHIP ORGANIZATIONS	7	28,001	20,001	1,710.00
8600	MISCELLANEOUS SERVICES	76	651,585	596,236	34,445.40
8900 8910	ENGINEERING AND ARCHITECTURAL SERVICES	, 0	35,853	35,853	2,151.16
		177	1,780,431	1,599,952	94,043.11
SERV	TOT. SERVICES	177	1,700,401	1,000,002	04,040.11
9393 GOVT	LOCAL GOVERNMENT - MUNICIPALITIES Tot. Government				
9999	NONCLASSIFIABLE ESTABLISHMENTS - (SERVICES)				
тот-	TOTAL FOR ALL INDUSTRIES IN THIS LOCATION	520	10,641,165	8,198,119	480,066.87
TEL-	INTERSTATE TELECOMMUNICATIONS	46	104,532	103,539	4,400.42

* MONTHLY * * EDITED *

BUSINESS ACTIVITY REPORTED IN APRIL, 1997

LOCATION : 20-000 TAOS COUNTY

SIC CODE		NO. TAX RETURNS	TOTAL REPORTED GROSS RECEIPTS	TAXABLE GROSS RECEIPTS	REPORTED TAX DUE
0100 0700 AGRI	AGRICULTURAL PRODUCTION AGRICULTURAL SERVICES TOT. AGRICULTURE	3 4 7	74,950 10,007 84,956	639 9,935	40.33 621.87
1000 MINE	METAL MINING, EXCEPT COPPER, URANIUM, MOLYBDENUM TOT. MINING	I	84,956	10,573	662.20
1500 1610	GENERAL BUILDING CONTRACTORS HIGHWAY CONTRACTORS	102	1,734,180	1,399,172	91,035.12
1620 1700	NON-BUILDING HEAVY CONTRACTORS, EXCEPT HIGHWAY SPECIAL TRADE CONTRACTORS	121	1 000 704	700 054	
CONS	TOT. CONTRACT CONSTRUCTION	233	1,283,731 3,271,349	702,654 2,315,464	45,508.65 150,764.47
2000 2300	FOOD AND KINDRED PRODUCTS, EXCEPT MEAT PRODUCTS APPAREL AND TEXTILE MILL PRODUCTS	5	132,490	27,122	1 001 00
2400 2700	LUMBER, WOOD AND PAPER PRODUCTS PRINTING AND PUBLISHING	16 4	182,490 188,555 150,681	27,122 34,298 124,014	1,864.68 2,204.79
2900 3200	PETROLEUM REFINING AND RELATED INDUSTRIES STONE, CLAY, GLASS, AND CONCRETE PRODUCTS	5	35,223	15,284	8,522.14 991.10
3400 3600	PRIMARY METAL INDUST., FABRICATED METAL PRODUCTS ELECTRICAL MACHINERY,EQUIPMENT AND SUPPLIES	3 5	16,527 12,518	1,123	69.53 836.89
3700 3900	TRANSPORTATION EQUIPMENT MISCELLANEOUS MANUFACTURING	39	363,771	104,168	7,078.63
MFG-	TOT. MANUFACTURING	81	1,027,397	356,548	24,028.45
4100 4200 4500	LOCAL AND HIGHWAY PASSENGER TRANSPORTATION MOTOR FREIGHT TRANS., WAREHOUSING, TRANS. SERVICES AIR TRANSPORTATION	4	14,326	14,326	980.73
4810 4830	TELEPHONE AND TELEGRAPH COMMUNICATIONS RADIO AND TELEVISION BROADCASTING	91 7	925,984 155,681	920,029 135,318	60,618.18 9,111.64
4900 4920	ELECTRIC WATER AND SANITARY SERVICE UTILITIES GAS UTILITIES	8 5	1,582,194 559,160	1,491,833 498,566	95,753.98 32,814.52
TCU- 5010	TOT. TRANSPORTATION, COMMUNICATIONS AND UTILITIES	121	3,344,637	3,167,366	206,618.38
5010 5020 5040	DRUGS, CHEMICALS AND ALLIED PRODUCTS GROCERIES AND RELATED PRODUCTS	5	9.287	0.4	5.00
5070 5080	HARDWARE, PLUMBING AND HEATING EQUIP. AND SUPPLIES MACHINERY, EQUIPMENT AND SUPPLIES	5 4 5	9,287 5,318 1,318	81 2,414 905	5.60 165.78 62.22
5090 5092	MISCELLANEOUS WHOLESALERS PETROLEUM AND PETROLEUM PRODUCTS	52	575,275	9,598	581.88
WHSL	TOT. WHOLESALE TRADE	70	664,620	63,395	4,280.25
5200	BUILDING MATERIALS	17	832,070	535,870	36,377.40

PAGE 71 RUN DATE: 05/12/97 RUN NUMBER: 910.00

PAGE 72 RUN DATE: 05/12/97 RUN NUMBER: 910.00

* MONTHLY * * EDITED *

> BUSINESS ACTIVITY REPORTED IN APRIL, 1997

LOCATION : 20-000 TAOS COUNTY

SIC CODE		NO. TAX RETURNS	TOTAL REPORTED GROSS RECEIPTS	TAXABLE GROSS RECEIPTS	REPORTED TAX DUE
5251 5300	HARDWARE STORES		100 107	400,004	
5300	GENERAL MERCHANDISE, EXCEPT DEPARTMENT STORES	21 7	163,197	128,091	8,556.52
5400	DEPARTMENT STORES RETAIL FOOD STORES	•	291,202	267,992	18,422.42
5510	MOTOR VEHICLE DEALERS	30	3,993,716	3,598,160	246,819.09
5540	GASOLINE SERVICE STATIONS	4 12	203,416 968,366	132,051	9,078.47
5592	MOBILE HOME DEALERS	12	968,366	191,328	12,595.14
5599	MISCELLANEOUS VEHICLE AND AUTO ACCESSORY DEALERS				
5600	APPAREL AND ACCESSORY STORES	24	715,424	654,377	44,137.12
5700	FURNITURE, HOME FURNISHINGS AND APPLIANCE STORES	10	88,887	76,358	5,212.05
5800	EATING AND DRINKING PLACES	42	1,275,488	1,262,664	85,587.90
5813	LIQUOR DISPENSERS - BY THE DRINK	24	871,298	869,378	58,553.09
5910	DRUG AND PROPRIETARY STORES	27	071,200	000,070	38,333.03
5920	PACKAGE LIQUOR STORES				
5990	MISCELLANEOUS RETAILERS	292	7,217,947	6,079,931	413,457.82
RETL	TOT. RETAIL TRADE	490	16,886,724	14,015,709	953,452.54
			···,···,·		,
6000	BANKS	4	260,222	122,710	8,436.28
6100	CREDIT AGENCIES, EXCEPT BANKS AND S-AND-L ASSOC.				,
6200	SECUTY. AND COMDTY. BROKERS, DELRS., EXCGS., SERV.				
6300	INSURANCE AGENTS, CARRIERS, BROKERS AND SERVICES	7	153,790	34,893	2,390.87
6510	REAL EST. OPER-LESR-AGT., ETC., AND TITLE ABSTRACT	25	551,758	339,113	22,993.53
6550	REAL ESTATE SUBDIVIDERS AND DEVELOPERS				
6700	HOLDING AND OTHER INVESTMENT COMPANIES	*			
FIRE	TOT. FINANCE, INSURANCE AND REAL ESTATE	41	1,922,705	1,453,652	94,231.25
7000	HOTELS NOTELS TRATIER RADIO AND STUER LODGING		0 107 010		
7000 7200	HOTELS, MOTELS, TRAILER PARKS AND OTHER LODGING	85	2,407,940	2,375,763	161,016.32
7300	PERSONAL SERVICES MISCELLANEOUS BUSINESS SERVICES	64 55	436,182	429,555	28,575.42
7500	AUTOMOBILE RENTAL, REPAIR AND OTHER SERVICES	45	522,895	474,622	31,755.43
7600	MISCELLANEOUS REPAIR SERVICES	45	428,282 155,213	400,601 148,316	27,147.25
7900	AMUSEMENT AND RECREATION SERVICES	7	3,450,352	3,440,881	10,119.57 236,246.03
8010	PHYSICIANS, DENTISTS AND OTHERS	32	3,450,352	3,440,881 366,726	236,246.03
8060	HOSPITALS AND OTHER HEALTH SERVICES	12	402,598	402,598	27,599.22
8100	LEGAL SERVICES	23	223,221	217,520	14,694.41
8200	EDUCATIONAL SERVICES	20	73,538	30,421	2,091,45
8600	NONPROFIT MEMBERSHIP ORGANIZATIONS	5	89,684	89,684	6,161.64
8900	MISCELLANEOUS SERVICES	235	2,335,020	1,938,160	130,946.61
8910	ENGINEERING AND ARCHITECTURAL SERVICES	200	82,368	82,118	5,457.50
SERV	TOT. SERVICES	59Ó	10,976,066	10,396,966	706,675,31
	· · · · · · · · · · · · · · · · · · ·		,,	,	

9396 LOCAL GOVERNMENT - SPECIAL DISTRICTS AND OTHER GOVT TOT. GOVERNMENT



٠

TAXATION AND REVENUE DEPARTMENT STATE OF NEW MEXICO COMBINED REVENUE SYSTEM ANALYSIS OF GROSS RECEIPTS TAX BY STANDARD INDUSTRIAL CLASSIFICATION

PAGE 73 RUN DATE: 05/12/97 RUN NUMBER: 910.00

* MONTHLY * * EDITED *

BUSINESS ACTIVITY REPORTED IN APRIL, 1997

LOCATION : 20-000 TAOS COUNTY

SIC CODE		ND. TAX RETURNS	TOTAL REPORTED GROSS RECEIPTS	TAXABLE GROSS RECEIPTS	REPORTED TAX DUE
9999	NONCLASSIFIABLE ESTABLISHMENTS - (SERVICES)				
TOT-	TOTAL FOR ALL INDUSTRIES IN THIS LOCATION	1,639	38,210,163	31,795,536	2,141,720.07
TEL-	INTERSTATE TELECOMMUNICATIONS	78	251,317	251,069	10,670.45

TAXATION AND REVENUE DEPARTMENT STATE OF NEW MEXICO COMBINED REVENUE SYSTEM ANALYSIS OF GROSS RECEIPTS TAX BY STANDARD INDUSTRIAL CLASSIFICATION

PAGE 74 RUN DATE: 05/12/97 RUN NUMBER: 910.00

* MONTHLY * * EDITED *

LOCAT	ION : 22-000 TORRANCE COUNTY				
SIC CODE		ND. TAX RETURNS	TOTAL REPORTED GROSS RECEIPTS	TAXABLE GROSS RECEIPTS	REPORTED TAX DUE
0100 AGRI	AGRICULTURAL PRODUCTION TOT. AGRICULTURE				
1400 MINE	NONMETALLIC MINERALS, EXCEPT FUELS AND POTASH TOT. MINING				
1500 1620	GENERAL BUILDING CONTRACTORS NON-BUILDING HEAVY CONTRACTORS, EXCEPT HIGHWAY	43	806,825	440,728	26,073.76
1700 CONS	SPECIAL TRADE CONTRACTORS Tot. Contract construction	43 66	1,309,192	852,463	50,621.00
2010 2700	MEAT PACKING AND OTHER MEAT PRODUCTS PRINTING AND PUBLISHING	6	29,928	28,395	1,614.98
2900 3600	PETROLEUM REFINING AND RELATED INDUSTRIES ELECTRICAL MACHINERY, EQUIPMENT AND SUPPLIES	6	4,814	4,814	290.18
3700 3900	TRANSPORTATION EQUIPMENT MISCELLANEOUS MANUFACTURING	14	70,220	6,644	393.10
MFG-	TOT. MANUFACTURING	30	287,587	174,573	10,274.85
4100	LOCAL AND HIGHWAY PASSENGER TRANSPORTATION	5 5	128,378 122,666	128,378 29,009	7,297.80 1,720.99
4200 4810	MOTOR FREIGHT TRANS., WAREHOUSING, TRANS. SERVICES TELEPHONE AND TELEGRAPH COMMUNICATIONS	84	318,351	315,896	18,609.95
4900	ELECTRIC WATER AND SANITARY SERVICE UTILITIES	12	669,912	597,210	35,081.07
TCU-	TOT. TRANSPORTATION, COMMUNICATIONS AND UTILITIES	106	1,239,307	1,070,493	62,709.81
5040 5060 5080	GROCERIES AND RELATED PRODUCTS ELECTRICAL GOODS AND HOUSEHOLD APPLIANCES MACHINERY, EQUIPMENT AND SUPPLIES				
5080 5090 5092	MISCELLANEOUS WHOLESALERS PETROLEUM AND PETROLEUM PRODUCTS	17	52,602	31,713	1,810.43
WHSL	TOT. WHOLESALE TRADE	23	253,301	174,520	10,705.57
5200	BUILDING MATERIALS				
5251 5300 5310	HARDWARE STORES GENERAL MERCHANDISE, EXCEPT DEPARTMENT STORES DEPARTMENT STORES	15	216,556	119,629	7,391.36
5400 5510 5540	RETAIL FOOD STORES MOTOR VEHICLE DEALERS GASOLINE SERVICE STATIONS	3	736,677	642,213	40,138.33
5592 5599	MOBILE HOME DEALERS MISCELLANEOUS VEHICLE AND AUTO ACCESSORY DEALERS	7	48,585	32,833	2,028.28
5600	APPAREL AND ACCESSORY STORES				
5700 5800	FURNITURE, HOME FURNISHINGS AND APPLIANCE STORES EATING AND DRINKING PLACES	3 17	7,930 481,720	7,793 375,806	477.23 22,883.11
3300	EATING AND DETINITION FLAGES		401,120	5,0,000	,

TAXATION AND REVENUE DEPARTMENT STATE OF NEW MEXICO COMBINED REVENUE SYSTEM ANALYSIS OF GROSS RECEIPTS TAX BY STANDARD INDUSTRIAL CLASSIFICATION

* MONTHLY * * EDITED *

BUSINESS ACTIVITY REPORTED IN APRIL, 1997

LOCATION : 22-000 TORRANCE COUNTY

SIC CODE		NO. TAX RETURNS	TOTAL REPORTED GROSS RECEIPTS	TAXABLE GROSS RECEIPTS	REPORTED TAX DUE
5813 5990 RETL	LIQUOR DISPENSERS - BY THE DRINK MISCELLANEOUS RETAILERS TOT. RETAIL TRADE	3 94 151	143,224 1,041,768 3,305,383	139,858 726,918 2,621,054	8,151.25 43,251.24 160,052.88
6000 6100 6300	BANKS CREDIT AGENCIES, EXCEPT BANKS AND S-AND-L ASSOC. INSURANCE AGENTS, CARRIERS, BROKERS AND SERVICES	4	55,812	51,791	3,227.53
6510 FIRE	REAL EST. OPER-LESR-AGT., ETC., AND TITLE ABSTRACT TOT. FINANCE, INSURANCE AND REAL ESTATE	11 19	44,114 114,113	44,114 110,092	2,685.39 6,741.52
7000 7200 7300	HOTELS, MOTELS, TRAILER PARKS AND OTHER LODGING PERSONAL SERVICES MISCELLANEOUS BUSINESS SERVICES	8 9 27	135,297 33,176 669,808	135,297 33,176 611,909	8,452.64 2,065.75 34,986.43
7500 7600 7900	AUTOMOBILE RENTAL, REPAIR AND OTHER SERVICES MISCELLANEOUS REPAIR SERVICES AMUSEMENT AND RECREATION SERVICES	20	80,644 16,024	70,869	4,379.20 946.83
8010 8060 8100	PHYSICIANS, DENTISTS AND OTHERS HOSPITALS AND OTHER HEALTH SERVICES LEGAL SERVICES	3	16,422	16,422	934.00
8200 8900 8910	EDUCATIONAL SERVICES MISCELLANEOUS SERVICES ENGINEERING AND ARCHITECTURAL SERVICES	63	333,160	227,820	13,466.56
SERV	TOT. SERVICES	143	1,355,178	1,181,693	69,616.30
9999	NONCLASSIFIABLE ESTABLISHMENTS - (SERVICES)	4	139,113	115,616	6,855.17
тот-	TOTAL FOR ALL INDUSTRIES IN THIS LOCATION	545	8,336,765	6,606,892	395,003.97
TEL-	INTERSTATE TELECOMMUNICATIONS	81	65,824	65,731	2,793.60

PAGE 75 RUN DATE: 05/12/97 RUN NUMBER: 910.00

PAGE 76 RUN DATE: 05/12/97 RUN NUMBER: 910.00

* MONTHLY * * EDITED *

BUSINESS ACTIVITY REPORTED IN APRIL, 1997

LOCATION : 18-000 UNION COUNTY

SIC CODE		NO. TAX RETURNS	TOTAL REPORTED GROSS RECEIPTS	TAXABLE GROSS RECEIPTS	REPORTED TAX DUE
0100 0700	AGRICULTURAL PRODUCTION AGRICULTURAL SERVICES				
AGRI	TOT. AGRICULTURE	З	136,187	136,187	7,173.82
1389	OIL AND GAS FIELD SERVICES, EXCEPT DRILLING	4	76,077	75,958	3,987.80 3,987.80
MINE	TOT. MINING		76,077	75,958	
1500 1610	GENERAL BUILDING CONTRACTORS HIGHWAY CONTRACTORS	4	18,220	15,220	844.07
1620	NON-BUILDING HEAVY CONTRACTORS, EXCEPT HIGHWAY	8	37,955	36,169	2,152.07
1700 CONS	SPECIAL TRADE CONTRACTORS TOT. CONTRACT CONSTRUCTION	17	101,992	97,206	5,472.51
CUNS	IDT. CONTRACT CONSTRUCTION	17	101,332	57,200	3,472.31
2700	PRINTING AND PUBLISHING				
2800	CHEMICALS AND ALLIED PRODUCTS				
3200	STONE, CLAY, GLASS, AND CONCRETE PRODUCTS				
3400	PRIMARY METAL INDUST., FABRICATED METAL PRODUCTS				
3600 3700	ELECTRICAL MACHINERY,EQUIPMENT AND SUPPLIES TRANSPORTATION EQUIPMENT				
3900	MISCELLANEOUS MANUFACTURING	4	37,049	34,050	1,798.44
MFG-	TOT. MANUFACTURING	12	145,531	64,743	3,576.24
nin a		. –			
4100	LOCAL AND HIGHWAY PASSENGER TRANSPORTATION	4	29,567	29,567	1,752.71
4200	MOTOR FREIGHT TRANS., WAREHOUSING, TRANS. SERVICES	6	37,880	37,061	2,156.20
4810	TELEPHONE AND TELEGRAPH COMMUNICATIONS	31	157,175	133,236	7,912.20
4830	RADIO AND TELEVISION BROADCASTING	•	1 646 000	4 504 000	83,944,09
4900 4920	ELECTRIC WATER AND SANITARY SERVICE UTILITIES GAS UTILITIES	8	1,616,280	1,581,836	83,944.09
4920 TCU-	TOT. TRANSPORTATION, COMMUNICATIONS AND UTILITIES	54	2,060,480	1,986,607	107,657,60
100			_, ,		- · , · · -
5020	DRUGS, CHEMICALS AND ALLIED PRODUCTS				
5040	GROCERIES AND RELATED PRODUCTS				
5080	MACHINERY, EQUIPMENT AND SUPPLIES		00, 100	10 150	779.80
5090	MISCELLANEOUS WHOLESALERS	14 6	26,103 37,135	12,452 27,371	1,476.22
5092 WHSL	PETROLEUM AND PETROLEUM PRODUCTS TOT. WHOLESALE TRADE	25	80,824	42,361	2,413.10
WHSL	TUT. WHOLESALE TRADE	25	00,024	42,001	2,410.10
5200	BUILDING MATERIALS				
5300	GENERAL MERCHANDISE, EXCEPT DEPARTMENT STORES	15	77,443	77,332	4,743.06
5310	DEPARTMENT STORES	4	487	487	27.26
5400	RETAIL FOOD STORES	6	410,463	374,224	23,155.10
5540	GASOLINE SERVICE STATIONS	6	49,555	48,213	2,957.33
5599 5600	MISCELLANEOUS VEHICLE AND AUTO ACCESSORY DEALERS APPAREL AND ACCESSORY STORES	3	7,139	7,139	441.75
3000	AFFANLE AND AUGLIJUNI JIUNLJ	3	7,155	,,,,,,,,,,,,,,,,,,,,,,,,,,,,,,,,,,,,,,,	

PAGE 77 RUN DATE: 05/12/97 RUN NUMBER: 910.00

* MONTHLY * * EDITED *

BUSINESS ACTIVITY REPORTED IN APRIL, 1997

LOCATION : 18-000 UNION COUNTY

SIC CODE		NO. TAX RETURNS	TOTAL REPORTED GROSS RECEIPTS	TAXABLE GROSS RECEIPTS	REPORTED TAX DUE
5700 5800 5813 5920	FURNITURE, HOME FURNISHINGS AND APPLIANCE STORES EATING AND DRINKING PLACES LIQUOR DISPENSERS - BY THE DRINK PACKAGE LIQUOR STORES	4 4	88,603 2,905	88,344 2,905	5,466.31 176.56
5990 RETL	MISCELLANEOUS RETAILERS TOT. RETAIL TRADE	30 79	421,090 1,192,201	87,618 806,562	5,411.08 49,816.77
6000 6300 6510	BANKS INSURANCE AGENTS, CARRIERS, BROKERS AND SERVICES REAL EST. OPER-LESR-AGT., ETC., AND TITLE ABSTRACT	4	50,034	45,404	2,805.25
FIRE	TOT. FINANCE, INSURANCE AND REAL ESTATE	8	53,180	48,550	2,999.92
7000 7200 7300 7500	HOTELS, MOTELS, TRAILER PARKS AND OTHER LODGING PERSONAL SERVICES MISCELLANEOUS BUSINESS SERVICES AUTOMOBILE RENTAL, REPAIR AND OTHER SERVICES	6 7 13 4	82,513 13,437 68,358 11,110	79,762 13,437 59,794 11,110	4,935.29 831.40 3,689.05 687.45
7600 8010 8060 8100	MISCELLANEOUS REPAIR SERVICES PHYSICIANS, DENTISTS AND OTHERS HOSPITALS AND OTHER HEALTH SERVICES LEGAL SERVICES	4 8	164,900 244,977	156,895 72,618	9,707.87 4,493.25
8900 SERV	MISCELLANEOUS SERVICES TOT. SERVICES	28 75	136,563 773,743	133,963 579,464	8,052.30 35,511.80
тот-	TOTAL FOR ALL INDUSTRIES IN THIS LOCATION	277	4,620,215	3,837,638	218,609.56
TEL-	INTERSTATE TELECOMMUNICATIONS	24	67,061	67,061	2,850.07

PAGE 78 RUN DATE: 05/12/97 RUN NUMBER: 910.00

* MONTHLY * * EDITED *

BUSINESS ACTIVITY REPORTED IN APRIL, 1997

LOCATION : 14-000 VALENCIA COUNTY

SIC CODE		NO. TAX RETURNS	TOTAL REPORTED GROSS RECEIPTS	TAXABLE GROSS RECEIPTS	REPORTED TAX DUE
0100	AGRICULTURAL PRODUCTION	3	16,412	16,297	926.89
0700	AGRICULTURAL SERVICES	5	131,370	51,342	3,107.18
		8	147,782	67,639	4,034.07
AGRI	TOT. AGRICULTURE	0	147,702	67,639	4,034.07
1500	GENERAL BUILDING CONTRACTORS	79	3,571,237	2,891,947	172,946.26
1610	HIGHWAY CONTRACTORS				
1620	NON-BUILDING HEAVY CONTRACTORS, EXCEPT HIGHWAY				
1700	SPECIAL TRADE CONTRACTORS	132	1,968,975	1,291,537	78,373.01
CONS	TOT. CONTRACT CONSTRUCTION	218	5,955,851	4,352,080	261,616.39
CONS		210	3,000,001	4,032,000	201,010.00
2000 2300	FOOD AND KINDRED PRODUCTS, EXCEPT MEAT PRODUCTS APPAREL AND TEXTILE MILL PRODUCTS				
2400	LUMBER, WOOD AND PAPER PRODUCTS	6	55,704	10,818	648.33
2700	PRINTING AND PUBLISHING	5	114,148	98,535	6,158.35
		5	114,148	30,000	0,130.33
2800	CHEMICALS AND ALLIED PRODUCTS		100 107	200 770	10,001,00
2900	PETROLEUM REFINING AND RELATED INDUSTRIES	4	403,467	309,776	19,361.02
3200	STONE, CLAY, GLASS, AND CONCRETE PRODUCTS	3	13,493,878	4,184	238.06
3400	PRIMARY METAL INDUST., FABRICATED METAL PRODUCTS	6	209,062	188,878	10,742.43
3500	MACHINERY, EXCEPT ELECTRICAL				
3600	ELECTRICAL MACHINERY, EQUIPMENT AND SUPPLIES	5	6,575	6,575	410.24
3670	ELECTRONIC COMPONENTS AND ACCESSORIES				
3700	TRANSPORTATION EQUIPMENT	3	179,866	64,622	3,903.92
3900	MISCELLANEOUS MANUFACTURING	41	793,355	32,989	1,863,19
MFG-	TOT. MANUFACTURING	80	15,315,390	771,130	46,485.01
4000	RAILROAD TRANSPORTATION				
4100	LOCAL AND HIGHWAY PASSENGER TRANSPORTATION				
4200	MOTOR FREIGHT TRANS., WAREHOUSING, TRANS. SERVICES	9	57,229	21,111	1,232.84
		84	1,145,052	1, 140, 802	67,802.80
4810	TELEPHONE AND TELEGRAPH COMMUNICATIONS	84			
4900	ELECTRIC WATER AND SANITARY SERVICE UTILITIES		2,022,835	1,748,011	102,831.02
4920	GAS UTILITIES	5	807,979	709,239	42,312.07
TCU-	TOT. TRANSPORTATION, COMMUNICATIONS AND UTILITIES	109	4,039,373	3,622,142	214,348.15
5010	MOTOR VEHICLES AND AUTOMOTIVE EQUIPMENT				
5020	DRUGS, CHEMICALS AND ALLIED PRODUCTS	5	204,781	21,059	1,307.90
5040	GROCERIES AND RELATED PRODUCTS	9	201,176	174,240	9,911.79
5070	HARDWARE, PLUMBING AND HEATING EQUIP. AND SUPPLIES			,	
5080	MACHINERY, EQUIPMENT AND SUPPLIES	3	20,299	5,959	372.44
5090	MISCELLANEOUS WHOLESALERS	64	919,223	480,753	30,358.48
5092	PETROLEUM AND PETROLEUM PRODUCTS	5	136,284	111,205	6,913.75
		90	1,508,092	800,880	49,343.37
WHSL	TOT. WHOLESALE TRADE	90	1,506,092	000,000	49,343.37
5200	BUILDING MATERIALS	6	1,069,543	459,949	28,684.73

TAXATION AND REVENUE DEPARTMENT STATE OF NEW MEXICO COMBINED REVENUE SYSTEM ANALYSIS OF GROSS RECEIPTS TAX BY STANDARD INDUSTRIAL CLASSIFICATION

* MONTHLY * * EDITED *

BUSINESS ACTIVITY REPORTED IN APRIL, 1997

LOCATION : 14-000 VALENCIA COUNTY

SIC		NO. TAX	TOTAL REPORTED	TAXABLE	REPORTED
CODE		RETURNS	GROSS RECEIPTS	GROSS RECEIPTS	TAX DUE
5300				-	
5300	GENERAL MERCHANDISE, EXCEPT DEPARTMENT STORES DEPARTMENT STORES	24	756,685	659,583	41,056.50
5400	RETAIL FOOD STORES	. –			
5510	MOTOR VEHICLE DEALERS	17	6,005,881	5,210,833	324,845.53
5540	GASOLINE SERVICE STATIONS	4	359,975	219,993	13,599.47
5592	MOBILE HOME DEALERS	6	264,491	103,585	6,474.09
5599	MISCELLANEOUS VEHICLE AND AUTO ACCESSORY DEALERS	7	610,458	596,822	36,465.06
5600	APPAREL AND ACCESSORY STORES	9 17	629,673	527,083	32,807.59
5700	FURNITURE, HOME FURNISHINGS AND APPLIANCE STORES	7	323,670	322,324	20,145.26
5800	EATING AND DRINKING PLACES	40	83,818	74,177	4,626.47
5813	LIQUOR DISPENSERS - BY THE DRINK	40	1,213,989	1,164,199	72,703.37
5910	DRUG AND PROPRIETARY STORES	9	405,613	399,313	24,496.17
5990	MISCELLANEOUS RETAILERS	218	4,725,742	4 407 444	
RETL	TOT. RETAIL TRADE	370		4,107,144	254,470.30
		370	17,621,866	14,855,343	923,519.63
6000	BANKS	12	238,597	200 284	10,000,00
6120	SAVINGS AND LOAN ASSOCIATIONS	12	238, 597	209,384	13,039.99
6200	SECUTY. AND COMDTY. BROKERS, DELRS., EXCGS., SERV.				
6300	INSURANCE AGENTS, CARRIERS, BROKERS AND SERVICES	6	18,332	10 220	4 440 05
6510	REAL EST. OPER-LESR-AGT., ETC., AND TITLE ABSTRACT	42	389,191	18,332 324,863	1,143.95
6550	REAL ESTATE SUBDIVIDERS AND DEVELOPERS	3	70,999	67,954	18,977.23
6700	HOLDING AND OTHER INVESTMENT COMPANIES	3	295,163		3,864.86
FIRE	TOT. FINANCE, INSURANCE AND REAL ESTATE	69	1,024,685	268,146 896,527	16,759.12
			1,024,005	890,527	54,274.59
7000	HOTELS, MOTELS, TRAILER PARKS AND OTHER LODGING	4	160,324	83,908	E 044 07
7200	PERSONAL SERVICES	68	291,376	265,629	5,244.27 16,361.67
7300	MISCELLANEOUS BUSINESS SERVICES	88	720,900	437,129	26,972.38
7391	COMMERCIAL RESEARCH AND DEVELOPMENT LABORATORIES		201000	407,125	20,972.38
7500	AUTOMOBILE RENTAL, REPAIR AND OTHER SERVICES	46	447,600	358,513	21,914.13
7600	MISCELLANEOUS REPAIR SERVICES	23	419,915	240,776	14,032.73
7800	MOTION PICTURE THEATERS AND PRODUCTION		···· • • • • • •	210,110	14,032.73
8010	PHYSICIANS, DENTISTS AND OTHERS	25	537,477	501,807	31,232.97
8060	HOSPITALS AND OTHER HEALTH SERVICES	13	977,437	977,437	61,213,61
8100	LEGAL SERVICES	17	495,803	481,660	30,069.87
8200	EDUCATIONAL SERVICES	7	104,837	7,599	453,42
8600	NONPROFIT MEMBERSHIP ORGANIZATIONS			,	100142
8900	MISCELLANEOUS SERVICES	214	1,551,035	1,089,382	65,687.75
8910	ENGINEERING AND ARCHITECTURAL SERVICES	6	37,781	35,434	2,136.71
SERV	TOT. SERVICES	515	5,781,315	4,516,105	277,563.88
тот-	TOTAL FOR ALL INDUSTRIES IN THIS LOCATION	1,459	51,394,354	29,881,845	1,831,185.09
TEL-	INTERSTATE TELECOMMUNICATIONS	75	278,842	278,505	11,836.43

PAGE 79 RUN DATE: 05/12/97 RUN NUMBER: 910.00

PAGE 80 RUN DATE: 05/12/97 RUN NUMBER: 910.00

* MONTHLY * * EDITED *

BUSINESS ACTIVITY REPORTED IN APRIL, 1997

LOCATION : 77-000 R & D SERVICES

SIC CODE		NO. TAX RETURNS	TOTAL REPORTED GROSS RECEIPTS	TAXABLE GROSS RECEIPTS	REPORTED TAX DUE
1500 1700 CONS	GENERAL BUILDING CONTRACTORS SPECIAL TRADE CONTRACTORS TOT. CONTRACT CONSTRUCTION				
3700 3900 MFG-	TRANSPORTATION EQUIPMENT MISCELLANEOUS MANUFACTURING TOT. MANUFACTURING	3	1,835,603	1,760,371	88,018.54
5080 5090 5092 WHSL	MACHINERY, EQUIPMENT AND SUPPLIES MISCELLANEOUS WHOLESALERS PETROLEUM AND PETROLEUM PRODUCTS TOT. WHOLESALE TRADE	3	71,173	56,434	2,821.70
5599 5600 5700 5990 RETL	MISCELLANEOUS VEHICLE AND AUTO ACCESSORY DEALERS APPAREL AND ACCESSORY STORES FURNITURE, HOME FURNISHINGS AND APPLIANCE STORES MISCELLANEOUS RETAILERS TOT. RETAIL TRADE	5	155,475	153,638	7,681.89
6300 F I R E	INSURANCE AGENTS, CARRIERS, BROKERS AND SERVICES TOT. FINANCE, INSURANCE AND REAL ESTATE				
7300 7391 8900	MISCELLANEOUS BUSINESS SERVICES COMMERCIAL RESEARCH AND DEVELOPMENT LABORATORIES MISCELLANEOUS SERVICES	6	1,370,681	1,369,364	68,468.20
8910 SERV	ENGINEERING AND ARCHITECTURAL SERVICES TOT. SERVICES	13	3,417,225	3,415,908	170,795.40
TOT-	TOTAL FOR ALL INDUSTRIES IN THIS LOCATION	28	5,602,027	5,390,135	269,506.76

TAXATION AND REVENUE DEPARTMENT STATE OF NEW MEXICO COMBINED REVENUE SYSTEM ANALYSIS OF GROSS RECEIPTS TAX BY STANDARD INDUSTRIAL CLASSIFICATION

* MONTHLY * * EDITED *

BUSINESS ACTIVITY REPORTED IN APRIL, 1997

LOCATION : 88-000 OUT-OF-STATE

SIC		NO. TAX	TOTAL REPORTED	TAXABLE	REPORTED
CODE		RETURNS	GROSS RECEIPTS	GROSS RECEIPTS	TAX DUE
0100					
0700	AGRICULTURAL PRODUCTION AGRICULTURAL SERVICES				
AGRI	TOT. AGRICULTURE	0	0.40 405		
AGRI	TOT. AGRICOLTORE	3	218,465	1,345	67.27
1310	CRUDE PETROL., NATURAL GAS, NATURAL GAS LIQUIDS				
1381	OIL AND GAS WELL DRILLING				
1389	OIL AND GAS FIELD SERVICES, EXCEPT DRILLING	35	10,771,431	1,210,583	60,529.16
MINE	TOT. MINING	38	22,853,409	1,211,351	60,567.56
			- - , , - -	,,,,,,,,,,,,,,,,,,,,,,,,,,,,,,,,,,,,,,,	00,007.00
1500	GENERAL BUILDING CONTRACTORS	11	4,469,488	4,466,363	223,318.15
1610	HIGHWAY CONTRACTORS				•
1620	NON-BUILDING HEAVY CONTRACTORS, EXCEPT HIGHWAY				
1700 CONS	SPECIAL TRADE CONTRACTORS	73	4,829,973	3,626,337	181,316.86
CONS	TOT. CONTRACT CONSTRUCTION	90	9,772,857	8,301,403	415,070.18
2000	FOOD AND KINDRED PRODUCTS, EXCEPT MEAT PRODUCTS				
2300	APPAREL AND TEXTILE MILL PRODUCTS	3	6,804	6,197	200.05
2700	PRINTING AND PUBLISHING	17	1,919,340	888,057	309.85 44,402.84
2800	CHEMICALS AND ALLIED PRODUCTS	12	892,041	528,880	26,443.99
2900	PETROLEUM REFINING AND RELATED INDUSTRIES	3	208,696	195,532	9,776.59
3200	STONE, CLAY, GLASS, AND CONCRETE PRODUCTS	6	417,923	47,550	2,377.48
3400	PRIMARY METAL INDUST., FABRICATED METAL PRODUCTS	8	265,679	28,474	1,423.71
3500	MACHINERY, EXCEPT ELECTRICAL	7	212,403	63,561	3,178.06
3600	ELECTRICAL MACHINERY, EQUIPMENT AND SUPPLIES	7	3,326,389	1,662,810	83,140.51
3670	ELECTRONIC COMPONENTS AND ACCESSORIES	3	116,308	60,939	3,046.95
3700	TRANSPORTATION EQUIPMENT	-			
3800 3900	PROF., SCIENTIF., OPTIC., OTHER PRECIS. INSTRUMTS.	3	293,036	78,139	3,906.97
3900 MFG-	MISCELLANEOUS MANUFACTURING TOT. MANUFACTURING	73	5,529,613	1,680,910	84,045.52
MFG-	TUT. MANUFACTURING	145	18,944,824	8,341,839	417,091.97
4000	RAILROAD TRANSPORTATION				
4100	LOCAL AND HIGHWAY PASSENGER TRANSPORTATION	4	249,390	169,914	8,495.71
4200	MOTOR FREIGHT TRANS., WAREHOUSING, TRANS. SERVICES	27	6,771,106	602,324	30,116.18
4500	AIR TRANSPORTATION		0,111,100	002,024	50,118.18
4600	PIPELINE TRANSPORTATION				
4810	TELEPHONE AND TELEGRAPH COMMUNICATIONS	53	2,180,872	2,144,976	107,248.83
4830	RADIO AND TELEVISION BROADCASTING	4	1,083,529	1,083,529	54,176.43
4900	ELECTRIC WATER AND SANITARY SERVICE UTILITIES	4	240,299	34,125	1,706.25
4920	GAS UTILITIES	4	955,624	940,169	47,008.47
TCU-	TOT. TRANSPORTATION, COMMUNICATIONS AND UTILITIES	99	11,874,361	5,282,498	264,124.91
5010	MOTOR VEHICLES AND AUTOMOTIVE EQUIPMENT	23	7 607 700	242 500	17 100 00
5020	DRUGS, CHEMICALS AND ALLIED PRODUCTS	35	7,697,780 9,567,352	348,560	17,428.02
5040	GROCERIES AND RELATED PRODUCTS	35	11,394,949	371,046	18,552.28
		37	11,334,349	711,337	35,566.83

PAGE 81 RUN DATE: 05/12/97 RUN NUMBER: 910.00

PAGE 82 RUN DATE: 05/12/97 RUN NUMBER: 910.00

- * MONTHLY * * EDITED *

BUSINESS ACTIVITY REPORTED IN APRIL, 1997

LOCATION : 88-000 OUT-OF-STATE

SIC CODE		NO. TAX RETURNS	TOTAL REPORTED GROSS RECEIPTS	TAXABLE GROSS RECEIPTS	REPORTED TAX DUE
5060 5070 5080 5090 5092 WHSL	ELECTRICAL GOODS AND HOUSEHOLD APPLIANCES HARDWARE, PLUMBING AND HEATING EQUIP. AND SUPPLIES MACHINERY, EQUIPMENT AND SUPPLIES MISCELLANEOUS WHOLESALERS PETROLEUM AND PETROLEUM PRODUCTS TOT. WHOLESALE TRADE	14 18 58 307 18 510	9,571,742 3,604,275 9,421,339 141,798,734 9,647,323 202,703,494	992,885 93,552 5,674,015 6,760,985 924,946 15,877,325	49,644.26 4,677.61 283,700.74 338,049.28 46,247.29 793,866.31
5200 5251 5252 5300 5310 5540 5540 5599 5600 5700 5800 5813 5910 5990 RETL	BUILDING MATERIALS HARDWARE STORES FARM EQUIPMENT DEALERS GENERAL MERCHANDISE, EXCEPT DEPARTMENT STORES DEPARTMENT STORES RETAIL FOOD STORES MOTOR VEHICLE DEALERS GASOLINE SERVICE STATIONS MISCELLANEOUS VEHICLE AND AUTO ACCESSORY DEALERS APPAREL AND ACCESSORY STORES FURNITURE, HOME FURNISHINGS AND APPLIANCE STORES EATING AND DRINKING PLACES LIQUOR DISPENSERS - BY THE DRINK DRUG AND PROPRIETARY STORES MISCELLANEOUS RETAILERS TOT. RETAIL TRADE	28 4 8 5 3 3 4 18 13 17 7 5 611 745	1,213,610 604,714 323,022 763,987 1,342,377 26,530 405,723 4,905,264 1,081,803 621,528 2,406,802 2,795,657- 33,124 4,644,274 78,176,386 93,753,485	$\begin{array}{r} 95,047\\ 161,242\\ 183,605\\ 702,894\\ 1,342,377\\ 26,530\\ 12,427\\ 40,348\\ 999,103\\ 341,912\\ 617,368\\ 96,416-\\ 33,124\\ 1,293,475\\ 23,695,395\\ 29,448,430\\ \end{array}$	2,017.42 49,955.13 17,095.60 30,868.42 4,820.82- 1,656.20 64,673.76 1,184,769.89
6000 6100 6200 6300 6510	BANKS CREDIT AGENCIES, EXCEPT BANKS AND S-AND-L ASSOC. SECUTY. AND COMDTY. BROKERS, DELRS., EXCGS., SERV. INSURANCE AGENTS, CARRIERS, BROKERS AND SERVICES REAL EST. OPER-LESR-AGT., ETC., AND TITLE ABSTRACT	10 19	2,103,680	2,080,600	104,029.98 52,800.44
6550	REAL ESTATE SUBDIVIDERS AND DEVELOPERS	15	1,000,040	1,000,000	02,000.44
6700	HOLDING AND OTHER INVESTMENT COMPANIES	6	892,575	159,775	7,988.74
FIRE	TOT. FINANCE, INSURANCE AND REAL ESTATE	40	4,501,270	3,740,854	187,042.68
7000 7200 7300 7391 7500 7600 7800	HOTELS, MOTELS, TRAILER PARKS AND OTHER LODGING PERSONAL SERVICES MISCELLANEOUS BUSINESS SERVICES COMMERCIAL RESEARCH AND DEVELOPMENT LABORATORIES AUTOMOBILE RENTAL, REPAIR AND OTHER SERVICES MISCELLANEOUS REPAIR SERVICES MOTION PICTURE THEATERS AND PRODUCTION AMUSEMENT AND RECREATION SERVICES	17 24 169 44 32 6	272,148 225,927 18,580,480 4,011,150 1,741,592 45,467	272,148 212,006 10,748,420 3,554,271 437,350 45,467	13,607.37 10,600.29 537,421.03 177,713.54 21,867.49 2,273.36
7900 8010	PHYSICIANS, DENTISTS AND OTHERS	4	19,005	18,655	932.77
8060 8100	HOSPITALS AND OTHER HEALTH SERVICES LEGAL SERVICES	5	358,688	339,179	16,958.94



TAXATION AND REVENUE DEPARTMENT STATE OF NEW MEXICO COMBINED REVENUE SYSTEM * MONTHLY * ANALYSIS OF GROSS RECEIPTS TAX BY STANDARD INDUSTRIAL CLASSIFICATION

PAGE 83 RUN DATE: 05/12/97 RUN NUMBER: 910.00

* EDITED *

BUSINESS ACTIVITY REPORTED IN APRIL, 1997

LOCATION : 88-000 OUT-OF-STATE

SIC CODE		NO. TAX RETURNS	TOTAL REPORTED GROSS RECEIPTS	TAXABLE GROSS RECEIPTS	REPORTED TAX DUE
8200 8600 8900 8910 SERV	EDUCATIONAL SERVICES NONPROFIT MEMBERSHIP ORGANIZATIONS MISCELLANEOUS SERVICES ENGINEERING AND ARCHITECTURAL SERVICES TOT. SERVICES	4 429 19 760	186,286 368,012 63,097,001 11,181,931 100,247,905	185,494 212,294 56,189,560 625,888 73,000,949	9,274.69 10,614.72 2,809,478.14 31,294.41 3,650,047.55
9200 9282 GOVT	STATE GOVT EXCLUDE EDUCATION AND INSTITUTIONS STATE GOVERNMENT - EDUCATIONAL INSTITUTIONS TOT. GOVERNMENT	4	20,750	20,750	1,037.50
9999	NONCLASSIFIABLE ESTABLISHMENTS - (SERVICES)	З	26,292	26,292	1,314.62
T ot-	TOTAL FOR ALL INDUSTRIES IN THIS LOCATION	2,437	464,917,113	145,253,035	7,262,652.22
TEL-	INTERSTATE TELECOMMUNICATIONS	13	3,168,542	3,154,487	134,065.71

STATE OF NEW MEXICO COMBINED REVENUE SYSTEM * MONTHLY * ANALYSIS OF GROSS RECEIPTS TAX BY STANDARD INDUSTRIAL CLASSIFICATION * EDITED *					RUN DATE: 05/12/97 RUN NUMBER: 910.00
	BUSINES	S ACTIVITY REPORTED IN	APRIL, 1997		
LOCAT	ON : 44-000 LEASED VEHICLES				
SIC CODE		NO. TAX Returns	TOTAL REPORTED GROSS RECEIPTS	TAXABLE GROSS RECEIPTS	REPORTED TAX DUE
4200 4500 TCU- 5010 5080 5092 WHSL	MOTOR FREIGHT TRANS., WAREHOUSING, TRANS AIR TRANSPORTATION TOT. TRANSPORTATION, COMMUNICATIONS AND MOTOR VEHICLES AND AUTOMOTIVE EQUIPMENT MACHINERY, EQUIPMENT AND SUPPLIES PETROLEUM AND PETROLEUM PRODUCTS TOT. WHOLESALE TRADE		78,747	78.747	3,937.36
5510 5990 RETL	MOTOR VEHICLE DEALERS MISCELLANEOUS RETAILERS TOT. RETAIL TRADE	6	60,304	60,304	3,015.17
6100 FIRE	CREDIT AGENCIES, EXCEPT BANKS AND S-AND- TOT. FINANCE, INSURANCE AND REAL ESTATE	L ASSOC.		,	0,010.17
7500 8900 SERV	AUTOMOBILE RENTAL, REPAIR AND OTHER SERV MISCELLANEOUS SERVICES TOT. SERVICES	ICES 15 9 24	7,364,783 1,373,608 8,738,391	7,311,794 1,360,962 8,672,756	365,589.70 68,048.11 433,637.81

TOT- TOTAL FOR ALL INDUSTRIES IN THIS LOCATION 40 8,907,332 8,833,426	
---	--

441,671.31

		PAGE	85
RUN	DATE:	05/12	2/97
RUN	NUMBER:	910.0	Ó

* MONTHLY * * EDITED * STATE OF NEW MEXICO COMBINED REVENUE SYSTEM ANALYSIS OF GROSS RECEIPTS TAX BY STANDARD INDUSTRIAL CLASSIFICATION

TAXATION AND REVENUE DEPARTMENT

LOCAT	ION : 55-000 GOVERNMENTAL GRS				
SIC CODE		ND. TAX RETURNS	TOTAL REPORTED GROSS RECEIPTS	TAXABLE GROSS RECEIPTS	REPORTED TAX DUE
1500 1620 1700 CONS	GENERAL BUILDING CONTRACTORS NON-BUILDING HEAVY CONTRACTORS, EXCEPT HIGHWAY SPECIAL TRADE CONTRACTORS TOT. CONTRACT CONSTRUCTION	3	23,913	11,873	593.63
4500 4900 TCU-	AIR TRANSPORTATION ELECTRIC WATER AND SANITARY SERVICE UTILITIES TOT. TRANSPORTATION, COMMUNICATIONS AND UTILITIES	3 34 37	446 1,403,584 1,404,031	446 1,308,126 1,308,572	446.30 65,406.28 65,852.58
5510 5990 RETL	MOTOR VEHICLE DEALERS MISCELLANEOUS RETAILERS TOT. RETAIL TRADE	7	181,231	168,861	12,997.19
7300 7500 8200 8600 8900	MISCELLANEOUS BUSINESS SERVICES AUTOMOBILE RENTAL, REPAIR AND OTHER SERVICES EDUCATIONAL SERVICES NONPROFIT MEMBERSHIP ORGANIZATIONS MISCELLANEOUS SERVICES	10 12	387,921	387,921	387,921.27
SERV	TOT. SERVICES	30	432,071 966,085	431,824 922,878	93,888.11 486,966.03
9200 9282	STATE GOVT. – EXCLUDE EDUCATION AND INSTITUTIONS STATE GOVERNMENT – EDUCATIONAL INSTITUTIONS	10	926,990	926,990	46,349.51
9300 9393 9395 9396	LOCAL GOVERNMENT - COUNTIES LOCAL GOVERNMENT - MUNICIPALITIES LOCAL GOVERNMENT - SCHOOL DISTRICTS LOCAL GOVERNMENT - SPECIAL DISTRICTS AND OTHER	15 47	1,008,490 18,475,459	833,698 18,020,758	41,684.93 901,037.92
GOVT	TOT. GOVERNMENT	82	23,409,770	22,551,209	1,127,560.49
9999	NONCLASSIFIABLE ESTABLISHMENTS - (SERVICES)	5	225,754	225,754	11,287.70
TOT-	TOTAL FOR ALL INDUSTRIES IN THIS LOCATION	164	26,210,784	25,189,147	1,705,257.62

PAGE 86 RUN DATE: 05/12/97 RUN NUMBER: 910.00

* MONTHLY * * EDITED *

LOCATION	02-100	ALBUQUERQUE
LUCATION	02 100	ALDOQUERQUE

SIC CODE		NO. TAX RETURNS	TOTAL REPORTED GROSS RECEIPTS	TAXABLE GROSS RECEIPTS	REPORTED TAX DUE
0100 0700	AGRICULTURAL PRODUCTION AGRICULTURAL SERVICES	27	477,140	518,715	28,853.54
AGRI	TOT. AGRICULTURE	21	477,140	518,715	20,000.04
1310 1381 1389	CRUDE PETROL., NATURAL GAS, NATURAL GAS LIQUIDS OIL AND GAS WELL DRILLING OIL AND GAS FIELD SERVICES, EXCEPT DRILLING	4	5,060,979	8,325	463.08
MINE	TOT. MINING	9	5,167,787	49,500	2,753.45
1500	GENERAL BUILDING CONTRACTORS	529	58,994,253	44,995,923	2,502,951.72
1610	HIGHWAY CONTRACTORS	11	5,642,121	4,358,656	242,450.22
1620	NON-BUILDING HEAVY CONTRACTORS, EXCEPT HIGHWAY	17	1,734,854	1,219,317	67,824.48
1700	SPECIAL TRADE CONTRACTORS	702	46,967,663	19,736,309	1,097,816.56
CONS	TOT. CONTRACT CONSTRUCTION	1,259	113,338,891	70,310,205	3,911,042.98
2000 2010	FOOD AND KINDRED PRODUCTS, EXCEPT MEAT PRODUCTS MEAT PACKING AND OTHER MEAT PRODUCTS	11	2,423,586	284,957	15,850.71
2300	APPAREL AND TEXTILE MILL PRODUCTS	12	1,976,860	81,895	4,555.42
2400	LUMBER, WOOD AND PAPER PRODUCTS	32	670,000	105,455	5,865.97
2700	PRINTING AND PUBLISHING	73	14,688,055	11,652,471 36,282	648,169.37
2800	CHEMICALS AND ALLIED PRODUCTS	6	129,562	36,282	2,018.21
2900	PETROLEUM REFINING AND RELATED INDUSTRIES				
3200	STONE, CLAY, GLASS, AND CONCRETE PRODUCTS	15 32	3,338,678	109,072	6,067.14
3400	PRIMARY METAL INDUST., FABRICATED METAL PRODUCTS	32	4,944,860	233,253	12,974.68
3500	MACHINERY, EXCEPT ELECTRICAL	9	2,614,997	497,762	27,687.99
3600	ELECTRICAL MACHINERY, EQUIPMENT AND SUPPLIES	10	3,133,294	2,591,728	144,164.84
3670	ELECTRONIC COMPONENTS AND ACCESSORIES	17	5,618,124	1,549,059	86,166.39
3700	TRANSPORTATION EQUIPMENT	5	1,765,801	655,318	36,452.07
3800	PROF., SCIENTIF., OPTIC., OTHER PRECIS. INSTRUMTS.	12	13,299,593	579,379	32,227.98
3900	MISCELLANEOUS MANUFACTURING	349	36,760,241	4,161,694	231,495.96
MFG-	TOT. MANUFACTURING	587	92,804,352	23,302,404	1,296,198.64
4100	LOCAL AND HIGHWAY PASSENGER TRANSPORTATION	30	899,484	693,970	38,602.08
4200	MOTOR FREIGHT TRANS., WAREHOUSING, TRANS. SERVICES	41	3, 193, 535	1,052,899	58,567.52
4500	AIR TRANSPORTATION	15	748,465	418,548	23,281.71
4810	TELEPHONE AND TELEGRAPH COMMUNICATIONS	57	18,402,116	18, 181, 037	1,011,031.20
4830	RADIO AND TELEVISION BROADCASTING	13	4,343,472	827,837	46,048.42
4900	ELECTRIC WATER AND SANITARY SERVICE UTILITIES				
4920 TCU-	GAS UTILITIES Tot. Transportation, communications and utilities	163	70,749,709	49,228,430	2,738,042.43
5010	MOTOR VEHICLES AND AUTOMOTIVE EQUIPMENT	45	7,334,104	1,962,552	109,166.91
5020	DRUGS, CHEMICALS AND ALLIED PRODUCTS	22	1,948,784	78,377	4,359.72
5040	GROCERIES AND RELATED PRODUCTS	49	17,416,954	1,595,294	



TAXATION AND REVENUE DEPARTMENT STATE OF NEW MEXICO COMBINED REVENUE SYSTEM ANALYSIS OF GROSS RECEIPTS TAX BY STANDARD INDUSTRIAL CLASSIFICATION

PAGE 87 RUN DATE: 05/12/97 RUN NUMBER: 910.00

_

* MONTHLY * * EDITED *

BUSINESS ACTIVITY REPORTED IN APRIL, 1997

LOCATION : 02-100 ALBUQUERQUE

SIC CODE		NO. TAX RETURNS	TOTAL REPORTED GROSS RECEIPTS	TAXABLE GROSS RECEIPTS	REPORTED TAX DUE
5060	ELECTRICAL GOODS AND HOUSEHOLD APPLIANCES	40	12,338,062	1,371,588	76,294.58
5070	HARDWARE, PLUMBING AND HEATING EQUIP. AND SUPPLIES	32	13,156,341	1,814,021	100,904.90
5080	MACHINERY, EQUIPMENT AND SUPPLIES	78	16,722,124	8,162,756	454,057.42
5090	MISCELLANEOUS WHOLESALERS	499	93, 144, 643	17,884,578	995,037.89
5092	PETROLEUM AND PETROLEUM PRODUCTS	12	16,641,940	2,729,065	151,804.22
WHSL	TOT. WHOLESALE TRADE	777	178,702,952	35,598,230	1,980,363.87
5200	BUILDING MATERIALS	21	12,657,563	7,366,659	409,770.42
5251	HARDWARE STORES	13	882,895	542,565	30,180.20
5252	FARM EQUIPMENT DEALERS		,		
5300	GENERAL MERCHANDISE, EXCEPT DEPARTMENT STORES	53	8,024,389	6,050,590	336,564.09
5310	DEPARTMENT STORES	15	27,714,375	26,548,047	1,476,735.13
5400	RETAIL FOOD STORES	84	49,821,086	44,832,049	2,493,782.67
5510	MOTOR VEHICLE DEALERS	44	12,299,194	5,634,639	313,426.79
5540	GASOLINE SERVICE STATIONS	34	2,427,589	2,016,521	112,168.99
5592	MOBILE HOME DEALERS	29	6,205,936	5,623,643	312,821.48
5599	MISCELLANEOUS VEHICLE AND AUTO ACCESSORY DEALERS	89	9,284,136	6,657,552	370,340.32
5600	APPAREL AND ACCESSORY STORES	169	13,658,841	13,187,107	733,532.80
5700	FURNITURE, HOME FURNISHINGS AND APPLIANCE STORES	94	13,647,616	11,926,899	663,433.77
5800	EATING AND DRINKING PLACES	450	31,638,097	30,501,376	1,697,190.74
5813	LIQUOR DISPENSERS - BY THE DRINK	62	4,462,767	4,426,512	246,224.71
5910	DRUG AND PROPRIETARY STORES	18	12,649,752	11,648,732	
5920	PACKAGE LIQUOR STORES	10	12,040,752	11,040,702	047,000.70
5990		1,686	147,846,527	109,420,206	6,088,269.97
	MISCELLANEOUS RETAILERS				
RETL	TOT. RETAIL TRADE	2,870	354,216,654	287,251,089	15,980,684.90
6000	BANKS	13	9,321,264	6,928,569	385,401.67
6100	CREDIT AGENCIES, EXCEPT BANKS AND S-AND-L ASSOC.	22	1,451,723	1,187,357	66,046.72
6120	SAVINGS AND LOAN ASSOCIATIONS	4	19,291	7,994	444,68
6200	SECUTY. AND COMDTY. BROKERS, DELRS., EXCGS., SERV.	21	1,927,333	1,903,730	105,895.00
6300	INSURANCE AGENTS, CARRIERS, BROKERS AND SERVICES	48	1,738,131	1,483,056	82,504.84
6510	REAL EST. OPER-LESR-AGT., ETC., AND TITLE ABSTRACT	286	10,761,710	6,091,991	338,872.22
6550		280	2,286,814	1,305,805	72,747.92
	REAL ESTATE SUBDIVIDERS AND DEVELOPERS	29			
6700	HOLDING AND OTHER INVESTMENT COMPANIES		1,609,635	1,257,851	69,967.95
FIRE	TOT. FINANCE, INSURANCE AND REAL ESTATE	446	29,115,902	20,166,354	1,121,881.00
7000	HOTELS, MOTELS, TRAILER PARKS AND OTHER LODGING	129	13,260,023	11,309,370	629,083.72
7200	PERSONAL SERVICES	960	8,893,485	7,984,030	443,674.37
7300	MISCELLANEOUS BUSINESS SERVICES	1,601	86,099,920	52,991,333	2,947,887.84
7391	COMMERCIAL RESEARCH AND DEVELOPMENT LABORATORIES	16	3,580,322	1,626,677	90,483.88
7500	AUTOMOBILE RENTAL, REPAIR AND OTHER SERVICES	293	18,396,377	16,560,961	921,332.45
7600	MISCELLANEOUS REPAIR SERVICES	205	2,646,647	1,732,004	96,457.67
7800		30		4 670 204	
	MOTION PICTURE THEATERS AND PRODUCTION		4,754,069	4,679,294 1,369,545	260,285.77
7900	AMUSEMENT AND RECREATION SERVICES	55	2,337,045	1,369,545	76,180.94

* MONTHLY * * EDITED *

BUSINESS ACTIVITY REPORTED IN APRIL, 1997

LOCATION : 02-100 ALBUQUERQUE

SIC CODE		NO. TAX RETURNS	TOTAL REPORTED GROSS RECEIPTS	TAXABLE GROSS RECEIPTS	REPORTED TAX DUE
8010 8060 8100 8200 8600 8900 8910 SERV	PHYSICIANS, DENTISTS AND OTHERS HOSPITALS AND OTHER HEALTH SERVICES LEGAL SERVICES EDUCATIONAL SERVICES NONPROFIT MEMBERSHIP ORGANIZATIONS MISCELLANEOUS SERVICES ENGINEERING AND ARCHITECTURAL SERVICES TOT. SERVICES	620 167 522 92 30 1,869 182 6,771	22,165,279 19,354,369 18,185,496 3,015,441 1,053,512 69,091,782 18,360,241 291,194,009	21,698,468 17,523,551 17,701,112 2,833,178 936,945 40,874,021 9,725,275 209,545,763	1,206,985.25 974,845.07 984,947.20 157,605.00 52,117.56 2,273,968.30 540,968.44 11,656,823.46
9100 9200 9300 GOVT	FEDERAL GOVERNMENT - ALL OTHER STATE GOVT EXCLUDE EDUCATION AND INSTITUTIONS LOCAL GOVERNMENT - COUNTIES TOT. GOVERNMENT	13 16	47,320 79,491	47,320 72,412	2,632.18 4,027.92
9999	NONCLASSIFIABLE ESTABLISHMENTS - (SERVICES)	38	919,459	309,045	17,190.66
тот-	TOTAL FOR ALL INDUSTRIES IN THIS LOCATION	12,963	1,136,766,345	696,352,147	38,737,862.85
TEL-	INTERSTATE TELECOMMUNICATIONS	31	4,514,317	4,502,661	191,363.11

TAXATION AND REVENUE DEPARTMENT STATE OF NEW MEXICO COMBINED REVENUE SYSTEM ANALYSIS OF GROSS RECEIPTS TAX BY STANDARD INDUSTRIAL CLASSIFICATION

* MONTHLY * * EDITED *

BUSINESS ACTIVITY REPORTED IN APRIL, 1997

LOCATION : 02-200 LOS RANCHOS DE ALB

SIC CODE		NO. TAX RETURNS	TOTAL REPORTED GROSS RECEIPTS	TAXABLE GROSS RECEIPTS	REPORTED TAX DUE
1500 1700 CONS	GENERAL BUILDING CONTRACTORS SPECIAL TRADE CONTRACTORS TOT. CONTRACT CONSTRUCTION	15 11 26	427,195 69,179 496,374	195,608 48,280 243,888	11,491.96 2,836.48 14,328.44
2000 2700 2900 3900	FOOD AND KINDRED PRODUCTS, EXCEPT MEAT PRODUCTS PRINTING AND PUBLISHING PETROLEUM REFINING AND RELATED INDUSTRIES MISCELLANEOUS MANUFACTURING				
MFG-	TOT. MANUFACTURING	6 11	98,520 229,935	32,200 115,776	1,891.73 6,801.83
4100 4810 4900 4920	LOCAL AND HIGHWAY PASSENGER TRANSPORTATION TELEPHONE AND TELEGRAPH COMMUNICATIONS ELECTRIC WATER AND SANITARY SERVICE UTILITIES GAS UTILITIES	11	82,800	81,832	4,807.61
TCU-	TOT. TRANSPORTATION, COMMUNICATIONS AND UTILITIES	15	358,116	354,589	20,832.10
5010 5080 5090	MOTOR VEHICLES AND AUTOMOTIVE EQUIPMENT MACHINERY, EQUIPMENT AND SUPPLIES MISCELLANEOUS WHOLESALERS				
WHSL	TOT. WHOLESALE TRADE	13	763,558	121,596	7,130.81
5300 5310 5400 5540 5599	GENERAL MERCHANDISE, EXCEPT DEPARTMENT STORES DEPARTMENT STORES RETAIL FOOD STORES GASOLINE SERVICE STATIONS	3	127,103	31,166	1,831.01
5600	MISCELLANEOUS VEHICLE AND AUTO ACCESSORY DEALERS APPAREL AND ACCESSORY STORES	10	209,695	209,782	12,324.68
5700 5800 5910	FURNITURE, HOME FURNISHINGS AND APPLIANCE STORES EATING AND DRINKING PLACES DRUG AND PROPRIETARY STORES	7	285,905	285,905	16,796.91
5990 RETL	MISCELLANEOUS RETAILERS TOT. RETAIL TRADE	33 61	418,390 1,351,074	385,531 1,210,634	22,649.84 71,124.67
6000 6100 6510 6700 FIRE	BANKS CREDIT AGENCIES, EXCEPT BANKS AND S-AND-L ASSOC. REAL EST. OPER-LESR-AGT., ETC., AND TITLE ABSTRACT HOLDING AND OTHER INVESTMENT COMPANIES TOT. FINANCE, INSURANCE AND REAL ESTATE				
7000 7200 7300	HOTELS, MOTELS, TRAILER PARKS AND OTHER LODGING PERSONAL SERVICES MISCELLANEOUS BUSINESS SERVICES	17 11	102,645 325,565	96,465 54,247	5,667.30 3,187.01



PAGE 90 RUN DATE: 05/12/97 RUN NUMBER: 910.00

* MONTHLY * * EDITED *

BUSINESS ACTIVITY REPORTED IN APRIL, 1997

LOCATION : 02-200 LOS RANCHOS DE ALB

SIC CODE		ND. TAX RETURNS	TOTAL REPORTED GROSS RECEIPTS	TAXABLE GROSS RECEIPTS	REPORTED TAX DUE
7500 7600 7800 7900 8010 8060	AUTOMOBILE RENTAL, REPAIR AND OTHER SERVICES MISCELLANEOUS REPAIR SERVICES MOTION PICTURE THEATERS AND PRODUCTION AMUSEMENT AND RECREATION SERVICES PHYSICIANS, DENTISTS AND OTHERS HOSPITALS AND OTHER HEALTH SERVICES	5	2,944	19,222	1,129.30
8100 8200	LEGAL SERVICES EDUCATIONAL SERVICES	8	569,357	569,357	33,449.75
8900	MISCELLANEOUS SERVICES	31	232,675	142,955	8,398.60
SERV	TOT. SERVICES	82	1,599,478	1,248,538	73,351.62
9999	NONCLASSIFIABLE ESTABLISHMENTS - (SERVICES)				
тот-	TOTAL FOR ALL INDUSTRIES IN THIS LOCATION	219	5,252,238	3,677,855	216,060.91
TEL-	INTERSTATE TELECOMMUNICATIONS	12	23,484	23,475	997.69

.

TAXATION AND REVENUE DEPARTMENT STATE OF NEW MEXICO COMBINED REVENUE SYSTEM ANALYSIS OF GROSS RECEIPTS TAX BY STANDARD INDUSTRIAL CLASSIFICATION

* MONTHLY * * EDITED * PAGE 91 RUN DATE: 05/12/97 RUN NUMBER: 910.00

BUSINESS ACTIVITY REPORTED IN APRIL, 1997

			AFRIL, 1337		
LOCAT	ION : 02-318 TIJERAS				
SIC CODE		NO. TAX RETURNS	TOTAL REPORTED GROSS RECEIPTS	TAXABLE GROSS RECEIPTS	REPORTED TAX DUE
1381 MINE	OIL AND GAS WELL DRILLING TOT. MINING				
1500 1620 1700 CONS	GENERAL BUILDING CONTRACTORS NON-BUILDING HEAVY CONTRACTORS, EXCEPT HIGHWAY SPECIAL TRADE CONTRACTORS TOT. CONTRACT CONSTRUCTION	17 36	130,978 713,989	72,912 476,741	4,192.45 27,412.68
2000 2400 3600 3900 MFG-	FOOD AND KINDRED PRODUCTS, EXCEPT MEAT PRODUCTS LUMBER, WOOD AND PAPER PRODUCTS ELECTRICAL MACHINERY,EQUIPMENT AND SUPPLIES MISCELLANEOUS MANUFACTURING TOT. MANUFACTURING	8	120,660	24,890	1,431.15
4810		17	165,935	37,355	2,147.91
4900 4920	TELEPHONE AND TELEGRAPH COMMUNICATIONS ELECTRIC WATER AND SANITARY SERVICE UTILITIES GAS UTILITIES	17	80,096	80,094	4,605.42
TCU- 5020 5040 5080	TOT. TRANSPORTATION, COMMUNICATIONS AND UTILITIES DRUGS, CHEMICALS AND ALLIED PRODUCTS GROCERIES AND RELATED PRODUCTS MACHINERY, EQUIPMENT AND SUPPLIES	21	228,833	227,162	13,061.79
5090 WHSL	MISCELLANEOUS WHOLESALERS TOT. WHOLESALE TRADE	14 17	9,468 11,567	8,496 10,579	488.50 608.31
5300 5310 5400 5600 5700 5800 5813	GENERAL MERCHANDISE, EXCEPT DEPARTMENT STORES DEPARTMENT STORES RETAIL FOOD STORES APPAREL AND ACCESSORY STORES FURNITURE, HOME FURNISHINGS AND APPLIANCE STORES EATING AND DRINKING PLACES LIQUOR DISPENSERS - BY THE DRINK	3	18,156	18,156	1,043.96
5990 RETL	MISCELLANEOUS RETAILERS TOT. RETAIL TRADE	36 47	231,790 286,935	223,593 277,309	12,856.61 15,945,23
6000 6200 6510 6550 6700 FIRE	BANKS SECUTY. AND COMDTY. BROKERS, DELRS., EXCGS., SERV. REAL EST. OPER-LESR-AGT., ETC., AND TITLE ABSTRACT REAL ESTATE SUBDIVIDERS AND DEVELOPERS HOLDING AND OTHER INVESTMENT COMPANIES TOT. FINANCE, INSURANCE AND REAL ESTATE				10,040.20

7000 HOTELS, MOTELS, TRAILER PARKS AND OTHER LODGING

PAGE 92 RUN DATE: 05/12/97 RUN NUMBER: 910.00

* MONTHLY * * EDITED *

LOCATION : 02-318 TI	JERAS
----------------------	-------

SIC CODE		NO. TAX RETURNS	TOTAL REPORTED GROSS RECEIPTS	TAXABLE GROSS RECEIPTS	REPORTED TAX DUE
7200 7300 7391 7500 7600 8100	PERSONAL SERVICES MISCELLANEOUS BUSINESS SERVICES COMMERCIAL RESEARCH AND DEVELOPMENT LABORATORIES AUTOMOBILE RENTAL, REPAIR AND OTHER SERVICES MISCELLANEOUS REPAIR SERVICES LEGAL SERVICES	5 14	9,116 72,457	9,116 61,837	524.15 3,555.66
8200 8900	EDUCATIONAL SERVICES MISCELLANEOUS SERVICES	23	153,531	67,270	3,868.05
8910 SERV		52	345,055	156,233	9,028.52
тот-	TOTAL FOR ALL INDUSTRIES IN THIS LOCATION	201	1,860,085	1,273,163	73,252.03
TEL-	INTERSTATE TELECOMMUNICATIONS	14	14,829	14,822	629.92

	D. 080 Monthly * Edited *	ANALYSIS OF G	TAXATION AND REVEN STATE OF NEW COMBINED REVEN GROSS RECEIPTS TAX BY STA	MEXICO	EM	CATION	PAGE 93 RUN DATE: 05/12/97 RUN NUMBER: 910.00
		E	BUSINESS ACTIVITY REPORTE	DIN	APRIL, 1997		
LOCATI	ION : 02-417	CORRALES					
SIC CODE					TOTAL REPORTED GROSS RECEIPTS	TAXABLE GROSS RECEIPTS	REPORTED TAX DUE
0700 AGRI	AGRICULTURAL SERV TOT. AGRICULTURE	VICES					
1500 1610 1700 CONS	GENERAL BUILDING HIGHWAY CONTRACTO SPECIAL TRADE CON TOT. CONTRACT CON	DRS NTRACTORS		16 28	259,679 1,281,468	66,712 1,047,676	4,086.10 64,170.18
2400 2700 3600 3900 MFG-	LUMBER, WOOD AND PRINTING AND PUBL ELECTRICAL MACHIN MISCELLANEOUS MAN TOT. MANUFACTURIN	LISHING NERY,EQUIPMENT AND NUFACTURING	SUPPLIES				
4810 4920	TELEPHONE AND TEL GAS UTILITIES	EGRAPH COMMUNICAT	IONS				

TCU-TOT. TRANSPORTATION, COMMUNICATIONS AND UTILITIES 19 38,595 38,586 2,362.05 5020 DRUGS, CHEMICALS AND ALLIED PRODUCTS 5070 HARDWARE, PLUMBING AND HEATING EQUIP. AND SUPPLIES 5080 MACHINERY, EQUIPMENT AND SUPPLIES 5090 MISCELLANEOUS WHOLESALERS 12 69,538 11,698 716.54 WHSL TOT. WHOLESALE TRADE 16 70,154 12,225 748.79 5300 GENERAL MERCHANDISE, EXCEPT DEPARTMENT STORES 5310 DEPARTMENT STORES 5599 MISCELLANEOUS VEHICLE AND AUTO ACCESSORY DEALERS 5600 APPAREL AND ACCESSORY STORES 5700 FURNITURE, HOME FURNISHINGS AND APPLIANCE STORES 5800 EATING AND DRINKING PLACES 5990 MISCELLANEOUS RETAILERS 22 323,984 5,161 316.15 RETL TOT. RETAIL TRADE 30 433,354 85,337 5,226.93 6000 BANKS 6200 SECUTY. AND COMDTY. BROKERS, DELRS., EXCGS., SERV. 6300 INSURANCE AGENTS, CARRIERS, BROKERS AND SERVICES REAL EST. OPER-LESR-AGT., ETC., AND TITLE ABSTRACT 6510

FIRE TOT. FINANCE, INSURANCE AND REAL ESTATE 5 37,669 33,584 2,057.00 7300 MISCELLANEOUS BUSINESS SERVICES 10 142,188 89,936 5,508.55 7500 AUTOMOBILE RENTAL, REPAIR AND OTHER SERVICES 7600 MISCELLANEOUS REPAIR SERVICES 7800 MOTION PICTURE THEATERS AND PRODUCTION з 69,551 64,812 3,969.73

* MONTHLY * * EDITED *

BUSINESS ACTIVITY REPORTED IN APRIL, 1997

LOCATION : 02-417 CORRALES

SIC		NO. TAX RETURNS	TOTAL REPORTED GROSS RECEIPTS	TAXABLE GROSS RECEIPTS	REPORTED TAX DUE
8010 8060	PHYSICIANS, DENTISTS AND OTHERS HOSPITALS AND OTHER HEALTH SERVICES	0	1,989-	1,989-	121.83-
8900 8910	MISCELLANEOUS SERVICES ENGINEERING AND ARCHITECTURAL SERVICES	17	36,829	36,772	2,252.28
SERV	TOT. SERVICES	36	327,262	245,444	15,033.45
тот-	TOTAL FOR ALL INDUSTRIES IN THIS LOCATION	140	2,314,779	1,506,510	92,272.41
TEL-	INTERSTATE TELECOMMUNICATIONS	14	11,755	11,755	499.59





		PAGE	95
RUN	DATE:	05/12	2/97
RUN	NUMBER:	910.0	00

* MONTHLY * * EDITED * TAXATION AND REVENUE DEPARTMENT STATE OF NEW MEXICO COMBINED REVENUE SYSTEM ANALYSIS OF GROSS RECEIPTS TAX BY STANDARD INDUSTRIAL CLASSIFICATION

LOCAT	ION : 02-555 STATE FAIRGROUNDS				
SIC CODE		NO. TAX RETURNS	TOTAL REPORTED GROSS RECEIPTS	TAXABLE GROSS RECEIPTS	REPORTED TAX DUE
2400 3200 3900 MFG-	LUMBER, WOOD AND PAPER PRODUCTS STONE, CLAY, GLASS, AND CONCRETE PRODUCTS MISCELLANEOUS MANUFACTURING TOT. MANUFACTURING	1 1 15	8,301 10,873	6,680 9,253	359.06 497.35
4200 TCU-	MOTOR FREIGHT TRANS., WAREHOUSING, TRANS. SERVICES TOT. TRANSPORTATION, COMMUNICATIONS AND UTILITIES				
5090 WHSL	MISCELLANEOUS WHOLESALERS TOT. WHOLESALE TRADE				
5400 5600 5700 5800 5990 RETL	RETAIL FOOD STORES APPAREL AND ACCESSORY STORES FURNITURE, HOME FURNISHINGS AND APPLIANCE STORES EATING AND DRINKING PLACES MISCELLANEOUS RETAILERS TOT. RETAIL TRADE	46 52	206,030 223,351	205,785 222,976	11,060.95 11,984.95
7200 7300 8900 SERV	PERSONAL SERVICES MISCELLANEOUS BUSINESS SERVICES MISCELLANEOUS SERVICES TOT. SERVICES	4 7	182,266 189,635	182,266 189,635	9,796.79 10,192,89
9200 GOVT	STATE GOVT EXCLUDE EDUCATION AND INSTITUTIONS TOT. GOVERNMENT	47 47	323,218 323,218	1,892,107 1,892,107	101,700.77 101,700.77
тот-	TOTAL FOR ALL INDUSTRIES IN THIS LOCATION	129	764,376	2,322,494	124,834.06
TEL-	INTERSTATE TELECOMMUNICATIONS	1	4,095	4,095	174.05

PAGE 96 RUN DATE: 05/12/97 RUN NUMBER: 910.00

* MONTHLY * * EDITED *

SIC CODE		NO. TAX Returns	TOTAL REPORTED GROSS RECEIPTS	TAXABLE GROSS RECEIPTS	REPORTED TAX DUE
0700 AGRI	AGRICULTURAL SERVICES TOT. AGRICULTURE				
1500 1610 1620 1700 CONS	GENERAL BUILDING CONTRACTORS HIGHWAY CONTRACTORS NON-BUILDING HEAVY CONTRACTORS, EXCEPT HIGHWAY SPECIAL TRADE CONTRACTORS TOT. CONTRACT CONSTRUCTION	17 36	104,314 4,277,018	11,169 2,944,261	691.06 182,176.18
2700 2800 3800 3900 MFG-	PRINTING AND PUBLISHING CHEMICALS AND ALLIED PRODUCTS PROF., SCIENTIF., OPTIC., OTHER PRECIS. INSTRUMTS. MISCELLANEOUS MANUFACTURING TOT. MANUFACTURING	3 7	2,700 481,163	1,922 63,965	118.93 3,957.85
4810 4900 TCU-	TELEPHONE AND TELEGRAPH COMMUNICATIONS ELECTRIC WATER AND SANITARY SERVICE UTILITIES TOT. TRANSPORTATION, COMMUNICATIONS AND UTILITIES				
5010 5020 5060 5070	MOTOR VEHICLES AND AUTOMOTIVE EQUIPMENT DRUGS, CHEMICALS AND ALLIED PRODUCTS ELECTRICAL GOODS AND HOUSEHOLD APPLIANCES HARDWARE, PLUMBING AND HEATING EQUIP. AND SUPPLIES	З	32,161	28,247	1,747.78
5080 5090	MACHINERY, EQUIPMENT AND SUPPLIES MISCELLANEOUS WHOLESALERS	19	262,110	27,962	1,792.43
5092 WHSL	PETROLEUM AND PETROLEUM PRODUCTS TOT. WHOLESALE TRADE	27	389,570	83,547	5,231.73
5300 5400 5510 5700 5800	GENERAL MERCHANDISE, EXCEPT DEPARTMENT STORES RETAIL FOOD STORES MOTOR VEHICLE DEALERS FURNITURE, HOME FURNISHINGS AND APPLIANCE STORES EATING AND DRINKING PLACES				
5990 RETL	MISCELLANEOUS RETAILERS TOT. RETAIL TRADE	30 37	95,245 200,880	45,436 150,081	2,811.25 9,286.12
6200 6300 6510 FIRE	SECUTY. AND COMDTY. BROKERS, DELRS., EXCGS., SERV. INSURANCE AGENTS, CARRIERS, BROKERS AND SERVICES REAL EST. OPER-LESR-AGT., ETC., AND TITLE ABSTRACT TOT. FINANCE, INSURANCE AND REAL ESTATE	7	35,679	21,971	1,359.46
7200		,	00,070	21,071	1,000.40
7300	PERSONAL SERVICES MISCELLANEOUS BUSINESS SERVICES	14	239,624	239,267	14,804.64



TAXATION AND REVENUE DEPARTMENT STATE OF NEW MEXICO COMBINED REVENUE SYSTEM ANALYSIS OF GROSS RECEIPTS TAX BY STANDARD INDUSTRIAL CLASSIFICATION

PAGE 97 RUN DATE: 05/12/97 RUN NUMBER: 910.00

* MONTHLY * * EDITED *

BUSINESS ACTIVITY REPORTED IN APRIL, 1997

LOCATION : 02-647 RIO RANCHO (BERN)

SIC CODE		NO. TAX RETURNS	TOTAL REPORTED GROSS RECEIPTS	TAXABLE GROSS RECEIPTS	REPORTED TAX DUE
7500 7600 8010	AUTOMOBILE RENTAL, REPAIR AND OTHER SERVICES MISCELLANEOUS REPAIR SERVICES PHYSICIANS, DENTISTS AND OTHERS	3	14,463	14,463	894.92
8060	HOSPITALS AND OTHER HEALTH SERVICES	4	119,604	73,789	4,565.70
8900 8910	MISCELLANEOUS SERVICES ENGINEERING AND ARCHITECTURAL SERVICES	29	1,989,651	1,098,972	67,998.89
SERV	TOT. SERVICES	54	2,417,183	1,480,332	91,595.58
9999	NONCLASSIFIABLE ESTABLISHMENTS - (SERVICES)				
тот-	TOTAL FOR ALL INDUSTRIES IN THIS LOCATION	174	7,837,198	4,773,893	295,446.10
TEL-	INTERSTATE TELECOMMUNICATIONS	2	1,035	1,035	44.00

	REPORT	NO.	080
--	--------	-----	-----

PAGE 98 RUN DATE: 05/12/97 RUN NUMBER: 910.00

* MONTHLY *

* EDITED *

LOCATION : 02-002 RMDR BERNALILLO CN	BERNALILLO CNTY
--------------------------------------	-----------------

SIC CODE		NO. TAX RETURNS	TOTAL REPORTED GROSS RECEIPTS	TAXABLE GROSS RECEIPTS	REPORTED TAX DUE
0100 0700 AGRI	AGRICULTURAL PRODUCTION AGRICULTURAL SERVICES TOT. AGRICULTURE				
1000 MINE	METAL MINING, EXCEPT COPPER, URANIUM, MOLYBDENUM TOT. MINING				
1500 1610	GENERAL BUILDING CONTRACTORS HIGHWAY CONTRACTORS	113	15,044,774	12,478,091	670,697.35
1620	NON-BUILDING HEAVY CONTRACTORS, EXCEPT HIGHWAY				
1700	SPECIAL TRADE CONTRACTORS	113	4,342,876	2,404,883	129,262.47
CONS	TOT. CONTRACT CONSTRUCTION	232	19,878,793	15,232,094	818,725.06
2000 2300	FOOD AND KINDRED PRODUCTS, EXCEPT MEAT PRODUCTS APPAREL AND TEXTILE MILL PRODUCTS	3	4,428,333	101,571	5,459.43
2400	LUMBER, WOOD AND PAPER PRODUCTS	9	1,941,444	118,350	6,361.29
2700	PRINTING AND PUBLISHING	5	16,371	15,156	814.61
2900	PETROLEUM REFINING AND RELATED INDUSTRIES	0	10,071	15,155	014:01
3200	STONE, CLAY, GLASS, AND CONCRETE PRODUCTS	6	5,169,111	712,332	38,287.87
3400	PRIMARY METAL INDUST., FABRICATED METAL PRODUCTS				
		10	608,346	103,460	5,560.97
3500	MACHINERY, EXCEPT ELECTRICAL				
3600	ELECTRICAL MACHINERY, EQUIPMENT AND SUPPLIES				
3670	ELECTRONIC COMPONENTS AND ACCESSORIES				
3700	TRANSPORTATION EQUIPMENT				
3800	PROF., SCIENTIF., OPTIC., OTHER PRECIS. INSTRUMTS.				
3900	MISCELLANEOUS MANUFACTURING	41	3,138,189	215,659	11,591.71
MFG-	TOT. MANUFACTURING	82	16,422,310	2,356,730	126,674.26
4100	LOCAL AND HIGHWAY PASSENGER TRANSPORTATION	7	650,628	558,624	30,026.06
4200	MOTOR FREIGHT TRANS., WAREHOUSING, TRANS. SERVICES	22	1,520,695	812,919	43,294.57
4500	AIR TRANSPORTATION		· , · _ · , ·	- · - · - · -	
4810	TELEPHONE AND TELEGRAPH COMMUNICATIONS	30	2,352,482	2,326,313	125,039.02
4900	ELECTRIC WATER AND SANITARY SERVICE UTILITIES	10	6,188,867	4,195,022	225,482.44
4920	GAS UTILITIES		0,100,001	4,100,011	220,402:44
TCU-	TOT. TRANSPORTATION, COMMUNICATIONS AND UTILITIES	72	12,335,618	9,203,150	494,269.22
5010 5020	MOTOR VEHICLES AND AUTOMOTIVE EQUIPMENT DRUGS, CHEMICALS AND ALLIED PRODUCTS	6	403,858	78,562	4,222.71
5040 5060	GROCERIES AND RELATED PRODUCTS ELECTRICAL GOODS AND HOUSEHOLD APPLIANCES	3	4,059,219	206,090	11,077.34
5070	HARDWARE, PLUMBING AND HEATING EQUIP. AND SUPPLIES	5	467,044	109,058	5,861.88
5080	MACHINERY, EQUIPMENT AND SUPPLIES	4	699,027	378,802	20,360.62
5090	MISCELLANEOUS WHOLESALERS	45	14,888,036	1,764,692	94,852.17
5090	PETROLEUM AND PETROLEUM PRODUCTS	45			
5092	FEIRULEUM AND FEIRULEUM PRUDUCIS	5	804,906	470,431	25,285.70



TAXATION AND REVENUE DEPARTMENT STATE OF NEW MEXICO COMBINED REVENUE SYSTEM ANALYSIS OF GROSS RECEIPTS TAX BY STANDARD INDUSTRIAL CLASSIFICATION

PAGE 99 RUN DATE: 05/12/97 RUN NUMBER: 910.00

* MONTHLY * * EDITED *

BUSINESS ACTIVITY REPORTED IN APRIL, 1997

LOCATION : 02-002 RMDR BERNALILLO CNTY

SIC		NO. TAX	TOTAL REPORTED	TAXABLE	REPORTED
CODE		RETURNS	GROSS RECEIPTS	GROSS RECEIPTS	
				GRUSS RECEIPTS	TAX DUE
WHSL	TOT. WHOLESALE TRADE	72	21,507,565	0.007.000	
		12	21,507,565	3,027,929	162,751.18
5200	BUILDING MATERIALS	6			
5251	HARDWARE STORES	6	1,344,216	1,007,973	54,178.54
5300	GENERAL MERCHANDISE, EXCEPT DEPARTMENT STORES	•			
5310	DEPARTMENT STORES	9	951,616	713,869	38,370.48
5400	RETAIL FOOD STORES				
5510	MOTOR VEHICLE DEALERS	14	3,402,374	2,823,885	151,783.85
5540		4	73,880	45,089	2,423.52
	GASOLINE SERVICE STATIONS	3	125,330	33,962	1,825.44
5592	MOBILE HOME DEALERS		· -	,	1,025.44
5599	MISCELLANEOUS VEHICLE AND AUTO ACCESSORY DEALERS	14	932,183	628,426	33,777.91
5700	FURNITURE, HOME FURNISHINGS AND APPLIANCE STORES	12	264,317	255,708	
5800	EATING AND DRINKING PLACES	41	2,235,855	2,208,996	13,744.28
5813	LIQUOR DISPENSERS - BY THE DRINK	7	408,478		118,733.52
5910	DRUG AND PROPRIETARY STORES	3	701,261	402,529	21,635.91
5920	PACKAGE LIQUOR STORES	5	701,201	612,111	32,900.96
5990	MISCELLANEOUS RETAILERS	146	0 750 001		
RETL	TOT. RETAIL TRADE	266	8,758,284	5,988,764	321,896.12
		266	19,601,910	15,110,731	812,201.82
6000	BANKS	-			
6200	SECUTY. AND COMDTY. BROKERS, DELRS., EXCGS., SERV.	5	87,189	86,267	4,636.88
6300	INSUBANCE ACENTS, CADDIERS, DELKS., EXCGS., SERV.				•
6510	INSURANCE AGENTS, CARRIERS, BROKERS AND SERVICES				
6550	REAL EST. OPER-LESR-AGT., ETC., AND TITLE ABSTRACT	28	295,808	222,158	11,941.01
6700	REAL ESTATE SUBDIVIDERS AND DEVELOPERS	4	4,656,608	117,499	6,315.55
	HOLDING AND OTHER INVESTMENT COMPANIES				0,010.00
FIRE	TOT. FINANCE, INSURANCE AND REAL ESTATE	41	5,052,791	435,584	23,412.69
			,	100,004	23,412.09
7000	HOTELS, MOTELS, TRAILER PARKS AND OTHER LODGING	8	101,373	46,079	0 470 70
7200	PERSONAL SERVICES	63	725,061	724,981	2,476.76
7300	MISCELLANEOUS BUSINESS SERVICES	106	5,983,897		38,967.74
7391	COMMERCIAL RESEARCH AND DEVELOPMENT LABORATORIES	6		5,224,958	280,841.53
7500	AUTOMOBILE RENTAL, REPAIR AND OTHER SERVICES	54	84,209,335	61,709,763	3,316,899.78
7600	MISCELLANEOUS REPAIR SERVICES	34	1,125,753	520,566	27,980.45
7800	MOTION PICTURE THEATERS AND PRODUCTION	34	323,106	260,244	13,988.13
7900	AMUSEMENT AND RECREATION SERVICES	•			
8010	PHYSICIANS, DENTISTS AND OTHERS	9	561, 1 14	538,061	28,920.76
8060	HOSPITALS AND OTHER HEALTH CERVICES	13	211,089	192,529	10,348,40
8100	HOSPITALS AND OTHER HEALTH SERVICES LEGAL SERVICES	8	159,583	132,099	7,100.33
8200		11	232,354	152,090	8, 174.83
	EDUCATIONAL SERVICES			, = = 5	0,114.00
8900	MISCELLANEOUS SERVICES	184	4,725,560	3,684,521	198,042,26
8910	ENGINEERING AND ARCHITECTURAL SERVICES	16	1,957,841	1,382,040	74,284.65
SERV	TOT. SERVICES	516	100,834,505	75,085,770	
			,,	13,003,110	4,035,859.47

REPORT NO. 080 * MONTHLY * * EDITED *		ION AND REVENUE DEP. STATE OF NEW MEXIC OMBINED REVENUE SYS TS TAX BY STANDARD	O Tem	ICATION	PAGE 100 RUN DATE: 05/12/97 RUN NUMBER: 910.00
	BUSINESS ACT	IVITY REPORTED IN	APRIL, 1997		
LOCATION : 02-002 R	MDR BERNALILLO CNTY				
SIC CODE		NO. TAX Returns	TOTAL REPORTED GROSS RECEIPTS	TAXABLE GROSS RECEIPTS	REPORTED TAX DUE
9999 NONCLASSIFIAB	LE ESTABLISHMENTS - (SERVICES)				
TOT- TOTAL FOR ALL	INDUSTRIES IN THIS LOCATION	1,290	196,590,808	120,523,408	6,477,732.48
TEL- INTERSTATE TE	LECOMMUNICATIONS	33	1,084,127	1,083,755	46,059.59



TAXATION AND REVENUE DEPARTMENT STATE OF NEW MEXICO COMBINED REVENUE SYSTEM ANALYSIS OF GROSS RECEIPTS TAX BY STANDARD INDUSTRIAL CLASSIFICATION PAGE 101 RUN DATE: 05/12/97 RUN NUMBER: 910.00

* MONTHLY * * EDITED *

LOCATION	28-130	RESERVE
LOCATION	20 130	REJERVE

SIC CODE		NO. TAX RETURNS	TOTAL REPORTED GROSS RECEIPTS	TAXABLE GROSS RECEIPTS	REPORTED TAX DUE
1700 CONS	SPECIAL TRADE CONTRACTORS TOT. CONTRACT CONSTRUCTION				
2700 MFG-	PRINTING AND PUBLISHING TOT. MANUFACTURING				
4810 4830 4900 TCU-	TELEPHONE AND TELEGRAPH COMMUNICATIONS RADIO AND TELEVISION BROADCASTING ELECTRIC WATER AND SANITARY SERVICE UTILITIES TOT. TRANSPORTATION, COMMUNICATIONS AND UTILITIES	11	29,018	28,501	1,727.87
5070 5090 WHSL	HARDWARE, PLUMBING AND HEATING EQUIP. AND SUPPLIES MISCELLANEOUS WHOLESALERS TOT. WHOLESALE TRADE	3	361	209	12.67
5300 5540 5592 5800	GENERAL MERCHANDISE, EXCEPT DEPARTMENT STORES GASOLINE SERVICE STATIONS MOBILE HOME DEALERS EATING AND DRINKING PLACES	3	61,464	50,570	3,065.81
5990 RETL	MISCELLANEOUS RETAILERS TOT. RETAIL TRADE	5 12	2,999 127,207	2,999 105,593	178.02 6,397.78
6510 FIRE	REAL EST. OPER-LESR-AGT., ETC., AND TITLE ABSTRACT TOT. FINANCE, INSURANCE AND REAL ESTATE				
7000 7200 7300 7500 7600	HOTELS, MOTELS, TRAILER PARKS AND OTHER LODGING PERSONAL SERVICES MISCELLANEOUS BUSINESS SERVICES AUTOMOBILE RENTAL, REPAIR AND OTHER SERVICES MISCELLANEOUS REPAIR SERVICES				
8900 SERV	8900 MISCELLANEOUS SERVICES	5 11	10,876 26,458	10,876 26,458	659.38 1,604.03
TOT-	TOTAL FOR ALL INDUSTRIES IN THIS LOCATION	41	190,839	168,514	10,212.35
TEL-	INTERSTATE TELECOMMUNICATIONS	7	5,694	5,455	231.86

TAXATION AND REVENUE DEPARTMENT STATE OF NEW MEXICO COMBINED REVENUE SYSTEM ANALYSIS OF GROSS RECEIPTS TAX BY STANDARD INDUSTRIAL CLASSIFICATION

PAGE 102 RUN DATE: 05/12/97 RUN NUMBER: 910.00

* MONTHLY *

* EDITED *

BUSINESS ACTIVITY REPORTED IN APRIL, 1997

LOCATION	:	28-028	RMDR	CATRON	CNTY	

SIC CODE		NO. TAX RETURNS	TOTAL REPORTED GROSS RECEIPTS	TAXABLE GROSS RECEIPTS	REPORTED TAX DUE
0800 AGR I	FORESTRY AND FISHERIES TOT. AGRICULTURE				
1610 1700 CONS	HIGHWAY CONTRACTORS SPECIAL TRADE CONTRACTORS TOT. CONTRACT CONSTRUCTION	9	63,804	11,302-	579.21-
2700 MFG-	PRINTING AND PUBLISHING TOT. MANUFACTURING				
4200 4810 4830 4900 TCU-	MOTOR FREIGHT TRANS., WAREHOUSING, TRANS. SERVICES TELEPHONE AND TELEGRAPH COMMUNICATIONS RADIO AND TELEVISION BROADCASTING ELECTRIC WATER AND SANITARY SERVICE UTILITIES TOT. TRANSPORTATION, COMMUNICATIONS AND UTILITIES	14 20	3,908	3,469	177.78
5070 5090 WHSL	HARDWARE, PLUMBING AND HEATING EQUIP. AND SUPPLIES MISCELLANEOUS WHOLESALERS TOT. WHOLESALE TRADE	6	27,081	1,900	97.35
5251 5300 5400	HARDWARE STORES GENERAL MERCHANDISE, EXCEPT DEPARTMENT STORES RETAIL FOOD STORES	4	7,745	7,639	391.52
5540 5800	GASOLINE SERVICE STATIONS EATING AND DRINKING PLACES	6	25,104	12,921	662.19
5813 5990	LIQUOR DISPENSERS - BY THE DRINK MISCELLANEOUS RETAILERS	3 21	18,844 68,658	18,844 49,828	965.75 2,553.69
RETL	TOT. RETAIL TRADE	39	162,076	121,183	6,210.61
65 10 F I R E	REAL EST. OPER-LESR-AGT., ETC., AND TITLE ABSTRACT TOT. FINANCE, INSURANCE AND REAL ESTATE	6 6	108,332 108,332	108,332 108,332	5,551.99 5,551.99
7000	HOTELS, MOTELS, TRAILER PARKS AND OTHER LODGING	4	8,291	8,291	424.93
7200 7300 7500 7600 7900 8900	PERSONAL SERVICES MISCELLANEOUS BUSINESS SERVICES AUTOMOBILE RENTAL, REPAIR AND OTHER SERVICES MISCELLANEOUS REPAIR SERVICES AMUSEMENT AND RECREATION SERVICES MISCELLANEOUS SERVICES	4	4,921 94,452	291 38,058	14.93 1,950.47
SERV	TOT. SERVICES	25	112,185	51,161	2,622.03
9289 GOVT	STATE GOVERNMENT - SCIENTIFIC RESEARCH				

GOVT TOT. GOVERNMENT

|--|

* MONTHLY *

* EDITED *

REPORT	NO.	080	

TAXATION AND REVENUE DEPARTMENT STATE OF NEW MEXICO COMBINED REVENUE SYSTEM ANALYSIS OF GROSS RECEIPTS TAX BY STANDARD INDUSTRIAL CLASSIFICATION

PAGE 103 RUN DATE: 05/12/97 RUN NUMBER: 910.00

LOCAT	ION : 28-028 RMDR CATRON CNTY				
SIC CODE		NO. TAX RETURNS	TOTAL REPORTED GROSS RECEIPTS	TAXABLE GROSS RECEIPTS	REPORTED TAX DUE
тот-	TOTAL FOR ALL INDUSTRIES IN THIS LOCATION	108	642,753	392,830	20,132.52
TEL-	INTERSTATE TELECOMMUNICATIONS	11	4,913	4,714	200.34

TAXATION AND REVENUE DEPARTMENT STATE OF NEW MEXICO COMBINED REVENUE SYSTEM

PAGE 104 RUN DATE: 05/12/97 RUN NUMBER: 910.00

ANALYSIS OF GROSS RECEIPTS TAX BY STANDARD INDUSTRIAL CLASSIFICATION

* MONTHLY * * EDITED *

LOCATION	:	04-101	ROSWELL
----------	---	--------	---------

SIC CODE		NO. TAX RETURNS	TOTAL REPORTED GROSS RECEIPTS	TAXABLE GROSS RECEIPTS	REPORTED TAX DUE
0100 0700	AGRICULTURAL PRODUCTION AGRICULTURAL SERVICES				
AGRI	TOT. AGRICULTURE	3	964,740	46,331	2,982.56
1310 1381	CRUDE PETROL., NATURAL GAS, NATURAL GAS LIQUIDS OIL AND GAS WELL DRILLING				
1389	OIL AND GAS FIELD SERVICES, EXCEPT DRILLING	6	60,605	59,153	3,807.95
MINE	TOT. MINING	9	91,548	90,095	5,799.89
1500	GENERAL BUILDING CONTRACTORS	34	688,496	565,543	36,392.00
1610 1620	HIGHWAY CONTRACTORS Non-Building heavy contractors, except highway				
1700	SPECIAL TRADE CONTRACTORS	78	1,689,960	733,536	47,221.37
CONS	TOT. CONTRACT CONSTRUCTION	118	3,006,876	1,914,636	123,239.85
CONS	TUT. CONTRACT CONSTRUCTION	110	3,000,876	1,914,636	123,239.05
2000	FOOD AND KINDRED PRODUCTS, EXCEPT MEAT PRODUCTS	6	282,950	44,434	2,860,47
2400	LUMBER, WOOD AND PAPER PRODUCTS	3	63,535	432	27.78
2700	PRINTING AND PUBLISHING	6	332,809	224,845	14,474.41
3200	STONE, CLAY, GLASS, AND CONCRETE PRODUCTS				•
3400	PRIMARY METAL INDUST., FABRICATED METAL PRODUCTS				
3600	ELECTRICAL MACHINERY, EQUIPMENT AND SUPPLIES				
3700	TRANSPORTATION EQUIPMENT	4	97,961	58,218	3.747.81
3900	MISCELLANEOUS MANUFACTURING	38	1,706,544	49,065	3,158.55
MFG-	TOT. MANUFACTURING	61	2,563,512	435,274	28,020.82
4100	LOCAL AND HIGHWAY PASSENGER TRANSPORTATION	3	202.849	202,849	12,583.69
4200	MOTOR FREIGHT TRANS., WAREHOUSING, TRANS. SERVICES	25	621,938	147,274	9,421.93
4810	TELEPHONE AND TELEGRAPH COMMUNICATIONS	31	1,067,598	1,063,718	68,475.44
4830	RADIO AND TELEVISION BROADCASTING	3	193,294	87,095	5,606.72
4900	ELECTRIC WATER AND SANITARY SERVICE UTILITIES	Ŭ	100,204	07,000	0,000.72
4920	GAS UTILITIES				
TCU-	TOT. TRANSPORTATION, COMMUNICATIONS AND UTILITIES	66	4,644,943	3,699,315	237,608.35
5010	MOTOR VEHICLES AND AUTOMOTIVE EQUIPMENT				
5020	DRUGS. CHEMICALS AND ALLIED PRODUCTS	5	508,790	379,501	24,430.35
5040	GROCERIES AND RELATED PRODUCTS	7	1,531,560	385,175	24,795.65
5060	ELECTRICAL GOODS AND HOUSEHOLD APPLIANCES		,,,,,,,,,,,,,,,,,,,,,,,,,,,,,,,,,,,,,,,	000,110	21,100100
5070	HARDWARE, PLUMBING AND HEATING EQUIP. AND SUPPLIES	7	322.701	39,951	2,571.85
5080	MACHINERY, EQUIPMENT AND SUPPLIES	11	285,331	156,057	10,046.20
5090	MISCELLANEOUS WHOLESALERS	54	2,777,180	373,238	24,036.34
5092	PETROLEUM AND PETROLEUM PRODUCTS	7	295,148	143,688	9,249.92
WHSL	TOT. WHOLESALE TRADE	96	6,173,338	1,596,021	102,753.00
5200	BUILDING MATERIALS	3	451,127	372,508	23,980.22



TAXATION AND REVENUE DEPARTMENT STATE DF NEW MEXICO COMBINED REVENUE SYSTEM ANALYSIS OF GROSS RECEIPTS TAX BY STANDARD INDUSTRIAL CLASSIFICATION

PAGE 105 RUN DATE: 05/12/97 RUN NUMBER: 910.00

* MONTHLY * * EDITED *

BUSINESS ACTIVITY REPORTED IN APRIL, 1997

LOCATION : 04-101 ROSWELL

SIC CODE		NO. TAX RETURNS	TOTAL REPORTED GROSS RECEIPTS	TAXABLE GROSS RECEIPTS	REPORTED TAX DUE
5251 5252	HARDWARE STORES FARM EQUIPMENT DEALERS	4	368,070	311,851	20,075.42
5300	GENERAL MERCHANDISE, EXCEPT DEPARTMENT STORES	10	620,243	561,474	36,144,90
5310	DEPARTMENT STORES	6	2,400,532	2,295,836	147,794.43
5400	RETAIL FOOD STORES	13	4,396,198	3 811 263	245 250 06
5510	MOTOR VEHICLE DEALERS	6	1,087,257	110,504 11,394	7,113.68
5540	GASOLINE SERVICE STATIONS	4	17,809	11 394	733.51
5592	MOBILE HOME DEALERS		,	11,004	700.01
5599	MISCELLANEOUS VEHICLE AND AUTO ACCESSORY DEALERS	11	532,113	424.674	27,338.40
5600	APPAREL AND ACCESSORY STORES	19	900,116	895,050	57,618.81
5700	FURNITURE, HOME FURNISHINGS AND APPLIANCE STORES	14	406,943	387,961	24,974,97
5800			2,125,256	1,955,261	125,869.92
5813	LIQUOR DISPENSERS - BY THE DRINK	4	138,688	1,955,261 138,688	8,928.02
5910	DRUG AND PROPRIETARY STORES	3	1,284,084	1,157,508	74,514.59
5920	PACKAGE LIQUOR STORES	3	232,416	228,701	14,722.65
5990	MISCELLANEOUS RETAILERS	185	8,311,557	7,323,775	471,476.74
RETL	EATING AND DRINKING PLACES LIQUOR DISPENSERS - BY THE DRINK DRUG AND PROPRIETARY STORES PACKAGE LIQUOR STORES MISCELLANEOUS RETAILERS TOT. RETAIL TRADE	339	24,084,137	20,502,910	1,319,883.54
			_,,,,,,,,,,,,,,,,,,,,,,,,,,,,,,,,,,,,,,	20,002,010	1,010,000.04
6000 6100	BANKS CREDIT AGENCIES, EXCEPT BANKS AND S-AND-L ASSOC.	6	317,996	295,580	19,027.96
6120	SAVINGS AND LOAN ASSOCIATIONS	4	214,623	35,044	2,255.95
6200	SECUTY. AND COMDTY. BROKERS, DELRS., EXCGS., SERV.	5	77,574	77,574	4,993,80
6300	INSURANCE AGENTS, CARRIERS, BROKERS AND SERVICES	9	64,111	55,664	3,583,40
6510	REAL EST. OPER-LESR-AGT., ETC., AND TITLE ABSTRACT	10	108,572	75,933	4,888.16
6550 6700	REAL ESTATE SUBDIVIDERS AND DEVELOPERS HOLDING AND OTHER INVESTMENT COMPANIES	4	50,350	75,933 6,767	435.64
FIRE	TOT. FINANCE, INSURANCE AND REAL ESTATE	41	888,302	564,936	36,367.77
7000	HOTELS, MOTELS, TRAILER PARKS AND OTHER LODGING	13	510,475	392,075	25,239,79
7200	PERSONAL SERVICES	55	374,838	311,934	20,080.74
7300	MISCELLANEOUS BUSINESS SERVICES	76	1,684,558	1,335,251	85,956.75
7500	AUTOMOBILE RENTAL, REPAIR AND OTHER SERVICES	31	559,776	490,842	31,598.00
7600	MISCELLANEOUS REPAIR SERVICES	20	1,127,411	490,842 1,019,009	65,598.76
7800	MOTION PICTURE THEATERS AND PRODUCTION		, ,	.,,	
7900	AMUSEMENT AND RECREATION SERVICES				
8010	PHYSICIANS, DENTISTS AND OTHERS	68	2,215,785	2,208,749	142,188.18
8060	HOSPITALS AND OTHER HEALTH SERVICES	12	1,075,388	829,947	53,427.84
8100	LEGAL SERVICES	27	790,847	783,612	50,445.01
8200	EDUCATIONAL SERVICES	15	51,825		3,336.24
8600	NONPROFIT MEMBERSHIP ORGANIZATIONS	5	154,113	51,825 2,938	189.13
8900	MISCELLANEOUS SERVICES	214	3,747,085	2,682,282	172,668.97
8910	ENGINEERING AND ARCHITECTURAL SERVICES	6	199,793	195,733	12,600.31
SERV	TOT. SERVICES	548	12,953,357	10,623,851	683,907.47
					,

	MONTHLY * EDITED *	ANALYSIS OF	COMBINED REVEN GROSS RECEIPTS TAX BY STA	RUN NUMBER: 910.00			
·	EDITED		BUSINESS ACTIVITY REPORTE	D IN	APRIL, 1997		
LOCA	TION : 04-101	ROSWELL					
SIC CODE				TAX	TOTAL REPORTED GROSS RECEIPTS	TAXABLE GROSS RECEIPTS	REPORTED TAX DUE
9999	NONCLASSIFIABLE E	STABLISHMENTS -	(SERVICES)	4	5,697	0	0.00
тот-	TOTAL FOR ALL IND	USTRIES IN THIS	LOCATION 1	1,285	55,376,450	39,473,370	2,540,563.25
TEL-	INTERSTATE TELECO	MMUNICATIONS		23	378,387	376,764	16,012.49



.

TAXATION AND REVENUE DEPARTMENT STATE OF NEW MEXICO COMBINED REVENUE SYSTEM ANALYSIS OF GROSS RECEIPTS TAX BY STANDARD INDUSTRIAL CLASSIFICATION

PAGE 107 RUN DATE: 05/12/97 RUN NUMBER: 910.00

* MONTHLY * * EDITED *

LOCAT	ION : 04-201 DEXTER				
SIC CODE		NO. TAX RETURNS	TOTAL REPORTED GROSS RECEIPTS	TAXABLE GROSS RECEIPTS	REPORTED TAX DUE
0100 0700 AGRI	AGRICULTURAL PRODUCTION AGRICULTURAL SERVICES TOT. AGRICULTURE	з	100,812	20,956	1,322.83
1500 1610 1700 CONS	GENERAL BUILDING CONTRACTORS HIGHWAY CONTRACTORS SPECIAL TRADE CONTRACTORS TOT. CONTRACT CONSTRUCTION	7 13	65,141 304,371	41,248 224,878	2,603.77 14,195.40
2400 3600 MFG-	LUMBER, WOOD AND PAPER PRODUCTS ELECTRICAL MACHINERY,EQUIPMENT AND SUPPLIES TOT. MANUFACTURING				
4100 4200 4500	LOCAL AND HIGHWAY PASSENGER TRANSPORTATION MOTOR FREIGHT TRANS., WAREHOUSING, TRANS. SERVICES AIR TRANSPORTATION				
4810 4900 4920 TCU-	TELEPHONE AND TELEGRAPH COMMUNICATIONS ELECTRIC WATER AND SANITARY SERVICE UTILITIES GAS UTILITIES	11	43,535	42,569	2,687.15
	TOT. TRANSPORTATION, COMMUNICATIONS AND UTILITIES	18	182,156	128,371	8,103.41
5040 5080 5090	GROCERIES AND RELATED PRODUCTS MACHINERY, EQUIPMENT AND SUPPLIES MISCELLANEOUS WHOLESALERS				
WHSL	TOT. WHOLESALE TRADE	4	73,567	72,942	4,604.49
5300 5310 5400 5800 5813 5990 RETL	GENERAL MERCHANDISE, EXCEPT DEPARTMENT STORES DEPARTMENT STORES RETAIL FOOD STORES	4	10,793	10,793	681.33
	EATING AND DRINKING PLACES LIQUOR DISPENSERS - BY THE DRINK MISCELLANEOUS RETAILERS TOT. RETAIL TRADE	5	15,873	15,873	1,001.99
		7 19	41,469 161,872	29,842 150,245	1,883.77 9,484.18
6000 6300 FIRE	BANKS INSURANCE AGENTS, CARRIERS, BROKERS AND SERVICES TOT. FINANCE, INSURANCE AND REAL ESTATE				
7200 7300 7600	PERSONAL SERVICES MISCELLANEOUS BUSINESS SERVICES MISCELLANEOUS REPAIR SERVICES	3	4,295	4,220	266.39
7900 8900	AMUSEMENT AND RECREATION SERVICES MISCELLANEOUS SERVICES	11	39,124	38,466	2,428.20

PAGE 108 RUN DATE: 05/12/97 RUN NUMBER: 910.00

> REPORTED TAX DUE

> > 5,906.81

44,904.66

472.29

* MONTHLY * * EDITED *

-

LOCAT	ION : 04-201	DEXTER				
SIC CODE			ND. TAX RETURNS	TOTAL REPORTED GROSS RECEIPTS	TAXABLE GROSS RECEIPTS	
SERV	TOT. SERVICES		17	94,305	93,573	
9999	NONCLASSIFIABLE ES	TABLISHMENTS - (SERVICES)				
TOT-	TOTAL FOR ALL INDU	STRIES IN THIS LOCATION	79	942,581	711,361	
TEL-	INTERSTATE TELECOM	MUNICATIONS	11	11,555	11,113	

TAXATION AND REVENUE DEPARTMENT

* MONTHLY * * EDITED * STATE OF NEW MEXICO COMBINED REVENUE SYSTEM ANALYSIS OF GROSS RECEIPTS TAX BY STANDARD INDUSTRIAL CLASSIFICATION PAGE 109 RUN DATE: 05/12/97 RUN NUMBER: 910.00

LOCAT	ION : 04-300 HAGERMAN				
SIC CODE		NO. TAX RETURNS	TOTAL REPORTED GROSS RECEIPTS	TAXABLE GROSS RECEIPTS	REPORTED TAX DUE
1500 1700 CONS 3600 MFG-	GENERAL BUILDING CONTRACTORS SPECIAL TRADE CONTRACTORS TOT. CONTRACT CONSTRUCTION ELECTRICAL MACHINERY,EQUIPMENT AND SUPPLIES TOT. MANUFACTURING	8	99,590	99,003	6,435.19
4100 4810 4900 4920	LOCAL AND HIGHWAY PASSENGER TRANSPORTATION TELEPHONE AND TELEGRAPH COMMUNICATIONS ELECTRIC WATER AND SANITARY SERVICE UTILITIES GAS UTILITIES	13	34,214	33,753	2,193.93
TCU- 5040 5090 WHSL	TOT. TRANSPORTATION, COMMUNICATIONS AND UTILITIES GROCERIES AND RELATED PRODUCTS MISCELLANEOUS WHOLESALERS TOT. WHOLESALE TRADE	18	132,363	118,341	7,692.14
5251 5300 5400 5800 5990 RETL	HARDWARE STORES GENERAL MERCHANDISE, EXCEPT DEPARTMENT STORES RETAIL FOOD STORES EATING AND DRINKING PLACES MISCELLANEOUS RETAILERS TOT. RETAIL TRADE	6 13	27,489 206,663	24,302 186,208	1,579.66 12,103.55
7200 7300 8060 8900 SERV	PERSONAL SERVICES MISCELLANEOUS BUSINESS SERVICES HOSPITALS AND OTHER HEALTH SERVICES MISCELLANEOUS SERVICES TOT. SERVICES	5 10	53,970 80,768	53,970 75,907	3,508.03 4,933.98
TOT-	TOTAL FOR ALL INDUSTRIES IN THIS LOCATION	54	524,258	483, 194	31,407.61
TEL-	INTERSTATE TELECOMMUNICATIONS	13	9,060	8,848	376.05

PAGE 110 RUN DATE: 05/12/97 RUN NUMBER: 910.00

* MONTHLY * * EDITED *

LOCAT	ION : 04-400 LAKE ARTHUR				
SIC CODE		NO. TAX Returns	TOTAL REPORTED GROSS RECEIPTS	TAXABLE GROSS RECEIPTS	REPORTED TAX DUE
0100 0700 AGRI	AGRICULTURAL PRODUCTION AGRICULTURAL SERVICES TOT. AGRICULTURE	3	0	0	0.00
3900 MFG-	MISCELLANEOUS MANUFACTURING TOT. MANUFACTURING				
4810 4900 4920	TELEPHONE AND TELEGRAPH COMMUNICATIONS ELECTRIC WATER AND SANITARY SERVICE UTILITIES GAS UTILITIES	6	8,251	6,141	356.93
TCU-	TOT. TRANSPORTATION, COMMUNICATIONS AND UTILITIES	9	28,153	22,051	1,281.73
5040 5090 WHSL	GROCERIES AND RELATED PRODUCTS MISCELLANEOUS WHOLESALERS TOT. WHOLESALE TRADE				
5300 5600	GENERAL MERCHANDISE, EXCEPT DEPARTMENT STORES				
5990 RETL	MISCELLANEOUS RETAILERS TOT. RETAIL TRADE	3	5,080	4,972	288.98
7300 8900	MISCELLANEOUS BUSINESS SERVICES MISCELLANEOUS SERVICES				
SERV	TOT. SERVICES	7	2,204	2,159	125.48
тот-					
101-	TOTAL FOR ALL INDUSTRIES IN THIS LOCATION	25	37,026	29,182	1,696.19
TEL-	INTERSTATE TELECOMMUNICATIONS	6	490	490	20.80



TAXATION AND REVENUE DEPARTMENT STATE OF NEW MEXICO COMBINED REVENUE SYSTEM ANALYSIS OF GROSS RECEIPTS TAX BY STANDARD INDUSTRIAL CLASSIFICATION

PAGE 111 RUN DATE: 05/12/97 RUN NUMBER: 910.00

* MONTHLY * * EDITED *

BUSINESS ACTIVITY REPORTED IN APRIL, 1997

LOCATION : 04-004 RMDR CHAVES CNTY

SIC CODE		NO. TAX RETURNS	TOTAL REPORTED GROSS RECEIPTS	TAXABLE GROSS RECEIPTS	REPORTED TAX DUE
0100 0700 AGRI	AGRICULTURAL PRODUCTION AGRICULTURAL SERVICES TOT. AGRICULTURE	4	403,236	69,696	4,138.20
1001				03,030	4,138.20
1381 1389 MINE	OIL AND GAS WELL DRILLING OIL AND GAS FIELD SERVICES, EXCEPT DRILLING TOT. MINING	4 13	339,299 141,710	339,299 141,710	20,145.88 8,414.03
	IOT. MINING	17	481,009	481,009	28,559.91
1500 1610	GENERAL BUILDING CONTRACTORS HIGHWAY CONTRACTORS	11	356,130	331,798	19,700.50
1620	NON-BUILDING HEAVY CONTRACTORS, EXCEPT HIGHWAY				
1700 CONS	SPECIAL TRADE CONTRACTORS TOT. CONTRACT CONSTRUCTION	19	394,458	509,813	30,270.17
00113		34	1,539,537	1,629,572	96,755.85
2400 2700	LUMBER, WOOD AND PAPER PRODUCTS PRINTING AND PUBLISHING				
3200 3900	STONE, CLAY, GLASS, AND CONCRETE PRODUCTS				
3900 MFG-	MISCELLANEOUS MANUFACTURING TOT. MANUFACTURING	6	69,087	18,081	1,073.55
in a	TOT. MANOFACTORING	9	455,212	78,062	4,634.90
4100	LOCAL AND HIGHWAY PASSENGER TRANSPORTATION				
4200 4500	MOTOR FREIGHT TRANS., WAREHOUSING, TRANS. SERVICES	10	34,712	4,977	295.50
4810	AIR TRANSPORTATION TELEPHONE AND TELEGRAPH COMMUNICATIONS	22	100.000		
4830	RADIO AND TELEVISION BROADCASTING	22	183,233 41,813	175,528 25,075	10,421.96
4900	ELECTRIC WATER AND SANITARY SERVICE UTILITIES	6	1,006,985	949,177	1,488.81 56,357.38
4920	GAS UTILITIES	0	1,000,000	343,177	56,357.38
TCU-	TOT. TRANSPORTATION, COMMUNICATIONS AND UTILITIES	45	1,478,484	1,344,431	79,825.55
5010 5080	MOTOR VEHICLES AND AUTOMOTIVE EQUIPMENT MACHINERY, EQUIPMENT AND SUPPLIES				
5090 WHSL	MISCELLANEOUS WHOLESALERS TOT. WHOLESALE TRADE	7			
	IOT. WHOELSKEE TRADE	/	1,067,199	13,469	799.73
5252	FARM EQUIPMENT DEALERS				
5300 5400	GENERAL MERCHANDISE, EXCEPT DEPARTMENT STORES				
5400 5600	RETAIL FOOD STORES APPAREL AND ACCESSORY STORES	3	827,874	146,612	8,705.11
5700	FURNITURE, HOME FURNISHINGS AND APPLIANCE STORES				
5800	EATING AND DRINKING PLACES	4	32,960	31,391	1 962 94
5813	LIQUOR DISPENSERS - BY THE DRINK	-	52,360	31,331	1,863.84
5990	MISCELLANEOUS RETAILERS	29	479,221	263,031	15,610.92
RETL	TOT. RETAIL TRADE	42	1,438,497	482,692	28,653.31

TAXATION AND REVENUE DEPARTMENT STATE OF NEW MEXICO COMBINED REVENUE SYSTEM ANALYSIS OF GROSS RECEIPTS TAX BY STANDARD INDUSTRIAL CLASSIFICATION

PAGE 112 RUN DATE: 05/12/97 RUN NUMBER: 910.00

* MONTHLY * * EDITED *

BUSINESS ACTIVITY REPORTED IN APRIL, 1997

LOCATION : 04-004 RMDR CHAVES CNTY

SIC COD		NO. TAX RETURNS	TOTAL REPORTED GROSS RECEIPTS	TAXABLE GROSS RECEIPTS	REPORTED TAX DUE
620 651 FIR	O REAL EST. OPER-LESR-AGT., ETC., AND TITLE ABSTRACT	3	10,725	10,725	636.78
700					
730		6	32,679	32,646	1,938.37
750		13	170,200	156,842	9,312.46
760 790 810	AMUSEMENT AND RECREATION SERVICES	6	62,304	55,296	3,283.20
890	D MISCELLANEOUS SERVICES	27	251,520	220,081	13,067.33
SER	V TOT. SERVICES	57	610,061	556,756	33,057.42
тот	- TOTAL FOR ALL INDUSTRIES IN THIS LOCATION	218	7,483,960	4,666,412	277,061.65
TEL	- INTERSTATE TELECOMMUNICATIONS				
	INTERSTATE TELECOMMUNICATIONS	26	96,021	95,965	4,078.53



TAXATION AND REVENUE DEPARTMENT STATE OF NEW MEXICO COMBINED REVENUE SYSTEM * EDITED * ANALYSIS OF GROSS RECEIPTS TAX BY STANDARD INDUSTRIAL CLASSIFICATION

PAGE 113 RUN DATE: 05/12/97 RUN NUMBER: 910.00

BUSINESS ACTIVITY REPORTED IN APRIL, 1997

		EPURIED IN	APRIL, 1997		
LOCAT	ION : 33-131 MILAN (C.)				
SIC					
CODE		NO. TAX	TOTAL REPORTED	TAXABLE	REPORTED
		RETURNS	GROSS RECEIPTS	GROSS RECEIPTS	TAX DUE
1500					
1700	GENERAL BUILDING CONTRACTORS SPECIAL TRADE CONTRACTORS	12	40,109	39,906	2,519.09
CONS	TOT. CONTRACT CONSTRUCTION	6	33,256	20,667	1,304.62
-	Ser Contract Construction	18	73,364	60,574	3,823.71
2400	LUMBER, WOOD AND PAPER PRODUCTS				
2900	PETROLEUM REFINING AND RELATED INDUSTRIES				
3400 3600	PRIMARY METAL INDUST., FABRICATED METAL PRODUCTS				
3900	ELECTRICAL MACHINERY, EQUIPMENT AND SUPPLIES				
MFG-	TOT. MANUFACTURING				
4810 4900	TELEPHONE AND TELEGRAPH COMMUNICATIONS	16	42,546	42,174	
4900	ELECTRIC WATER AND SANITARY SERVICE UTILITIES	-	12,540	42,174	2,662.27
TCU-	TOT. TRANSPORTATION, COMMUNICATIONS AND UTILITIES				
	TOT: TRANSFORTATION, COMMONICATIONS AND UTILITIES	19	225,454	191,280	12,074.56
5020	DRUGS, CHEMICALS AND ALLIED PRODUCTS				,
5040	GROCERIES AND RELATED PRODUCTS				
5070	HARDWARE, PLUMBING AND HEATING EQUIP. AND SUPPLIES				
5080 5090	MACHINERY, EQUIPMENT AND SUPPLIES				
5092	MISCELLANEOUS WHOLESALERS PETROLEUM AND PETROLEUM PRODUCTS	6	55,189	9,758	615,97
WHSL	TOT. WHOLESALE TRADE	3	219,697	19,251	1,215.24
	TOTA MIDELSALE TRADE	13	509,966	94,153	5,943.42
5300	GENERAL MERCHANDISE, EXCEPT DEPARTMENT STORES	4	1 072 050		,
5310	DEPARTMENT STORES	4	1,073,952	875,611	55,272.96
5400 5540	RETAIL FOOD STORES	4	188,619	165,001	
5600	GASOLINE SERVICE STATIONS		100,010	165,001	10,415.66
5700	APPAREL AND ACCESSORY STORES				
5800	FURNITURE, HOME FURNISHINGS AND APPLIANCE STORES EATING AND DRINKING PLACES	_			
5813	LIQUOR DISPENSERS - BY THE DRINK	3	1,661,294	455,539	28,755.91
5990	MISCELLANEOUS RETAILERS	19	047 040		· · · · · · ·
RETL	TOT. RETAIL TRADE	38	317,643 3,536,975	119,769	7,560.45
6400			3, 538, 975	1,648,639	104,070.36
6100 FIRE	CREDIT AGENCIES, EXCEPT BANKS AND S-AND-L ASSOC.				
TINE	TOT. FINANCE, INSURANCE AND REAL ESTATE				
7000	HOTELS, MOTELS, TRAILER PARKS AND OTHER LODGING				
7200	PERSONAL SERVICES				

7200PERSONAL SERVICES7300MISCELLANEOUS BUSINESS SERVICES7500AUTOMOBILE RENTAL, REPAIR AND OTHER SERVICES440,87738,0302,400.67

REPORT N	080 .00
----------	---------

PAGE 114 RUN DATE: 05/12/97 RUN NUMBER: 910.00

* MONTHLY * * EDITED *

BUSINESS ACTIVITY REPORTED IN APRIL, 1997

LOCATION : 33-131 MILAN (C.)

SIC CODE		NO. TAX Returns	TOTAL REPORTED GROSS RECEIPTS	TAXABLE GROSS RECEIPTS	REPORTED TAX DUE
7600 7800 7900 8060 8100	MISCELLANEOUS REPAIR SERVICES MOTION PICTURE THEATERS AND PRODUCTION AMUSEMENT AND RECREATION SERVICES HOSPITALS AND OTHER HEALTH SERVICES LEGAL SERVICES				
8900 SERV	MISCELLANEOUS SERVICES TOT. SERVICES	7 24	35,907 151,835	19,920 116,009	1,257.45 7,323.09
тот-	TOTAL FOR ALL INDUSTRIES IN THIS LOCATION	124	4,688,077	2,150,348	135,740.76
TEL-	INTERSTATE TELECOMMUNICATIONS	17	16,580	16,565	704.03



TAXATION AND REVENUE DEPARTMENT STATE OF NEW MEXICO COMBINED REVENUE SYSTEM ANALYSIS OF GROSS RECEIPTS TAX BY STANDARD INDUSTRIAL CLASSIFICATION

PAGE 115 RUN DATE: 05/12/97 RUN NUMBER: 910.00

* MONTHLY * * EDITED *

BUSINESS ACTIVITY REPORTED IN APRIL, 1997

LOCATION : 33-156 GRANTS GOLF COURSE

SIC	NO. TAX	TOTAL REPORTED	TAXABLE	REPORTED
CODE	RETURNS	GROSS RECEIPTS	GROSS RECEIPTS	TAX DUE

REPO	RT	NO.	080

* MONTHLY * * EDITED *

LOCATION	:	33-227	GRANTS	(C.))
----------	---	--------	--------	------	---

SIC CODE		NO. TAX RETURNS	TOTAL REPORTED GROSS RECEIPTS	TAXABLE GROSS RECEIPTS	REPORTED TAX DUE
1500 1610 1700	GENERAL BUILDING CONTRACTORS HIGHWAY CONTRACTORS SPECIAL TRADE CONTRACTORS	20	303,769	257,456	16,251.91
CONS	TOT. CONTRACT CONSTRUCTION	35	445,692	351,481	22,187.21
2000 2400 2700 2800 3200 3500 3600 3700	FOOD AND KINDRED PRODUCTS, EXCEPT MEAT PRODUCTS LUMBER, WOOD AND PAPER PRODUCTS PRINTING AND PUBLISHING CHEMICALS AND ALLIED PRODUCTS PETROLEUM REFINING AND RELATED INDUSTRIES STONE, CLAY, GLASS, AND CONCRETE PRODUCTS MACHINERY, EXCEPT ELECTRICAL ELECTRICAL MACHINERY, EQUIPMENT AND SUPPLIES TRANSPORTATION EQUIPMENT				
3800 3900	PROF., SCIENTIF., OPTIC., OTHER PRECIS. INSTRUMTS. MISCELLANEOUS MANUFACTURING	7	005 044		
MFG-	TOT. MANUFACTURING	19	285,244 811,777	28,249 71,020	1,783.23 4,483.13
4100	LOCAL AND HIGHWAY PASSENGER TRANSPORTATION				
4200 4810	MOTOR FREIGHT TRANS., WAREHOUSING, TRANS. SERVICES TELEPHONE AND TELEGRAPH COMMUNICATIONS	3 25	26,494	11,550	729.10
4900 4920	ELECTRIC WATER AND SANITARY SERVICE UTILITIES GAS UTILITIES	25	260,825	258,596	16,321.90
TCU-	TOT. TRANSPORTATION, COMMUNICATIONS AND UTILITIES	33	980,777	862,133	54,420.15
5020	DRUGS, CHEMICALS AND ALLIED PRODUCTS				
5040 5070 5080	GROCERIES AND RELATED PRODUCTS HARDWARE, PLUMBING AND HEATING EQUIP. AND SUPPLIES MACHINERY, EQUIPMENT AND SUPPLIES	3	2,730	837	52.83
5090	MISCELLANEOUS WHOLESALERS	6	20,366	2,510	161.71
5092 WHSL	PETROLEUM AND PETROLEUM PRODUCTS TOT. WHOLESALE TRADE	14	27,909	7 405	
		14	27,909	7,105	451.81
5200 5300 5310	BUILDING MATERIALS GENERAL MERCHANDISE, EXCEPT DEPARTMENT STORES DEPARTMENT STORES	8	695,834	690,162	43,566.48
5400	RETAIL FOOD STORES	3	1,221,884	1,101,294	69,519.17
5510 5540	MOTOR VEHICLE DEALERS GASOLINE SERVICE STATIONS	4	295,187	116,138	7,331.24
5599	MISCELLANEOUS VEHICLE AND AUTO ACCESSORY DEALERS	5	344,108	68,589	4,329.70
5600 5700	APPAREL AND ACCESSORY STORES FURNITURE, HOME FURNISHINGS AND APPLIANCE STORES	4	70,399	70,399	4,443.92

REPORT	NO.	080
--------	-----	-----

PAGE 117 RUN DATE: 05/12/97 RUN NUMBER: 910.00

* MONTHLY * * EDITED *

SIC CODE		NO. TAX RETURNS	TOTAL REPORTED GROSS RECEIPTS	TAXABLE GROSS RECEIPTS	REPORTED TAX DUE
5800 5813 5910	EATING AND DRINKING PLACES LIQUOR DISPENSERS - BY THE DRINK DRUG AND PROPRIETARY STORES	14 4	385,316 70,614	380,806 70,614	24,038.36 4,457.48
5990 RETL	MISCELLANEOUS RETAILERS TOT. RETAIL TRADE	49 97	467,091 4,139,950	338,946 3,241,011	21,394.83 204,587.67
6000 6120 6300 6510 FIRE	BANKS SAVINGS AND LOAN ASSOCIATIONS INSURANCE AGENTS, CARRIERS, BROKERS AND SERVICES REAL EST. OPER-LESR-AGT., ETC., AND TITLE ABSTRACT TOT. FINANCE, INSURANCE AND REAL ESTATE				
7000 7200 7500 7500 7600 7900 8010 8060 8200 8900 8910 SERV	HOTELS, MOTELS, TRAILER PARKS AND OTHER LODGING PERSONAL SERVICES MISCELLANEOUS BUSINESS SERVICES AUTOMOBILE RENTAL, REPAIR AND OTHER SERVICES MISCELLANEOUS REPAIR SERVICES AMUSEMENT AND RECREATION SERVICES PHYSICIANS, DENTISTS AND OTHERS HOSPITALS AND OTHER HEALTH SERVICES EDUCATIONAL SERVICES MISCELLANEOUS SERVICES ENGINEERING AND ARCHITECTURAL SERVICES TOT. SERVICES	12 24 18 5 6 7 38 130	426,037 29,425 922,196 80,347 24,493 100,516 138,230 304,924 79,985 2,109,692	423,577 28,259 913,054 63,992 23,035 96,648 136,952 304,924 74,725 2,068,703	26,738.30 1,783.82 57,636.55 4,039.47 1,454.06 6,100.91 8,645.06 19,248.31 4,717.03 130,586.88
9999	NONCLASSIFIABLE ESTABLISHMENTS - (SERVICES)				
TOT-	TOTAL FOR ALL INDUSTRIES IN THIS LOCATION	341	8,708,449	6,788,637	428,532.94
TEL-	INTERSTATE TELECOMMUNICATIONS	21	75,493	75,419	3,205.31

PAGE 118 RUN DATE: 05/12/97 RUN NUMBER: 910.00

* MONTHLY * * EDITED *

BUSINESS ACTIVITY REPORTED IN APRIL, 1997

LOCATION : 33-033 RMDR CIBOLA CNTY

SIC CODE		ND. TAX RETURNS	TOTAL REPORTED GROSS RECEIPTS	TAXABLE GROSS RECEIPTS	REPORTED TAX DUE
1500 1700 CONS	GENERAL BUILDING CONTRACTORS SPECIAL TRADE CONTRACTORS TOT. CONTRACT CONSTRUCTION	22 10 32	176,360 58,657 235,017	176,360 3,176 179,535	10,140.66 182.60 10,323.26
2700 3500 3600 3900 MFG-	PRINTING AND PUBLISHING MACHINERY, EXCEPT ELECTRICAL ELECTRICAL MACHINERY,EQUIPMENT AND SUPPLIES MISCELLANEOUS MANUFACTURING TOT. MANUFACTURING	13 17	448,486 470,881	391,775 392,013	22,522.30 22,536.00
4810 4900 4920	TELEPHONE AND TELEGRAPH COMMUNICATIONS ELECTRIC WATER AND SANITARY SERVICE UTILITIES GAS UTILITIES	19	159,715	157,754	9,070.79
TCU- 5020 5040 5080 5090 5092 WHSL	TOT. TRANSPORTATION, COMMUNICATIONS AND UTILITIES DRUGS, CHEMICALS AND ALLIED PRODUCTS GROCERIES AND RELATED PRODUCTS MACHINERY, EQUIPMENT AND SUPPLIES MISCELLANEOUS WHOLESALERS PETROLEUM AND PETROLEUM PRODUCTS TOT. WHOLESALE TRADE	24	718,383	462,571	26,597.80
5300 5310	GENERAL MERCHANDISE, EXCEPT DEPARTMENT STORES Department stores	4	164,535	21,078	1,212.00
5400 5700	RETAIL FOOD STORES FURNITURE, HOME FURNISHINGS AND APPLIANCE STORES	5	143,733	138,044	7,937.52
5800 5813	EATING AND DRINKING PLACES LIQUOR DISPENSERS - BY THE DRINK PACKAGE LIQUOR STORES	3 4	2,225 47,844	2,225 47,600	127.92 2,737.01
5920 5990 RETL	MISCELLANEOUS RETAILERS TOT. RETAIL TRADE	26 46	109,962 472,690	104,989 318,328	6,036.89 18,303.85
6000 F I R E	BANKS TOT. FINANCE, INSURANCE AND REAL ESTATE				
7200 7300 7500	PERSONAL SERVICES MISCELLANEOUS BUSINESS SERVICES	3 7	3,534 41,598	3,534 40,989	203.19 2,356.86
7600 7900	AUTOMOBILE RENTAL, REPAIR AND OTHER SERVICES MISCELLANEOUS REPAIR SERVICES AMUSEMENT AND RECREATION SERVICES	4	14,214	7,001	402.57
8010 8900	PHYSICIANS, DENTISTS AND OTHERS MISCELLANEOUS SERVICES	29	117,496	105,123	6,032.65



NEIOKI NO. OOL	RE	PORT	NO.	080
----------------	----	------	-----	-----

PAGE 119 RUN DATE: 05/12/97 RUN NUMBER: 910.00

* MONTHLY * * EDITED *

LOCAT	ION : 33-033 RMDR CIBOLA CNTY				
SIC CODE		NO. TAX RETURNS	TOTAL REPORTED GROSS RECEIPTS	TAXABLE GROSS RECEIPTS	REPORTED TAX DUE
SERV	TOT. SERVICES	49	234,248	210,884	12,113.89
TOT-	TOTAL FOR ALL INDUSTRIES IN THIS LOCATION	179	2,407,719	1,790,555	102,940.14
TEL-	INTERSTATE TELECOMMUNICATIONS	21	43,721	43,640	1,854.71

* MONTHLY * * EDITED *

BUSINESS ACTIVITY REPORTED IN APRIL, 1997

LOCATI	ION : 09-102 RATON				
SIC CODE		NO. TAX RETURNS	TOTAL REPORTED GROSS RECEIPTS	TAXABLE GROSS RECEIPTS	REPORTED TAX DUE
1500 1700 CONS	GENERAL BUILDING CONTRACTORS SPECIAL TRADE CONTRACTORS TOT, CONTRACT CONSTRUCTION	12 11 23	695,896 429,694 1,125,590	693,813 300,954 994,767	48,133.29 20,878.67 69,011.96
2700 3400 3600 3700 3900	PRINTING AND PUBLISHING PRIMARY METAL INDUST., FABRICATED METAL PRODUCTS ELECTRICAL MACHINERY,EQUIPMENT AND SUPPLIES TRANSPORTATION EQUIPMENT MISCELLANEOUS MANUFACTURING	3	1, 173	1, 168	81.05
MFG-	TOT. MANUFACTURING	10	99,570	78,260	5,429.26
4200 4810 4900	MOTOR FREIGHT TRANS., WAREHOUSING, TRANS. SERVICES TELEPHONE AND TELEGRAPH COMMUNICATIONS ELECTRIC WATER AND SANITARY SERVICE UTILITIES	18	178,096	178,034	12,349.89
4920 TCU-	GAS UTILITIES Tot. Transportation, communications and utilities	3 25	263,398 638,852	136,980 327,372	9,503.01 22,710.18
5020 5040 5080	DRUGS, CHEMICALS AND ALLIED PRODUCTS GROCERIES AND RELATED PRODUCTS MACHINERY, EQUIPMENT AND SUPPLIES	4	182,006	9,606	666.40
5090 5092	MISCELLANEOUS WHOLESALERS PETROLEUM AND PETROLEUM PRODUCTS	16	36,866	9,519	664.02
WHSL	TOT. WHOLESALE TRADE	24	630,916	81,846	5,681.69
5200 5251 5300 5310 5400 5540 5599 5600	BUILDING MATERIALS HARDWARE STORES GENERAL MERCHANDISE, EXCEPT DEPARTMENT STORES DEPARTMENT STORES RETAIL FOOD STORES GASOLINE SERVICE STATIONS MISCELLANEOUS VEHICLE AND AUTO ACCESSORY DEALERS APPAREL AND ACCESSORY STORES	3 5 4 7 6 3	446,911 121,772 35,846 619,489 1,111,600 98,531 232,508	220,312 104,912 35,809 615,280 925,670 84,313 188,138	15,284.16 7,278.28 2,484.24 42,685.07 64,218.33 5,845.13 13,052.08
5700 5800 5813 5910 5920	FURNITURE, HOME FURNISHINGS AND APPLIANCE STORES EATING AND DRINKING PLACES LIQUOR DISPENSERS - BY THE DRINK DRUG AND PROPRIETARY STORES PACKAGE LIQUOR STORES	4 10 4	51,175 377,900 50,577	38,037 376,804 50,577	2,638.79 26,140.80 3,508.77
5990 RETL	MISCELLANEOUS RETAILERS TOT. RETAIL TRADE	57 110	476,433 3,873,108	352,585 3,201,354	24,460.58 222,089.89

6000 BANKS

6100 CREDIT AGENCIES, EXCEPT BANKS AND S-AND-L ASSOC.

TAXATION AND REVENUE DEPARTMENT STATE OF NEW MEXICO COMBINED REVENUE SYSTEM

* MONTHLY * * EDITED *

ANALYSIS OF GROSS RECEIPTS TAX BY STANDARD INDUSTRIAL CLASSIFICATION

RATON

BUSINESS ACTIVITY REPORTED IN APRIL, 1997

LOCATION : 09-102

SIC CODE		ND. TAX RETURNS	TOTAL REPORTED GROSS RECEIPTS	TAXABLE GROSS RECEIPTS	REPORTED TAX DUE
6200 6300 6510	SECUTY. AND COMDTY. BROKERS, DELRS., EXCGS., SERV. INSURANCE AGENTS, CARRIERS, BROKERS AND SERVICES				
6700	REAL EST. OPER-LÉSR-AGT., ÉTC., AND TITLÉ ABSTRACT HOLDING AND OTHER INVESTMENT COMPANIES	9	49,036	45,225	3,137.49
FIRE	TOT. FINANCE, INSURANCE AND REAL ESTATE	16	100,776	91,140	6,322.82
7000	HOTELS, MOTELS, TRAILER PARKS AND OTHER LODGING	15	252,116	248,016	17,206.10
7200	PERSONAL SERVICES	19	89,044	89,024	6,175.53
7300	MISCELLANEOUS BUSINESS SERVICES	11	233,362	215,631	14,959.41
7500	AUTOMOBILE RENTAL, REPAIR AND OTHER SERVICES	12	94,118	87,323	6,058.06
7600	MISCELLANEOUS REPAIR SERVICES	11	23,930	23, 132	1,598.68
7800	MOTION PICTURE THEATERS AND PRODUCTION				,
8010	PHYSICIANS, DENTISTS AND OTHERS	10	174,039	174,039	12,073.98
8060	HOSPITALS AND OTHER HEALTH SERVICES	4	197,214	197,214	13,681.72
8100	LEGAL SERVICES	6	43,054	43,054	2,986.90
8200	EDUCATIONAL SERVICES		,	,	2,000.00
8600	NONPROFIT MEMBERSHIP ORGANIZATIONS				
8900	MISCELLANEOUS SERVICES	60	166,493	137,729	9,543.18
8910	ENGINEERING AND ARCHITECTURAL SERVICES	•••	100,400	157,725	3, 543, 16
SERV	TOT. SERVICES	153	1,304,596	1,246,388	96 440 94
		100	1,304,330	1,240,388	86,449.81
9393	LOCAL GOVERNMENT - MUNICIPALITIES	5	293,230	259,905	18 005 04
GOVT	TOT. GOVERNMENT	5	293,230		18,035.94
		5	233,230	259,905	18,035.94
TOT-	TOTAL FOR ALL INDUSTRIES IN THIS LOCATION	366	8,066,639	6,281,032	435,731.55
TEL-	INTERSTATE TELECOMMUNICATIONS	19	81,397	81,320	3,456.10
					,

PAGE 121 RUN DATE: 05/12/97 RUN NUMBER: 910.00

REPURI NU. UOU	REPORT	NO.	080
----------------	--------	-----	-----

PAGE 122 RUN DATE: 05/12/97 RUN NUMBER: 910.00

* MONTHLY * * EDITED *

BUSINESS	ACTIVITY	REPORTED	IN	APRIL.	1997
	HOI TOTAL			ALVIL,	1337

LOCATION	:	09-202	MAXWELL

SIC CODE		NO. TAX RETURNS	TOTAL REPORTED GROSS RECEIPTS	TAXABLE GROSS RECEIPTS	REPORTED TAX DUE
4810 4900	TELEPHONE AND TELEGRAPH COMMUNICATIONS ELECTRIC WATER AND SANITARY SERVICE UTILITIES				
TCU-	TOT. TRANSPORTATION, COMMUNICATIONS AND UTILITIES	7	30,165	22,128	1,161.75
5300 5990 RETL	GENERAL MERCHANDISE, EXCEPT DEPARTMENT STORES MISCELLANEOUS RETAILERS TOT. RETAIL TRADE	4	3,006	3,006	157.80
7000 7200 7500	HOTELS, MOTELS, TRAILER PARKS AND OTHER LODGING PERSONAL SERVICES AUTOMOBILE RENTAL, REPAIR AND OTHER SERVICES				
8900 SERV	MISCELLANEOUS SERVICES TOT. SERVICES	6	8,274	7,308	383.66
тот-	TOTAL FOR ALL INDUSTRIES IN THIS LOCATION	17	41,445	32,442	1,703.21
TEL-	INTERSTATE TELECOMMUNICATIONS	1	9	9	0.40



SERV

TOT. SERVICES

TAXATION AND REVENUE DEPARTMENT PAGE 123 STATE OF NEW MEXICO

COMBINED REVENUE SYSTEM

* MONTHLY * * EDITED *

ANALYSIS OF GROSS RECEIPTS TAX BY STANDARD INDUSTRIAL CLASSIFICATION

RUN DATE: 05/12/97 RUN NUMBER: 910.00

REPORTED

2,156.68

2,188.38

5,920.26

33.35 77.42

1,751.93

9,865.97

478.18

883.42

1,567.72

4,168.81

TAX DUE

BUSINESS ACTIVITY REPORTED IN APRIL, 1997

LOCAT	ION : 09-301 SPRINGER				
SIC CODE		NO. TAX RETURNS	TOTAL REPORTED GROSS RECEIPTS	TAXABLE GROSS RECEIPTS	
1500 1700 CONS	GENERAL BUILDING CONTRACTORS SPECIAL TRADE CONTRACTORS TOT. CONTRACT CONSTRUCTION	7	59,500	34,855	
2700 3600 MFG-	PRINTING AND PUBLISHING ELECTRICAL MACHINERY,EQUIPMENT AND SUPPLIES TOT. MANUFACTURING				
4200 4810 4900 TCU-	MOTOR FREIGHT TRANS., WAREHOUSING, TRANS. SERVICES TELEPHONE AND TELEGRAPH COMMUNICATIONS ELECTRIC WATER AND SANITARY SERVICE UTILITIES TOT. TRANSPORTATION, COMMUNICATIONS AND UTILITIES	18 21	35,390	35,368	
5040 5070 5080 5090 WHSL	GROCERIES AND RELATED PRODUCTS HARDWARE, PLUMBING AND HEATING EQUIP. AND SUPPLIES MACHINERY, EQUIPMENT AND SUPPLIES MISCELLANEOUS WHOLESALERS	36	120, 100	95,681 539	
5300 5310 5400	TOT. WHOLESALE TRADE GENERAL MERCHANDISE, EXCEPT DEPARTMENT STORES DEPARTMENT STORES RETAIL FOOD STORES	6	28,393	1,251	

530 53 5400 RETAIL FOOD STORES GASOLINE SERVICE STATIONS 5540 5910 DRUG AND PROPRIETARY STORES PACKAGE LIQUOR STORES 5920 5990 MISCELLANEOUS RETAILERS 16 34,925 28,314 RETL TOT. RETAIL TRADE 23 177,794 159,450 6000 BANKS FIRE TOT. FINANCE, INSURANCE AND REAL ESTATE 7000 HOTELS, MOTELS, TRAILER PARKS AND OTHER LODGING 7200 PERSONAL SERVICES 5 7,743 MISCELLANEOUS BUSINESS SERVICES 7,728 7300 8 14,311 14,277 7500 AUTOMOBILE RENTAL, REPAIR AND OTHER SERVICES PHYSICIANS, DENTISTS AND OTHERS 8010 8900 MISCELLANEOUS SERVICES

7

25

25,352

70,704

25,337

67,375

STATE OF NEW MEXICO COMBINED REVENUE SYSTEM ANALYSIS OF GROSS RECEIPTS TAX BY STANDARD INDUSTRIAL CLASSIFICATION

RUN DATE: 05/12/97 RUN NUMBER: 910.00

> REPORTED TAX DUE

22,763.75

579.53

* MONTHLY * * EDITED *	ANALYSIS OF		PTS TAX BY STANDARD		ICATION	RUN NUME
		BUSINESS ACT	IVITY REPORTED IN	APRIL, 1997		
LOCATION : 09-301	SPRINGER					
SIC CODE			NO. TAX RETURNS	TOTAL REPORTED GROSS RECEIPTS	TAXABLE GROSS RECEIPTS	
TOT- TOTAL FOR ALL INDUS	STRIES IN THIS	LOCATION	86	491,586	367,899	
TEL- INTERSTATE TELECOM	UNICATIONS		16	13,641	13,636	



TAXATION AND REVENUE DEPARTMENT STATE OF NEW MEXICO COMBINED REVENUE SYSTEM * MONTHLY * ANALYSIS OF GROSS RECEIPTS TAX BY STANDARD INDUSTRIAL CLASSIFICATION

PAGE 125 RUN DATE: 05/12/97 RUN NUMBER: 910.00

* EDITED *

			AINIL, 1337		
LOCAT	ION : 09-401 CIMARRON				
SIC CODE		NO. TAX RETURNS	TOTAL REPORTED GROSS RECEIPTS	TAXABLE GROSS RECEIPTS	REPORTED TAX DUE
1500 1700 CONS	GENERAL BUILDING CONTRACTORS SPECIAL TRADE CONTRACTORS TOT. CONTRACT CONSTRUCTION	5	8,885	8,317	514.64
2700 3600 3900 MFG-	PRINTING AND PUBLISHING ELECTRICAL MACHINERY,EQUIPMENT AND SUPPLIES MISCELLANEOUS MANUFACTURING TOT. MANUFACTURING				
4100	LOCAL AND HIGHWAY PASSENGER TRANSPORTATION				
4810 4900	TELEPHONE AND TELEGRAPH COMMUNICATIONS ELECTRIC WATER AND SANITARY SERVICE UTILITIES	14	20,485	20,472	1,266.69
TCU-	TOT. TRANSPORTATION, COMMUNICATIONS AND UTILITIES	17	144,668	138,248	8,554.12
5040 5090	GROCERIES AND RELATED PRODUCTS MISCELLANEOUS WHOLESALERS				
WHSL	TOT. WHOLESALE TRADE	4	6,849	729	45.10
5300 5310 5540	GENERAL MERCHANDISE, EXCEPT DEPARTMENT STORES DEPARTMENT STORES GASOLINE SERVICE STATIONS	З	3,028	3,028	187.33
5990 RETL	MISCELLANEOUS RETAILERS	10	11,995	10,855	671,64
REIL	TOT. RETAIL TRADE	16	102,990	57,696	3,569.94
7000 7200 7300 7500	HOTELS, MOTELS, TRAILER PARKS AND OTHER LODGING PERSONAL SERVICES MISCELLANEOUS BUSINESS SERVICES AUTOMOBILE RENTAL, REPAIR AND OTHER SERVICES	3	58,931	58,265	3,605.16
8600 8900	NONPROFIT MEMBERSHIP ORGANIZATIONS				
SERV	MISCELLANEOUS SERVICES TOT. SERVICES	6 16	6,175 87,103	2,922 67,641	180.78 4,185.28
9999	NONCLASSIFIABLE ESTABLISHMENTS - (SERVICES)	-		07,041	4,165.28
TOT-	TOTAL FOR ALL INDUSTRIES IN THIS LOCATION	62	356,657	274,224	16,967.59
TEL-	INTERSTATE TELECOMMUNICATIONS	10	6,201	6,198	263.40

PAGE 126 RUN DATE: 05/12/97 RUN NUMBER: 910.00

* MONTHLY * * EDITED *

LOCATION	:	09-509	EAGLE	NEST

SIC CODE		NO. TAX RETURNS	TOTAL REPORTED GROSS RECEIPTS	TAXABLE GROSS RECEIPTS	REPORTED TAX DUE
1500 1700 CONS	GENERAL BUILDING CONTRACTORS SPECIAL TRADE CONTRACTORS TOT. CONTRACT CONSTRUCTION	Э	14,775	13,950	854.42
3600 MFG-	ELECTRICAL MACHINERY,EQUIPMENT AND SUPPLIES TOT. MANUFACTURING				
48 10 4900 TCU-	TELEPHONE AND TELEGRAPH COMMUNICATIONS ELECTRIC WATER AND SANITARY SERVICE UTILITIES TOT. TRANSPORTATION, COMMUNICATIONS AND UTILITIES	14	26,321	25,629	1,569.75
5080 WHSL	MACHINERY, EQUIPMENT AND SUPPLIES TOT. WHOLESALE TRADE				
5300 5310 5540 5600 5700 5800 5800 5990 RETL	GENERAL MERCHANDISE, EXCEPT DEPARTMENT STORES DEPARTMENT STORES GASOLINE SERVICE STATIONS APPAREL AND ACCESSORY STORES FURNITURE, HOME FURNISHINGS AND APPLIANCE STORES EATING AND DRINKING PLACES MISCELLANEOUS RETAILERS TOT. RETAIL TRADE	12 18	41,639 131,471	40,036 84,434	2,452.22 5,171.59
6200 FIRE	SECUTY. AND COMDTY. BROKERS, DELRS., EXCGS., SERV. TOT. FINANCE, INSURANCE AND REAL ESTATE				
7000 7300 8900 SERV	HOTELS, MOTELS, TRAILER PARKS AND OTHER LODGING MISCELLANEOUS BUSINESS SERVICES MISCELLANEOUS SERVICES TOT. SERVICES	6 13	4,328 65,388	4,328 65,388	265.11 4,005.00
тот-	TOTAL FOR ALL INDUSTRIES IN THIS LOCATION	51	238,081	189,528	11,608.50
TEL-	INTERSTATE TELECOMMUNICATIONS	6	1,282	1,282	54.47



TAXATION AND REVENUE DEPARTMENT STATE OF NEW MEXICO COMBINED REVENUE SYSTEM

PAGE 127 RUN DATE: 05/12/97 RUN NUMBER: 910.00

* MONTHLY * * EDITED *

ANALYSIS OF GROSS RECEIPTS TAX BY STANDARD INDUSTRIAL CLASSIFICATION

LOCAT	ION : 09-600 ANGEL FIRE				
SIC CODE		NO. TAX RETURNS	TOTAL REPORTED GROSS RECEIPTS	TAXABLE GROSS RECEIPTS	REPORTED TAX DUE
0700 AGRI	AGRICULTURAL SERVICES TOT. AGRICULTURE				
1500 1700 CONS	GENERAL BUILDING CONTRACTORS SPECIAL TRADE CONTRACTORS TOT. CONTRACT CONSTRUCTION	10 6 16	152,185 30,742 182,927	62,015 15,223 77,238	3,837.20 941.89 4,779.09
2400 3600 3900 MFG-	LUMBER, WOOD AND PAPER PRODUCTS ELECTRICAL MACHINERY,EQUIPMENT AND SUPPLIES MISCELLANEOUS MANUFACTURING TOT. MANUFACTURING				
4810 4830 4900	TELEPHONE AND TELEGRAPH COMMUNICATIONS RADIO AND TELEVISION BROADCASTING ELECTRIC WATER AND SANITARY SERVICE UTILITIES	24	37,363	36,448	2,137.19
TCU-	TOT. TRANSPORTATION, COMMUNICATIONS AND UTILITIES	27	272,492	271,382	16,673.74
5080 5090	MACHINERY, EQUIPMENT AND SUPPLIES MISCELLANEOUS WHOLESALERS				
WHSL	TOT. WHOLESALE TRADE	5	44,831	34,131	2,111.84
5200 5300 5310	BUILDING MATERIALS GENERAL MERCHANDISE, EXCEPT DEPARTMENT STORES DEPARTMENT STORES				
5400 5700	RETAIL FOOD STORES FURNITURE, HOME FURNISHINGS AND APPLIANCE STORES	3	156,135	98,530	6,096.57
5800 5910	EATING AND DRINKING PLACES DRUG AND PROPRIETARY STORES	6	60,968	60,968	3,772.42
5990 RETL	MISCELLANEOUS RETAILERS TOT. RETAIL TRADE	15 30	96,514 624,990	94,122 373,309	5,821.86 23,096.52
6300 6510 6550	INSURANCE AGENTS, CARRIERS, BROKERS AND SERVICES REAL EST. OPER-LESR-AGT., ETC., AND TITLE ABSTRACT REAL ESTATE SUBDIVIDERS AND DEVELOPERS	17	475,666	473,768	29,314.41
FIRE	TOT. FINANCE, INSURANCE AND REAL ESTATE	21	507,321	505,423	31,273.07
7000 7200	HOTELS, MOTELS, TRAILER PARKS AND OTHER LODGING PERSONAL SERVICES				,,-,
7300	MISCELLANEOUS BUSINESS SERVICES	6	20,424	20, 200	
7500 7900 8010	AUTOMOBILE RENTAL, REPAIR AND OTHER SERVICES AMUSEMENT AND RECREATION SERVICES PHYSICIANS, DENTISTS AND OTHERS	3	7,589	20,396 5,987	1,261.98 370.46
8900	MISCELLANEOUS SERVICES	19	145,834	128,908	7,976.22

REPORT	NO.	080
--------	-----	-----

PAGE 128 RUN DATE: 05/12/97 RUN NUMBER: 910.00

* MONTHLY * * EDITED *

LOCATION : 09-600 ANGEL	FIRE
-------------------------	------

SIC CODE		ND. TAX RETURNS	TOTAL REPORTED GROSS RECEIPTS	TAXABLE GROSS RECEIPTS	REPORTED TAX DUE
SERV	TOT. SERVICES	34	2,823,783	2,805,227	173,573.43
тот-	TOTAL FOR ALL INDUSTRIES IN THIS LOCATION	137	4,472,002	4,081,292	252,410.01
TEL-	INTERSTATE TELECOMMUNICATIONS	18	14,558	14,169	602.21

TAXATION AND REVENUE DEPARTMENT STATE OF NEW MEXICO COMBINED REVENUE SYSTEM ANALYSIS OF GROSS RECEIPTS TAX BY STANDARD INDUSTRIAL CLASSIFICATION

* MONTHLY * * EDITED * PAGE 129 RUN DATE: 05/12/97 RUN NUMBER: 910.00

LOCATION : 09-009	RMDR	COLFAX	CNTY
-------------------	------	--------	------

SIC CODE		NO. TAX RETURNS	TOTAL REPORTED GROSS RECEIPTS	TAXABLE GROSS RECEIPTS	REPORTED TAX DUE
0700 AGRI	AGRICULTURAL SERVICES Tot. Agriculture				
1500 1620 1700	GENERAL BUILDING CONTRACTORS NON-BUILDING HEAVY CONTRACTORS, EXCEPT HIGHWAY SPECIAL TRADE CONTRACTORS	13	317,179	291,265	16,383.67
CONS	TOT. CONTRACT CONSTRUCTION	23	347,870	308,013	17,325.73
3600 3900 MFG-	ELECTRICAL MACHINERY,EQUIPMENT AND SUPPLIES MISCELLANEOUS MANUFACTURING TOT. MANUFACTURING				
4 100 4500 48 10	LOCAL AND HIGHWAY PASSENGER TRANSPORTATION AIR TRANSPORTATION TELEPHONE AND TELEGRAPH COMMUNICATIONS	10			
4900	ELECTRIC WATER AND SANITARY SERVICE UTILITIES	18	106,011	105,739	5,947.83
TCU-	TOT. TRANSPORTATION, COMMUNICATIONS AND UTILITIES	24	492,885	416,867	23,448.78
5090 WHSL	MISCELLANEOUS WHOLESALERS TOT. WHOLESALE TRADE	5	24,352	24,352	1,369.78
		5	24,352	24,352	1,369.78
5200 5300 5800	BUILDING MATERIALS GENERAL MERCHANDISE, EXCEPT DEPARTMENT STORES EATING AND DRINKING PLACES				
5990 RETL	MISCELLANEOUS RETAILERS TOT. RETAIL TRADE	14	311,585	307,501	17,296,94
		18	327,865	322,044	18,114.99
65 10 F I R E	REAL EST. OPER-LESR-AGT., ETC., AND TITLE ABSTRACT	4	224,658	224,658	12,636.99
	TOT. FINANCE, INSURANCE AND REAL ESTATE	4	224,658	224,658	12,636.99
7000 7200 7300	HOTELS, MOTELS, TRAILER PARKS AND OTHER LODGING PERSONAL SERVICES	7	23,225	24,246	1,363.82
7500	MISCELLANEOUS BUSINESS SERVICES AUTOMOBILE RENTAL, REPAIR AND OTHER SERVICES	7	15,224	5,557	312.58
7600	MISCELLANEOUS REPAIR SERVICES	3	10,234	10,234	575.65
7900 8600	AMUSEMENT AND RECREATION SERVICES NONPROFIT MEMBERSHIP ORGANIZATIONS	5	7,050	6,536	367.66
8900 8910	MISCELLANEOUS SERVICES ENGINEERING AND ARCHITECTURAL SERVICES	16	85,608	66,760	3,747.53
SERV	TOT. SERVICES	42	191,348	163,340	9,180.17
9393	LOCAL GOVERNMENT - MUNICIPALITIES	5	19,686	19,686	1,107.36
GOVT	TOT. GOVERNMENT	5	19,686	19,686	1,107.36

PAGE 130 RUN DATE: 05/12/97 RUN NUMBER: 910.00

* MONTHLY * * EDITED *

LOCATION : 09-009 RMDR COLFAX C	NIY
---------------------------------	-----

SIC CODE		NO. TAX RETURNS	TOTAL REPORTED GROSS RECEIPTS	TAXABLE GROSS RECEIPTS	REPORTED TAX DUE
TOT -	TOTAL FOR ALL INDUSTRIES IN THIS LOCATION	125	1,638,022	1,488,318	83,710.21
TEL-	INTERSTATE TELECOMMUNICATIONS	20	45,813	45,775	1,945.43

~ . .

TAXATION AND REVENUE DEPARTMENT STATE OF NEW MEXICO COMBINED REVENUE SYSTEM ANALYSIS OF GROSS RECEIPTS TAX BY STANDARD INDUSTRIAL CLASSIFICATION

* MONTHLY * * EDITED *

A STANDARD INDUSTRIAL CLASSIFICA

BUSINESS ACTIVITY REPORTED IN APRIL, 1997

LOCATION	:	05-103	CLOVIS
----------	---	--------	--------

SIC CODE		ND. TAX RETURNS	TOTAL REPORTED GROSS RECEIPTS	TAXABLE GROSS RECEIPTS	REPORTED TAX DUE
0100	AGRICULTURAL PRODUCTION				
0700	AGRICULTURAL SERVICES				
AGRI	TOT. AGRICULTURE	5	74,731	42,125	2,553.81
1500	GENERAL BUILDING CONTRACTORS				
1610	HIGHWAY CONTRACTORS	48	1,123,434	638,242	38,693.42
1620	NON-BUILDING HEAVY CONTRACTORS, EXCEPT HIGHWAY				
1700	SPECIAL TRADE CONTRACTORS	70	1,201,759	775.938	
CONS	TOT. CONTRACT CONSTRUCTION	122	2,521,587	1,601,194	47,041.25 97,072.40
2000			_,,	1,001,104	97,072.40
2300	FOOD AND KINDRED PRODUCTS, EXCEPT MEAT PRODUCTS APPAREL AND TEXTILE MILL PRODUCTS				
2400	LUMBER, WOOD AND PAPER PRODUCTS				
2700	PRINTING AND PUBLISHING	3			
2800	CHEMICALS AND ALLIED PRODUCTS	3	223,640	166,853	10,115.44
3200	STONE, CLAY, GLASS, AND CONCRETE PRODUCTS				
3400	PRIMARY METAL INDUST., FABRICATED METAL PRODUCTS				
3500	MACHINERY, EXCEPT ELECTRICAL				
3600	ELECTRICAL MACHINERY, EQUIPMENT AND SUPPLIES				
3700 3900	TRANSPORTATION EQUIPMENT				
3900 MFG-	MISCELLANEOUS MANUFACTURING	16	1,817,940	25,734	1,560.11
MFG-	TOT. MANUFACTURING	32	2,834,900	301,325	18,267,81
4000	RAILROAD TRANSPORTATION				
4100	LOCAL AND HIGHWAY PASSENGER TRANSPORTATION				
4200	MOTOR FREIGHT TRANS., WAREHOUSING, TRANS. SERVICES	6	68,794	04.047	
4810	TELEPHONE AND TELEGRAPH COMMUNICATIONS	37	846,870	24,847 846,572	1,506.35
4830	RADIO AND TELEVISION BROADCASTING	6	362,771	345,275	51,323.07
4900	ELECTRIC WATER AND SANITARY SERVICE UTILITIES	3	1,618,597	1,405,026	20,932.32 85,179.67
4920 TCU-	GAS UTILITIES		· · · · · · · · · · · · · · · · · · ·	,,,,,,,,,,,,,,,,,,,,,,,,,,,,,,,,,,,,,,,	65, 179.87
100-	TOT. TRANSPORTATION, COMMUNICATIONS AND UTILITIES	56	3,727,234	3,389,501	205,488.17
5010	MOTOR VEHICLES AND AUTOMOTIVE EQUIPMENT	4	194,361	77 270	4 004 00
5020	DRUGS, CHEMICALS AND ALLIED PRODUCTS	5	411,823	77,379 278,872	4,691.08
5040	GROCERIES AND RELATED PRODUCTS	4	606,450	36,994	16,906.60 2,242.77
5070 5080	HARDWARE, PLUMBING AND HEATING EQUIP. AND SUPPLIES	3	112,696	19,513	1,182.95
5080	MACHINERY, EQUIPMENT AND SUPPLIES	6	55,711	53,823	3,263.03
5092	MISCELLANEOUS WHOLESALERS PETROLEUM AND PETROLEUM PRODUCTS	51	520,560	242,764	14,724.53
WHSL	TOT. WHOLESALE TRADE	_4	394,244	386,718	23,444.77
	IST. WISELSKEL IRADE	77	2,295,845	1,096,063	66,455.73
5200	BUILDING MATERIALS	7	799,185	251 004	04 000
5251	HARDWARE STORES	,	/33, 183	351,894	21,333.55

PAGE 131 RUN DATE: 05/12/97 RUN NUMBER: 910.00



PAGE 132 RUN DATE: 05/12/97 RUN NUMBER: 910.00

* MONTHLY *

* EDITED *

BUSINESS ACTIVITY REPORTED IN APRIL, 1997

LOCATION : 05-103 CLOVIS

SIC CODE		NO. TAX RETURNS	TOTAL REPORTED GROSS RECEIPTS	TAXABLE GROSS RECEIPTS	REPORTED TAX DUE
5300	GENERAL MERCHANDISE, EXCEPT DEPARTMENT STORES	10	347,297	285,034	17,280.19
5310	DEPARTMENT STORES	6	2,328,723	2,242,875	135,974.29
5400	RETAIL FOOD STORES	26	4,230,806	3,623,360	219,666.17
5510	MOTOR VEHICLE DEALERS	5	369,377	230,696	13,985.91
5540	GASOLINE SERVICE STATIONS	11	151,431	102,289	6,201.26
5592	MOBILE HOME DEALERS				
5599	MISCELLANEOUS VEHICLE AND AUTO ACCESSORY DEALERS	11	453,173	336,220	20,383.35
5600	APPAREL AND ACCESSORY STORES	15	751,286	745,410	45,190.48
5700	FURNITURE, HOME FURNISHINGS AND APPLIANCE STORES	15	659,229	557,946	33,825.46
5800	EATING AND DRINKING PLACES	32	1,824,698	1,815,817	110,083.91
5813	LIQUOR DISPENSERS - BY THE DRINK	6	263,382	249,110	15,102.30
5910	DRUG AND PROPRIETARY STORES	5	1,131,660	954,801	57,884.82
5920	PACKAGE LIQUOR STORES				
5990	MISCELLANEOUS RETAILERS	182	5,905,682	5,289,481	320,673.98
RETL	TOT. RETAIL TRADE	336	19,496,151	17,018,401	1,031,739.74
6000	BANKS	4	178,241	169,008	10,246.08
6100 6120 6200	CREDIT AGENCIES, EXCEPT BANKS AND S-AND-L ASSOC. SAVINGS AND LOAN ASSOCIATIONS SECUTY. AND COMDTY. BROKERS, DELRS., EXCGS., SERV.				
6300	INSURANCE AGENTS, CARRIERS, BROKERS AND SERVICES	3	81,465	81,465	4 000 04
6510	REAL EST. OPER-LESR-AGT., ETC., AND TITLE ABSTRACT	35	1,136,282		4,938.84
6700	HOLDING AND OTHER INVESTMENT COMPANIES		1, 136, 282	110,165	6,678.74
FIRE	TOT. FINANCE, INSURANCE AND REAL ESTATE	47	1,697,641	642,258	38,936.89
7000	HOTELS, MOTELS, TRAILER PARKS AND OTHER LODGING	11	271,792	222,606	13,495.46
7200	PERSONAL SERVICES	38	118,375	118,199	7,165.80
7300	MISCELLANEOUS BUSINESS SERVICES	51	1,148,769	1,117,279	67,735.06
7500	AUTOMOBILE RENTAL, REPAIR AND OTHER SERVICES	49	677,391	538,882	32,669.72
7600	MISCELLANEOUS REPAIR SERVICES	26	210,195	157,489	9,547.78
7800	MOTION PICTURE THEATERS AND PRODUCTION				
7900	AMUSEMENT AND RECREATION SERVICES	12	81,050	80,677	4,891.03
8010	PHYSICIANS, DENTISTS AND OTHERS	40	1,368,759	1,338,348	81,137.32
8060	HOSPITALS AND OTHER HEALTH SERVICES	9	914,038	914,038	55,413.54
8100	LEGAL SERVICES	20	224,013	223,267	13,535.56
8200	EDUCATIONAL SERVICES	5	11,990	11,641	705.73
8600	NONPROFIT MEMBERSHIP ORGANIZATIONS				
8900	MISCELLANEOUS SERVICES	156	1,221,269	1,010,467	61,256.18
8910	ENGINEERING AND ARCHITECTURAL SERVICES	100	0.045.000	0, 100, 0.10	074 004 51
SERV	TOT. SERVICES	420	6,645,688	6,130,940	371,684.81



TAXATION AND REVENUE DEPARTMENT STATE OF NEW MEXICO COMBINED REVENUE SYSTEM * MONTHLY * ANALYSIS OF GROSS RECEIPTS TAX BY STANDARD INDUSTRIAL CLASSIFICATION

PAGE 133 RUN DATE: 05/12/97 RUN NUMBER: 910.00

* EDITED *

LOCAT	ION : 05-103 CLOVIS				
SIC CODE		NO. TAX RETURNS	TOTAL REPORTED GROSS RECEIPTS	TAXABLE GROSS RECEIPTS	REPORTED TAX DUE
TOT-	TOTAL FOR ALL INDUSTRIES IN THIS LOCATION	1,095	39,293,778	30,221,807	1,832,199.36
TEL-	INTERSTATE TELECOMMUNICATIONS	24	349,617	349,373	14,848.36

STATE OF N			N AND REVENUE DEP TATE OF NEW MEXIC BINED REVENUE SYS TAX BY STANDARD	O TEM	PAGE 134 RUN DATE: 05/12/97 RUN NUMBER: 910.00	
		BUSINESS ACTIV	ITY REPORTED IN	APRIL, 1997		
LOCATI	ION : 05-154	CLOVIS AIRPORT				
SIC CODE			ND. TAX Returns	TOTAL REPORTED GROSS RECEIPTS	TAXABLE GROSS RECEIPTS	REPORTED TAX DUE
1700 CONS	SPECIAL TRADE TOT. CONTRACT					
4500 4810 TCU-		ATION TELEGRAPH COMMUNICATIONS TATION, COMMUNICATIONS AND UTILITI	ES			
5090 WHSL	MISCELLANEOUS TOT. WHOLESAL					
5300 5990 RETL	GENERAL MERCH MISCELLANEOUS TOT. RETAIL T		5	18,421	10,276	552.33
7200 7500 8900 SERV	PERSONAL SERV AUTOMOBILE RE MISCELLANEOUS TOT. SERVICES	NTAL, REPAIR AND OTHER SERVICES	З	36,495	19,839	1,066.33
тот-	TOTAL FOR ALL	INDUSTRIES IN THIS LOCATION	12	443,537	418,676	22,503.82

REPORT NO	. 080		TAXATION AND STATE	REVENUE DEP DF NEW MEXIC			PAGE 135 RUN DATE: 05/12/97
	ONTHLY * DITED *					RUN NUMBER: 910.00	
			BUSINESS ACTIVITY R	EPORTED IN	APRIL, 1997		
LOCATIO	ON : 05-203	GRADY					
SIC CODE				NO. TAX RETURNS	TOTAL REPORTED GROSS RECEIPTS	TAXABLE GROSS RECEIPTS	REPORTED TAX DUE
4 100 48 10 4900 TCU-	LOCAL AND HIGHWAY TELEPHONE AND TEL ELECTRIC WATER AN TOT. TRANSPORTATIO	EGRAPH COMMUNICA D SANITARY SERVI	TIONS CE UTILITIES				

5300 5990 RETL	GENERAL MERCHANDISE, EXCEPT DEPARTMENT STORES MISCELLANEOUS RETAILERS TOT. RETAIL TRADE	6	1,703	1,703
7300 SERV	MISCELLANEOUS BUSINESS SERVICES TOT. SERVICES			
тот-	TOTAL FOR ALL INDUSTRIES IN THIS LOCATION	13	22,070	19,341

101-	TUTAL FOR ALL INDUSTRIES IN THIS LOCATION	13	22,070	19,341	1,099.99
TEL-	INTERSTATE TELECOMMUNICATIONS	3	727	727	30.89

96.86

TAXATION AND REVENUE DEPARTMENT STATE OF NEW MEXICO COMBINED REVENUE SYSTEM ANALYSIS OF GROSS RECEIPTS TAX BY STANDARD INDUSTRIAL CLASSIFICATION

PAGE 136 RUN DATE: 05/12/97 RUN NUMBER: 910.00

* MONTHLY * * EDITED *

LOCATION : 05-302 TEXIC
LOCATION : 05-302 TEXIC

SIC CODE		NO. TAX RETURNS	TOTAL REPORTED GROSS RECEIPTS	TAXABLE GROSS RECEIPTS	REPORTED TAX DUE
1500 1700 CONS	GENERAL BUILDING CONTRACTORS SPECIAL TRADE CONTRACTORS TOT. CONTRACT CONSTRUCTION	4	59,966	59,966	3,635.45
3600 MFG-	ELECTRICAL MACHINERY,EQUIPMENT AND SUPPLIES TOT. MANUFACTURING				,
4100 4810 4830 4900 4920	LOCAL AND HIGHWAY PASSENGER TRANSPORTATION TELEPHONE AND TELEGRAPH COMMUNICATIONS RADIO AND TELEVISION BROADCASTING ELECTRIC WATER AND SANITARY SERVICE UTILITIES GAS UTILITIES	. 11	29,698	20,056	1,215.87
TCU- 5040	TOT. TRANSPORTATION, COMMUNICATIONS AND UTILITIES GROCERIES AND RELATED PRODUCTS	16	113,897	94,811	5,747.94
5090 WHSL	MISCELLANEOUS WHOLESALERS TOT. WHOLESALE TRADE	4	992	120	7.25
5300 5310	GENERAL MERCHANDISE, EXCEPT DEPARTMENT STORES DEPARTMENT STORES	4	18,120	18,120	1,098.54
5400 5540 5700 5800	RETAIL FOOD STORES GASOLINE SERVICE STATIONS FURNITURE, HOME FURNISHINGS AND APPLIANCE STORES EATING AND DRINKING PLACES	4	101,816	99,762	6,048.06
5990 RETL	MISCELLANEOUS RETAILERS TOT. RETAIL TRADE	14 27	23,430 179,434	23,426 177,376	1,419.21 10,752.43
6000 6300 6510 FIRE	BANKS INSURANCE AGENTS, CARRIERS, BROKERS AND SERVICES REAL EST. OPER-LESR-AGT., ETC., AND TITLE ABSTRACT TOT. FINANCE, INSURANCE AND REAL ESTATE				
7000 7300 7500 7600	HOTELS, MOTELS, TRAILER PARKS AND OTHER LODGING MISCELLANEOUS BUSINESS SERVICES AUTOMOBILE RENTAL, REPAIR AND OTHER SERVICES MISCELLANEOUS REPAIR SERVICES	З	1,982	1,841	111.60
8900 SERV	MISCELLANEOUS SERVICES TOT. SERVICES	11 18	86,501 140,600	24,031 57,224	1,456.85 3,469.23



TAXATION AND REVENUE DEPARTMENT STATE OF NEW MEXICO COMBINED REVENUE SYSTEM ANALYSIS OF GROSS RECEIPTS TAX BY STANDARD INDUSTRIAL CLASSIFICATION

PAGE 137 RUN DATE: 05/12/97 RUN NUMBER: 910.00

* MONTHLY * * EDITED *

LOCAT	ION : 05-302 TEXICO				
SIC CODE		ND. TAX RETURNS	TOTAL REPORTED GROSS RECEIPTS	TAXABLE GROSS RECEIPTS	REPORTED TAX DUE
тот-	TOTAL FOR ALL INDUSTRIES IN THIS LOCATION	72	502,694	396,855	24,058.33
TEL-	INTERSTATE TELECOMMUNICATIONS	7	9,853	9,846	418.45

PAGE 138 RUN DATE: 05/12/97 RUN NUMBER: 910.00

* MONTHLY * * EDITED *

			ATRIE, 1007		
LOCA	TION : 05-402 MELROSE				
SIC CODE		NO. TAX RETURNS	TOTAL REPORTED GROSS RECEIPTS	TAXABLE GROSS RECEIPTS	REPORTED TAX DUE
1500 1700 CONS	SPECIAL TRADE CONTRACTORS	4	18,880	13,380	786.05
3600 3900 MFG-	MISCELLANEOUS MANUFACTURING				
4100 4810 4830 4900 4920	 TELEPHONE AND TELEGRAPH COMMUNICATIONS RADIO AND TELEVISION BROADCASTING ELECTRIC WATER AND SANITARY SERVICE UTILITIES 	10	17,291	11,565	679.43
TCU-		16	100,593	80,809	4,747.55
5040 5070 5090 WHSL	HARDWARE, PLUMBING AND HEATING EQUIP. AND SUPPLIES MISCELLANEOUS WHOLESALERS				
5300 5400 5700	RETAIL FOOD STORES	З	40,207	40,207	2,362.18
5990 RETL	MISCELLANEOUS RETAILERS	8 15	4,779 53,298	4,179 52,098	245.53 3,060.79
6510 FIRE		3 3	94 1 94 1	94 1 94 1	55.30 55.30
7200 7300	MISCELLANEOUS BUSINESS SERVICES	7	188,052	178,134	10,465.36
7500	MISCELLANEOUS REPAIR SERVICES	4	9,640	9,563	561.83
8900 SER\		16	202,924	192,929	11,334.56
тот-	TOTAL FOR ALL INDUSTRIES IN THIS LOCATION	59	824,584	357,723	21,016.24
TEL-	INTERSTATE TELECOMMUNICATIONS	5	3,381	3,378	143.55

RÉPORT NO.	080
------------	-----

.....

TAXATION AND REVENUE DEPARTMENT STATE OF NEW MEXICO COMBINED REVENUE SYSTEM

PAGE 139 RUN DATE: 05/12/97 RUN NUMBER: 910.00

* MONTHLY * * EDITED *

- -

ANALYSIS OF GROSS RECEIPTS TAX BY STANDARD INDUSTRIAL CLASSIFICATION

BUSINESS ACTIVITY REPORTED IN APRIL, 1997

LOCAT	ION : 05-005 RMDR CURRY CNTY				
SIC CODE		NO. TAX RETURNS	TOTAL REPORTED GROSS RECEIPTS	TAXABLE GROSS RECEIPTS	REPORTED TAX DUE
0700 AGR I	AGRICULTURAL SERVICES Tot. Agriculture				
1389 MINE	OIL AND GAS FIELD SERVICES, EXCEPT DRILLING TOT. MINING				
1500 1700 CONS	GENERAL BUILDING CONTRACTORS SPECIAL TRADE CONTRACTORS TOT. CONTRACT CONSTRUCTION	11 11 22	1,636,488 724,944 2,361,431	1,419,224 603,631 2,022,855	76,283.31 32,445.18 108,728.49
2700 3500 3600 3900	PRINTING AND PUBLISHING MACHINERY, EXCEPT ELECTRICAL ELECTRICAL MACHINERY,EQUIPMENT AND SUPPLIES MISCELLANEOUS MANUFACTURING				
MFG-	TOT. MANUFACTURING	4 7	25,786 37,221	15,774 16,378	847.89 880.35
4810 4830	TELEPHONE AND TELEGRAPH COMMUNICATIONS RADIO_AND TELEVISION BROADCASTING	20	205,351	193,725	10,412.73
4900 4920	ELECTRIC WATER AND SANITARY SERVICE UTILITIES GAS UTILITIES	6	1,404,225	630,450	33,886.68
TCU-	TOT. TRANSPORTATION, COMMUNICATIONS AND UTILITIES	30	1,927,677	1,054,589	56,684.14
5040 5070 5080	GROCERIES AND RELATED PRODUCTS HARDWARE, PLUMBING AND HEATING EQUIP. AND SUPPLIES MACHINERY, EQUIPMENT AND SUPPLIES				
5090 5092	MISCELLANEOUS WHOLESALERS PETROLEUM AND PETROLEUM PRODUCTS	8	797,995	28,393	1,526.13
WHSL 5200	TOT. WHOLESALE TRADE BUILDING MATERIALS	16	1,018,969	153,985	8,276.72
5252 5300 5310	FARM EQUIPMENT DEALERS GENERAL MERCHANDISE, EXCEPT DEPARTMENT STORES DEPARTMENT STORES	8	516,194	265,774	14,285.39
5400 5599	RETAIL FOOD STORES MISCELLANEOUS VEHICLE AND AUTO ACCESSORY DEALERS	3	43,397	43,397	2,332.57
5700 5800	FURNITURE, HOME FURNISHINGS AND APPLIANCE STORES EATING AND DRINKING PLACES	3	4,442	4,019	216.01
5990 RETL	MISCELLANEOUS RETAILERS TOT. RETAIL TRADE	34 55	201,392 816,965	105,922 438,364	5,693.30 23,562.09
6510 FIRE	REAL EST. OPER-LESR-AGT., ETC., AND TITLE ABSTRACT TOT. FINANCE, INSURANCE AND REAL ESTATE	4	19,916 19,916	17,731 17,731	953.06 953.06
				-	

7000 HOTELS, MOTELS, TRAILER PARKS AND OTHER LODGING

PAGE 140 RUN DATE: 05/12/97 RUN NUMBER: 910.00

* MONTHLY * * EDITED *

BUSINESS ACTIVITY REPORTED IN APRIL, 1997

LOCATION : 05-005 RMDR CURRY CNTY

SIC CODE		NO. TAX Returns	TOTAL REPORTED GROSS RECEIPTS	TAXABLE GROSS RECEIPTS	REPORTED TAX DUE
7200 7300 7500 7600 8200 8900	PERSONAL SERVICES MISCELLANEOUS BUSINESS SERVICES AUTOMOBILE RENTAL, REPAIR AND OTHER SERVICES MISCELLANEOUS REPAIR SERVICES EDUCATIONAL SERVICES MISCELLANEOUS SERVICES	5 3 5 3 21	34,181 571,235 52,774 86,404 44,539	34,181 493,514 34,473 86,404 30,650	1,837.22 26,526.40 1,852.89 4,644.22 1,647.46
8910 SERV	ENGINEERING AND ARCHITECTURAL SERVICES TOT. SERVICES	40	791,612	681,426	36,626.68
TOT-	TOTAL FOR ALL INDUSTRIES IN THIS LOCATION	178	7,001,896	4,413,435	237,222.17
TEL-	INTERSTATE TELECOMMUNICATIONS	21	98,313	98,278	4,176.82



REPORT	NO.	080
--------	-----	-----

PAGE 141 RUN DATE: 05/12/97 RUN NUMBER: 910.00

* MONTHLY * * EDITED *

LOCATION	:	27-104	FORT	SUMNER	
----------	---	--------	------	--------	--

SIC CODE		NO. TAX RETURNS	TOTAL REPORTED GROSS RECEIPTS	TAXABLE GROSS RECEIPTS	REPORTED TAX DUE
1500 1700 CONS	GENERAL BUILDING CONTRACTORS SPECIAL TRADE CONTRACTORS TOT. CONTRACT CONSTRUCTION	4 6 10	212,897 52,869 265,766	3,695 9,936 13,631	228.63 614.81 843.44
2700 3500 3900 MFG-	PRINTING AND PUBLISHING MACHINERY, EXCEPT ELECTRICAL MISCELLANEOUS MANUFACTURING TOT. MANUFACTURING				
4100 4200 4810 4830 4900	LOCAL AND HIGHWAY PASSENGER TRANSPORTATION MOTOR FREIGHT TRANS., WAREHOUSING, TRANS. SERVICES TELEPHONE AND TELEGRAPH COMMUNICATIONS RADIO AND TELEVISION BROADCASTING ELECTRIC WATER AND SANITARY SERVICE UTILITIES	10	38,863	35,089	2,171.13
4920 TCU-	GAS UTILITIES TOT. TRANSPORTATION, COMMUNICATIONS AND UTILITIES	18	261,583	171,307	10,599.64
5080 5090 WHSL	MACHINERY, EQUIPMENT AND SUPPLIES MISCELLANEOUS WHOLESALERS TOT. WHOLESALE TRADE				
5200 5300 5400 5540 5600 5700	BUILDING MATERIALS GENERAL MERCHANDISE, EXCEPT DEPARTMENT STORES RETAIL FOOD STORES GASOLINE SERVICE STATIONS APPAREL AND ACCESSORY STORES EUROPE LUMPE AND ADDITANCE STORES				
5800 5813 5910	FURNITURE, HOME FURNISHINGS AND APPLIANCE STORES EATING AND DRINKING PLACES LIQUOR DISPENSERS - BY THE DRINK DRUG AND PROPRIETARY STORES	4	33,990	33,990	2,103.12
5990 RETL	MISCELLANEOUS RETAILERS TOT. RETAIL TRADE	18 36	350,724 805,075	62,890 395,666	3,891.32 24,481.82
6000 6200 6510 FIRE	BANKS SECUTY. AND COMDTY. BROKERS, DELRS., EXCGS., SERV. REAL EST. OPER-LESR-AGT., ETC., AND TITLE ABSTRACT TOT. FINANCE, INSURANCE AND REAL ESTATE	5	4,989	4,733	24,401.02
7000 7200	HOTELS, MOTELS, TRAILER PARKS AND OTHER LODGING PERSONAL SERVICES	Ū	4,000	4,703	232.00
7300 7500	MISCELLANEOUS BUSINESS SERVICES AUTOMOBILE RENTAL, REPAIR AND OTHER SERVICES	5 4	12,555 16,842	12,466 14,997	771.33 927.96

REPORT NO. 080 * MONTHLY * * EDITED *	STATE OF NEW MEXICO COMBINED REVENUE SYSTEM * MONTHLY * ANALYSIS OF GROSS RECEIPTS TAX BY STANDARD INDUSTRIAL CLASSIFICATION					
	BUSINESS A	CTIVITY REPORTED IN	APRIL, 1997			
LOCATION : 27-104	FORT SUMNER					
SIC CODE		ND. TAX Returns	TOTAL REPORTED GROSS RECEIPTS	TAXABLE GROSS RECEIPTS	REPORTED TAX DUE	
7600 MISCELLANEOUS RI 7900 AMUSEMENT AND RI 8010 PHYSICIANS, DEN	EPAIR SERVICES ECREATION SERVICES TISTS AND OTHERS					
8060 HOSPITALS AND O	THER HEALTH SERVICES	З	89,733	89,733	5,552.20	
	MISCELLANEOUS SERVICES	10 29	54,425 229,589	53,878 227,109	3,333.72 14,052.35	
TOT- TOTAL FOR ALL IN	NDUSTRIES IN THIS LOCATION	105	1,597,902	832,370	51,502.88	
TEL- INTERSTATE TELEC	COMMUNICATIONS	5	1,026	1,024	43.50	



TAXATION AND REVENUE DEPARTMENT STATE OF NEW MEXICO COMBINED REVENUE SYSTEM

PAGE 143 RUN DATE: 05/12/97 RUN NUMBER: 910.00

* MONTHLY * * EDITED * COMBINED REVENUE SYSTEM ANALYSIS OF GROSS RECEIPTS TAX BY STANDARD INDUSTRIAL CLASSIFICATION

LOCATION : 27-027 RMDR DE BACA CNTY						
SIC CODE		ND. TAX RETURNS	TOTAL REPORTED GROSS RECEIPTS	TAXABLE GROSS RECEIPTS	REPORTED TAX DUE	
0100 AGRI	AGRICULTURAL PRODUCTION Tot. Agriculture			· · · · · · · · · · · · · · · · · · ·		
1389 MINE	OIL AND GAS FIELD SERVICES, EXCEPT DRILLING TOT. MINING					
1500 1610 1700 CONS	GENERAL BUILDING CONTRACTORS HIGHWAY CONTRACTORS SPECIAL TRADE CONTRACTORS TOT. CONTRACT CONSTRUCTION	4 8	13,165 325,888	13,149 302,966	739.60 17,041.83	
4200 4810 4900 4920 TCU-	MOTOR FREIGHT TRANS., WAREHOUSING, TRANS. SERVICES TELEPHONE AND TELEGRAPH COMMUNICATIONS ELECTRIC WATER AND SANITARY SERVICE UTILITIES GAS UTILITIES TOT. TRANSPORTATION, COMMUNICATIONS AND UTILITIES	4 3 10	32,438 45,646 95,275	28,813 41,044 82,553	1,620.74 2,308.73 4,643.60	
5300 5813 5990 RETL 6510 FIRE	GENERAL MERCHANDISE, EXCEPT DEPARTMENT STORES LIQUOR DISPENSERS - BY THE DRINK MISCELLANEOUS RETAILERS TOT. RETAIL TRADE REAL EST. OPER-LESR-AGT., ETC., AND TITLE ABSTRACT TOT. FINANCE, INSURANCE AND REAL ESTATE	11	31,005	19,398	1,091.16	
7300 7500 7600 SERV	MISCELLANEOUS BUSINESS SERVICES AUTOMOBILE RENTAL, REPAIR AND OTHER SERVICES MISCELLANEOUS REPAIR SERVICES TOT. SERVICES	5	28,779	27,014	1,519.55	
тот-	TOTAL FOR ALL INDUSTRIES IN THIS LOCATION	38	750,957	448,793	25,244.63	
TEL-	INTERSTATE TELECOMMUNICATIONS	7	812	812	34.49	

PAGE 144 RUN DATE: 05/12/97 RUN NUMBER: 910.00

* MONTHLY * * EDITED *

LOCATION		07-105	1 4 5	CRUCES
LOCALION	•	0/ 105	LAJ	CROCLO

SIC CODE		NO. TAX RETURNS	TOTAL REPORTED GROSS RECEIPTS	TAXABLE GROSS RECEIPTS	REPORTED TAX DUE
0100 0700 AGRI	AGRICULTURAL PRODUCTION AGRICULTURAL SERVICES TOT. AGRICULTURE	15 5 20	2,472,435 105,324 2,577,759	29,285 104,909 134,194	1,866.36 6,687.95 8,554.31
1381 1389 MINE	OIL AND GAS WELL DRILLING OIL AND GAS FIELD SERVICES, EXCEPT DRILLING TOT. MINING				
1500 1610 1620	GENERAL BUILDING CONTRACTORS HIGHWAY CONTRACTORS NON-BUILDING HEAVY CONTRACTORS, EXCEPT HIGHWAY	125	6,718,321	5,174,136	329,851.21
1700		136	1 000 010	0 444 054	150 010 50
	SPECIAL TRADE CONTRACTORS		4,809,919	2,414,954	153,940.58
CONS	TOT. CONTRACT CONSTRUCTION	269	13,063,367	9,097,934	579,980.53
2000	FOOD AND KINDRED PRODUCTS, EXCEPT MEAT PRODUCTS	17	1,933,886	365,537	23,302.97
2400	LUMBER, WOOD AND PAPER PRODUCTS	10	534,209	74,275	4,735.04
2700	PRINTING AND PUBLISHING	5	211,108	73,538	4,688.01
2900	PETROLEUM REFINING AND RELATED INDUSTRIES		211,100	/0,000	4,000.01
3200	STONE, CLAY, GLASS, AND CONCRETE PRODUCTS				
			170 070	05 044	
3400	PRIMARY METAL INDUST., FABRICATED METAL PRODUCTS	4	170,976	35,644	2,272.30
3500	MACHINERY, EXCEPT ELECTRICAL				
3600	ELECTRICAL MACHINERY, EQUIPMENT AND SUPPLIES	4	53,615	37,007	2,359.21
3670	ELECTRONIC COMPONENTS AND ACCESSORIES				
3700	TRANSPORTATION EQUIPMENT				
3900	MISCELLANEOUS MANUFACTURING	30	2,880,698	89,131	5,682.10
MFG-	TOT. MANUFACTURING	77	6,329,831	733,111	46,735.89
in a			0,020,001	/00,111	40,755.85
4100	LOCAL AND HIGHWAY PASSENGER TRANSPORTATION				
4200	MOTOR FREIGHT TRANS., WAREHOUSING, TRANS. SERVICES	15	858,720	72,622	4,629.64
4500	AIR TRANSPORTATION			· - ,	
4810	TELEPHONE AND TELEGRAPH COMMUNICATIONS	35	2,499,203	2,495,557	159,074.50
4830	RADIO AND TELEVISION BROADCASTING	•••	2,400,200	2,400,007	100,074.00
4900	ELECTRIC WATER AND SANITARY SERVICE UTILITIES	4	2,952,960	2,557,560	163,044.45
TCU-		59			
100-	TOT. TRANSPORTATION, COMMUNICATIONS AND UTILITIES	59	7,037,905	5,701,969	363,483.24
5010	MOTOR VEHICLES AND AUTOMOTIVE EQUIPMENT	5	370,943	168,165	10,720.51
5020	DRUGS, CHEMICALS AND ALLIED PRODUCTS	•	0.010.0	100,100	10,120.01
5040	GROCERIES AND RELATED PRODUCTS	11	903,202	159,615	10,175.47
5040	ELECTRICAL GOODS AND HOUSEHOLD APPLIANCES		303,202	155,015	10,175.47
		7		110 070	7 107 70
5070	HARDWARE, PLUMBING AND HEATING EQUIP. AND SUPPLIES		515,955	116,670	7,437.70
5080	MACHINERY, EQUIPMENT AND SUPPLIES	12	937,056	313,419	19,980.45
5090	MISCELLANEOUS WHOLESALERS	62	2,721,288	318,531	20,472.20
5092	PETROLEUM AND PETROLEUM PRODUCTS	7	860,554	539,365	34,384.51
WHSL	TOT. WHOLESALE TRADE	. 110	6,630,493	1,689,149	107,849.10

TAXATION AND REVENUE DEPARTMENT STATE OF NEW MEXICO COMBINED REVENUE SYSTEM ANALYSIS OF GROSS RECEIPTS TAX BY STANDARD INDUSTRIAL CLASSIFICATION

* MONTHLY * * EDITED *

BUSINESS ACTIVITY REPORTED IN APRIL, 1997

LOCATION : 07-105 LAS CRUCES

SIC		NO. TAX	TOTAL REPORTED	TAXABLE	REPORTED
CODE		RETURNS	GROSS RECEIPTS	GROSS RECEIPTS	TAX DUE
5200	BUILDING MATERIALS	11	2,469,194	998,569	63,658.79
5251	HARDWARE STORES	7	1,061,489	890,688	56,781.34
5252	FARM EQUIPMENT DEALERS				
5300	GENERAL MERCHANDISE, EXCEPT DEPARTMENT STORES	16	1,790,667	1,694,209	108,005.80
5310	DEPARTMENT STORES RETAIL FOOD STORES MOTOR VEHICLE DEALERS GASOLINE SERVICE STATIONS MOBILE HOME DEALERS MISCELLANEOUS VEHICLE AND AUTO ACCESSORY DEALERS ADDADEL AND ACCESSORY STORES	7	1,790,667 6,479,782 10,636,845 3,342,175 1,985,504 1,585,912 1,780,262 1,728,424 1,200,211 4,219,649 915,680	6,340,387	404, 199.66
5400	RETAIL FOOD STORES	33	10,636,845	9,204,542	586,789.57
5510	MOTOR VEHICLE DEALERS	10	3,342,175	9,204,542 1,135,353	72,378.73
5540	GASOLINE SERVICE STATIONS	17	1,985,504	459,533 459,531 1,479,379 1,390,971 1,678,744 971,976 3,992,414	29,295.13
5592	MOBILE HOME DEALERS	7	1,585,912	1,479,379	94,310.41
5599	MISCELLANEOUS VEHICLE AND AUTO ACCESSORY DEALERS	24	1,780,262	1,390,971	88,674.43
5600	AFFARLE AND ACCESSORT STORES	42	1,728,424	1,678,744	107,019.94
5700	FURNITURE, HOME FURNISHINGS AND APPLIANCE STORES	23	1,200,211	971,976	61,963.45
5800	EATING AND DRINKING PLACES	104	4,219,649	3,993,414	254,580.13
5813	LIQUOR DISPENSERS - BY THE DRINK	11	915,680	3,993,414 914,249	58,283.37
5910	DRUG AND PROPRIETARY STORES				
5920	PACKAGE LIQUOR STORES	3	182.730	181.608	11,577.49
5990	MISCELLANEOUS RETAILERS	306	14,794,148	11,427,117	727,973.34
RETL	EATING AND DRINKING PLACES LIQUOR DISPENSERS - BY THE DRINK DRUG AND PROPRIETARY STORES PACKAGE LIQUOR STORES MISCELLANEOUS RETAILERS TOT. RETAIL TRADE	625	56,292,082	11,427,117 44,635,609	2,845,014.66
6000	BANKS	5	753,036	540,042 66,389 23,093 156,170 99,701 578,670	34,427.69
6100	CREDIT AGENCIES, EXCEPT BANKS AND S-AND-L ASSOC.	10	68,275	66,389	4,232.30
6120	SAVINGS AND LOAN ASSOCIATIONS	4	211,879	23,093	1,472.21
6200	SECUTY. AND COMDTY. BROKERS, DELRS., EXCGS., SERV.	7	156,170	156,170	9,955.86
6300	INSURANCE AGENTS, CARRIERS, BROKERS AND SERVICES	12	102,041	99,701	6,355.92
6510	SAVINGS AND LOAN ASSOCIATIONS SECUTY. AND COMDTY. BROKERS, DELRS., EXCGS., SERV. INSURANCE AGENTS, CARRIERS, BROKERS AND SERVICES REAL EST. OPER-LESR-AGT., ETC., AND TITLE ABSTRACT REAL ESTATE SUBDIVIDERS AND DEVELOPERS	42	102,041 693,022	578,670	36,890.19
6550	REAL ESTATE SUBDIVIDERS AND DEVELOPERS				
6700	HULDING AND UTHER INVESTMENT COMPANIES				
FIRE	TOT. FINANCE, INSURANCE AND REAL ESTATE	83	2,377,752	1,564,555	99,740.39
7000	HOTELS, MOTELS, TRAILER PARKS AND OTHER LODGING	37 170 153	1,376,720	1,114,130	71,025.77
7200	PERSONAL SERVICES	170	1,618,941	1,502,941 3,759,632 3,092 832,543	95,799.96
7300	MISCELLANEOUS BUSINESS SERVICES	153	4,422,921	3,759,632	239,676.57
7391	COMMERCIAL RESEARCH AND DEVELOPMENT LABORATORIES	5	67,827	3,092	197.10
7500	AUTOMOBILE RENTAL, REPAIR AND OTHER SERVICES	63	939,501	832,543	53,074.62
7600	MISCELLANEOUS REPAIR SERVICES	50	228,665	168,605	10,748.58
7800	MOTION PICTURE THEATERS AND PRODUCTION	3	351,223	168,605 344,229 92,657	21,944.62
7900	AMUSEMENT AND RECREATION SERVICES	16	92,657	92,657	5,906.91
8010	PHYSICIANS, DENTISTS AND OTHERS	136	4,991,886	4,788,911	305,293.13
8060	HOSPITALS AND OTHER HEALTH SERVICES	34	2,239,555	1,859,948	118,571.70
8100	LEGAL SERVICES	46	769,630	750,986	47,875.39
8200	EDUCATIONAL SERVICES	29	355,471	344, 160	21,940.17
8600	NONPROFIT MEMBERSHIP ORGANIZATIONS	4	28,077	28,077	1,789.90
8900	MISCELLANEOUS SERVICES	308	4,148,056	2,852,088	181,820.57
8910	PERSONAL SERVICES MISCELLANEOUS BUSINESS SERVICES COMMERCIAL RESEARCH AND DEVELOPMENT LABORATORIES AUTOMOBILE RENTAL, REPAIR AND OTHER SERVICES MISCELLANEOUS REPAIR SERVICES MOTION PICTURE THEATERS AND PRODUCTION AMUSEMENT AND RECREATION SERVICES PHYSICIANS, DENTISTS AND OTHERS HOSPITALS AND OTHER HEALTH SERVICES LEGAL SERVICES EDUCATIONAL SERVICES NONPROFIT MEMBERSHIP ORGANIZATIONS MISCELLANEOUS SERVICES ENGINEERING AND ARCHITECTURAL SERVICES	20	92,657 4,991,886 2,239,555 769,630 355,471 28,077 4,148,056 225,052	168,605 344,229 92,657 4,788,911 1,859,948 750,986 344,160 28,077 2,852,088 182,022	11,603.93

PAGE 145 RUN DATE: 05/12/97 RUN NUMBER: 910.00

-

* MONTHLY * * EDITED *

BUSINESS ACTIVITY REPORTED IN APRIL, 1997

LOCATION : 07-105 LAS CRUCES

SIC CODE		ND. TAX RETURNS	TOTAL REPORTED GROSS RECEIPTS	TAXABLE GROSS RECEIPTS	REPORTED TAX DUE
SERV	TOT. SERVICES	1,074	21,856,181	18,624,021	1,187,268.92
9393 GOVT	LOCAL GOVERNMENT - MUNICIPALITIES TOT. GOVERNMENT				
9999	NONCLASSIFIABLE ESTABLISHMENTS - (SERVICES)	8	62,555	1,277	81.43
TOT-	TOTAL FOR ALL INDUSTRIES IN THIS LOCATION	2,328	117,014,679	82,954,084	5,287,940.37
TEL-	INTERSTATE TELECOMMUNICATIONS	28	755,782	753,594	32,027.73



TAXATION AND REVENUE DEPARTMENT STATE OF NEW MEXICO COMBINED REVENUE SYSTEM ANALYSIS OF GROSS RECEIPTS TAX BY STANDARD INDUSTRIAL CLASSIFICATION

PAGE 147 RUN DATE: 05/12/97 RUN NUMBER: 910.00

* MONTHLY * * EDITED *

BUSINESS ACTIVITY REPORTED IN APRIL, 1997

LOCAT	ION : 07-204 HATCH				
SIC CODE		NO. TAX RETURNS	TOTAL REPORTED GROSS RECEIPTS	TAXABLE GROSS RECEIPTS	REPORTED TAX DUE
1500 1620 1700 CONS	GENERAL BUILDING CONTRACTORS NON-BUILDING HEAVY CONTRACTORS, EXCEPT HIGHWAY SPECIAL TRADE CONTRACTORS TOT. CONTRACT CONSTRUCTION	3 7	7,904 66,509	7,332 65,937	467.39 4,203.49
3600 3700 3900 MFG-	ELECTRICAL MACHINERY,EQUIPMENT AND SUPPLIES TRANSPORTATION EQUIPMENT MISCELLANEOUS MANUFACTURING TOT. MANUFACTURING	4	11,533	2,299	146.53
4200 4810 4900 TCU-	MOTOR FREIGHT TRANS., WAREHOUSING, TRANS. SERVICES TELEPHONE AND TELEGRAPH COMMUNICATIONS ELECTRIC WATER AND SANITARY SERVICE UTILITIES TOT. TRANSPORTATION, COMMUNICATIONS AND UTILITIES	15 18	37,291 118,659	36,92 1 109,741	2,353.72
5040 5070 5080 5090 5092 WHSL	GROCERIES AND RELATED PRODUCTS HARDWARE, PLUMBING AND HEATING EQUIP. AND SUPPLIES MACHINERY, EQUIPMENT AND SUPPLIES MISCELLANEOUS WHOLESALERS PETROLEUM AND PETROLEUM PRODUCTS TOT. WHOLESALE TRADE	4 3 11	1,633 196,032	466 72,226	29.71 4,604.38
5200 5300 5310	BUILDING MATERIALS GENERAL MERCHANDISE, EXCEPT DEPARTMENT STORES DEPARTMENT STORES	3	489,203 6,281	82,302	5,246.76
5600 APPAREL AND ACCESSORY STOR		3	68,370	43,071	2,745.79
5920 5990 RETL	PACKAGE LIQUOR STORES MISCELLANEOUS RETAILERS TOT. RETAIL TRADE	6 21 41	34,806 185,533 401,863	33,261 156,428 343,106	2,120.39 9,964.38 21,865.09
6000 6300 FIRE 7000 7200 7300	BANKS INSURANCE AGENTS, CARRIERS, BROKERS AND SERVICES TOT. FINANCE, INSURANCE AND REAL ESTATE HOTELS, MOTELS, TRAILER PARKS AND OTHER LODGING PERSONAL SERVICES MISCELLANEOUS BUSINESS SERVICES	3	13,638	12,170	775.82
7500	ALITOMORTI E PENTAL DEDATE AND OTHER SERVICES				

7500 AUTOMOBILE RENTAL, REPAIR AND OTHER SERVICES

* MONTHLY * * EDITED *

LOCATION	:	07-204	HA	тсн

SIC CODE		ND. TAX RETURNS	TOTAL REPORTED GROSS RECEIPTS	TAXABLE GROSS RECEIPTS	REPORTED TAX DUE
8060 8100 8600 8900 SERV	HOSPITALS AND OTHER HEALTH SERVICES LEGAL SERVICES NONPROFIT MEMBERSHIP ORGANIZATIONS MISCELLANEOUS SERVICES TOT. SERVICES	14 24	24,168 95,480	6,976 67,216	444.73 4,285.00
тот-	TOTAL FOR ALL INDUSTRIES IN THIS LOCATION	108	1,196,885	682,771	43,518.69
TEL-	INTERSTATE TELECOMMUNICATIONS	14	23,750	23,585	1,002.35

TAXATION AND REVENUE DEPARTMENT STATE OF NEW MEXICO COMBINED REVENUE SYSTEM / * ANALYSIS OF GROSS RECEIPTS TAX BY STANDARD INDUSTRIAL CLASSIFICATION

PAGE 149 RUN DATE: 05/12/97 RUN NUMBER: 910.00

* MONTHLY * * EDITED *

LOCATION	:	07-303	LA	MESILLA
----------	---	--------	----	---------

SIC CODE		NO. TAX RETURNS	TOTAL REPORTED GROSS RECEIPTS	TAXABLE GROSS RECEIPTS	REPORTED TAX DUE
1500 1700 CONS	GENERAL BUILDING CONTRACTORS SPECIAL TRADE CONTRACTORS TOT. CONTRACT CONSTRUCTION	4 3 7	17,669 21,164 38,832	1,171 15,382 16,553	74.63 980.60 1,055.23
2000 2300 3600 3800 MFG-	FOOD AND KINDRED PRODUCTS, EXCEPT MEAT PRODUCTS APPAREL AND TEXTILE MILL PRODUCTS ELECTRICAL MACHINERY,EQUIPMENT AND SUPPLIES PROF., SCIENTIF., OPTIC., OTHER PRECIS. INSTRUMTS. TOT. MANUFACTURING				
4810 4900 TCU-	TELEPHONE AND TELEGRAPH COMMUNICATIONS ELECTRIC WATER AND SANITARY SERVICE UTILITIES TOT. TRANSPORTATION, COMMUNICATIONS AND UTILITIES	17	116,820	102,797	6,553.32
5040 5090 WHSL	GROCERIES AND RELATED PRODUCTS MISCELLANEOUS WHOLESALERS TOT. WHOLESALE TRADE	5	5,596	5,506	351.04
5300 5310 5540 5600	GENERAL MERCHANDISE, EXCEPT DEPARTMENT STORES DEPARTMENT STORES GASOLINE SERVICE STATIONS APPAREL AND ACCESSORY STORES	3	1,064	1,064	67.85
5700 5800 5813	FURNITURE, HOME FURNISHINGS AND APPLIANCE STORES EATING AND DRINKING PLACES LIQUOR DISPENSERS - BY THE DRINK	3 7	25,283 346,217	25,283 346,217	1,611.80 22,071.31
5990 Retl	MISCELLANEOUS RETAILERS TOT. RETAIL TRADE	26 43	285,144 716,793	278,014 709,663	17,722.82 45,240.42
6550 FIRE	REAL ESTATE SUBDIVIDERS AND DEVELOPERS TOT. FINANCE, INSURANCE AND REAL ESTATE				
7300 7500	MISCELLANEOUS BUSINESS SERVICES AUTOMOBILE RENTAL, REPAIR AND OTHER SERVICES				
8060 8900 SERV	HOSPITALS AND OTHER HEALTH SERVICES MISCELLANEOUS SERVICES TOT. SERVICES	6 8 18	35,809 81,498 149,930	35,809 17,236 85,556	2,282.83 1,098.79 5,454.19
TOT-	TOTAL FOR ALL INDUSTRIES IN THIS LOCATION	95	1,146,604	956,464	60,973.91
TEL-	INTERSTATE TELECOMMUNICATIONS	16	15,513	15,507	659.04

TAXATION AND REVENUE DEPARTMENT STATE OF NEW MEXICO COMBINED REVENUE SYSTEM ANALYSIS OF GROSS RECEIPTS TAX BY STANDARD INDUSTRIAL CLASSIFICATION

* MONTHLY * * EDITED *

BUSINESS ACTIVITY REPORTED IN APRIL, 1997

LOCATION : 07-416 SUNLAND PARK

SIC CODE		NO. TAX RETURNS	TOTAL REPORTED GROSS RECEIPTS	TAXABLE GROSS RECEIPTS	REPORTED TAX DUE
1500 1700 CONS	GENERAL BUILDING CONTRACTORS SPECIAL TRADE CONTRACTORS TOT. CONTRACT CONSTRUCTION	7 8 15	413,912 222,584 636,496	411,560 222,584 634,144	26,236.98 14,189.73 40,426.71
2000 2800 3200 3600 3900	FOOD AND KINDRED PRODUCTS, EXCEPT MEAT PRODUCTS CHEMICALS AND ALLIED PRODUCTS STONE, CLAY, GLASS, AND CONCRETE PRODUCTS ELECTRICAL MACHINERY,EQUIPMENT AND SUPPLIES MISCELLANEOUS MANUFACTURING				
MFG-	TOT. MANUFACTURING	5	220,189	29,372	1,872.49
4810 4830 4900 4920	TELEPHONE AND TELEGRAPH COMMUNICATIONS RADIO AND TELEVISION BROADCASTING ELECTRIC WATER AND SANITARY SERVICE UTILITIES GAS UTILITIES	12	106,784	106,755	6,805.60
TCU-	TOT. TRANSPORTATION, COMMUNICATIONS AND UTILITIES	16	438,452	413,400	26,354.28
5040 5080 5090 WHSL	GROCERIES AND RELATED PRODUCTS MACHINERY, EQUIPMENT AND SUPPLIES MISCELLANEOUS WHOLESALERS TOT. WHOLESALE TRADE	5	352,609	6,837	435.86
5300 5310 5400	GENERAL MERCHANDISE, EXCEPT DEPARTMENT STORES DEPARTMENT STORES RETAIL FOOD STORES	9	86,026	EE 000	
5599 5813	MISCELLANEOUS VEHICLE AND AUTO ACCESSORY DEALERS LIQUOR DISPENSERS - BY THE DRINK	3	88,028	55,033	3,508.36
5990	MISCELLANEOUS RETAILERS	11	29,434	29,349	1,871.00
RETL	TOT. RETAIL TRADE	25	514,980	453,889	28,935.41
6000	BANKS				
6510 6550	REAL EST. OPER-LESR-AGT., ETC., AND TITLE ABSTRACT REAL ESTATE SUBDIVIDERS AND DEVELOPERS	5	73,342	73,342	4,675.53
FIRE	TOT. FINANCE, INSURANCE AND REAL ESTATE	9	210,860	76,264	4,861.81
7200	PERSONAL SERVICES	3	8,372	8.372	533.73
7300	MISCELLANEOUS BUSINESS SERVICES	3	6,244	6,244	398.05
7500 8010 8060	AUTOMOBILE RENTAL, REPAIR AND OTHER SERVICES PHYSICIANS, DENTISTS AND OTHERS HOSPITALS AND OTHER HEALTH SERVICES	4	23,934	16,443	1,048.26
8900	MISCELLANEOUS SERVICES	9	186,463	186,442	11,885.66
SERV	TOT. SERVICES	22	311,999	304,487	19,411.04

REPORT NO. 080 * MONTHLY * * EDITED *	STAT	ND REVENUE DEP E OF NEW MEXIC IED REVENUE SYS X BY STANDARD		CATION	PAGE 151 RUN DATE: 05/12/97 RUN NUMBER: 910.00
	BUSINESS ACTIVITY	REPORTED IN	APRIL, 1997		
LOCATION : 07-416	SUNLAND PARK				
SIC CODE		NO. TAX RETURNS	TOTAL REPORTED GROSS RECEIPTS	TAXABLE GROSS RECEIPTS	REPORTED TAX DUE
TOT- TOTAL FOR ALL	INDUSTRIES IN THIS LOCATION	97	2,685,585	1,918,394	122,297.60
TEL- INTERSTATE TEL	ECOMMUNICATIONS	13	25,030	24,995	1,062.28

_

PAGE 152 RUN DATE: 05/12/97 RUN NUMBER: 910.00

* MONTHLY * * EDITED *

BUSINESS ACTIVITY REPORTED IN APRIL, 1997

LOCATION : 07-007 RMDR DONA ANA CNTY

SIC CODE		NO. TAX RETURNS	TOTAL REPORTED GROSS RECEIPTS	TAXABLE GROSS RECEIPTS	REPORTED TAX DUE
0100 0700 AGRI	AGRICULTURAL PRODUCTION AGRICULTURAL SERVICES TOT. AGRICULTURE	8 10 18	1,216,066 40,499 1,256,565	10,374 38,065 48,439	602.98 2,212.52 2,815.50
1381 MINE	OIL AND GAS WELL DRILLING TOT. MINING				
1500 1610 1620 1700 CONS	GENERAL BUILDING CONTRACTORS HIGHWAY CONTRACTORS NON-BUILDING HEAVY CONTRACTORS, EXCEPT HIGHWAY SPECIAL TRADE CONTRACTORS TOT. CONTRACT CONSTRUCTION	84 3 11 72 170	4,576,005 175,948 2,881,760 2,075,472 9,709,185	3,909,879 131,669 2,879,101 1,384,633 8,305,282	227,261.74 7,653.25 167,347.72 80,481.83 482,744.54
2000 2700 2800 3200 3400 3500 3600 3670 3700	FOOD AND KINDRED PRODUCTS, EXCEPT MEAT PRODUCTS PRINTING AND PUBLISHING CHEMICALS AND ALLIED PRODUCTS STONE, CLAY, GLASS, AND CONCRETE PRODUCTS PRIMARY METAL INDUST., FABRICATED METAL PRODUCTS MACHINERY, EXCEPT ELECTRICAL ELECTRICAL MACHINERY, EQUIPMENT AND SUPPLIES ELECTRONIC COMPONENTS AND ACCESSORIES TRANSPORTATION EQUIPMENT	4	168,307	39, 385	2,289.23
3900 MFG-	MISCELLANEOUS MANUFACTURING TOT. MANUFACTURING	10 24	478,011 1,381,151	271,980 916,628	15,808.82
4200	MOTOR FREIGHT TRANS., WAREHOUSING, TRANS. SERVICES	24	2,092,423		53,278.97
4500 4810 4830	AIR TRANSPORTATION TELEPHONE AND TELEGRAPH COMMUNICATIONS RADIO AND TELEVISION BROADCASTING	30	1,044,596	71,326 1,034,859	4,145.83 60,141.97
4900 4920	ELECTRIC WATER AND SANITARY SERVICE UTILITIES GAS UTILITIES	24	3,264,628	2,264,264	131,610.33
TCU-	TOT. TRANSPORTATION, COMMUNICATIONS AND UTILITIES	65	6,591,469	3,536,706	205,561.82
5010 5020 5040 5080 5090 5092 WHSL	MOTOR VEHICLES AND AUTOMOTIVE EQUIPMENT DRUGS, CHEMICALS AND ALLIED PRODUCTS GROCERIES AND RELATED PRODUCTS MACHINERY, EQUIPMENT AND SUPPLIES MISCELLANEOUS WHOLESALERS PETROLEUM AND PETROLEUM PRODUCTS TOT. WHOLESALE TRADE	4 3 32 5 48	713,845 852,160 212,322 318,774 3,082,616	156,683 261,705 62,729 233,236 735,896	9,107.21 15,211.63 3,646.10 13,556.86 42,773.97
5200	BUILDING MATERIALS				

5200 BUILDING MATERIALS 5251

HARDWARE STORES 5252 FARM EQUIPMENT DEALERS

PAGE 153 RUN DATE: 05/12/97 RUN NUMBER: 910.00

* MONTHLY * * EDITED *

BUSINESS ACTIVITY REPORTED IN APRIL, 1997

LOCATION : 07-007 RMDR DONA ANA CNTY

SIC CODE		NO. TAX RETURNS	TOTAL REPORTED GROSS RECEIPTS	TAXABLE GROSS RECEIPTS	REPORTED TAX DUE
5300 5310	GENERAL MERCHANDISE, EXCEPT DEPARTMENT STORES	11	205,670	158,880	9,234.89
5400 5510	RETAIL FOOD STORES MOTOR VEHICLE DEALERS	16	447,094	205,365	11,936.86
5540	GASOLINE SERVICE STATIONS	6	76,807	73,892	4,291.70
5599 5600	MISCELLANEOUS VEHICLE AND AUTO ACCESSORY DEALERS APPAREL AND ACCESSORY STORES	3	28,817 17,110	12,847 17,110	746.74 994.51
5700	FURNITURE, HOME FURNISHINGS AND APPLIANCE STORES	-	17,110	17,110	554.51
5800 5813	EATING AND DRINKING PLACES LIQUOR DISPENSERS - BY THE DRINK	15	180,029	179,800	10,450.88
5920	PACKAGE LIQUOR STORES	6 3	364,961 83,299	361,491 82,027	21,011.68 4,767.80
5990	MISCELLANEOUS RETAILERS	92	767,465	352,272	20,464.30
RETL	TOT. RETAIL TRADE	165	2,502,576	1,603,409	93,183.38
6000 6100 6200 6300 6510 FIRE	BANKS CREDIT AGENCIES, EXCEPT BANKS AND S-AND-L ASSOC. SECUTY. AND COMDTY. BROKERS, DELRS., EXCGS., SERV. INSURANCE AGENTS, CARRIERS, BROKERS AND SERVICES REAL EST. OPER-LESR-AGT., ETC., AND TITLE ABSTRACT TOT. FINANCE, INSURANCE AND REAL ESTATE	3 14 22	3,870 598,089 675,784	3,870 204,871 276,715	224.94 11,908.13 16,084.05
7000	HOTELS, MOTELS, TRAILER PARKS AND OTHER LODGING				
7200	PERSONAL SERVICES	21	185,796	185,715	10,794.68
7300 7391	MISCELLANEOUS BUSINESS SERVICES COMMERCIAL RESEARCH AND DEVELOPMENT LABORATORIES	57	1,847,586	1,102,658	64,092.01
7500	AUTOMOBILE RENTAL, REPAIR AND OTHER SERVICES	44	191,321	184,963	10,751.01
7600	MISCELLANEOUS REPAIR SERVICES	13	121,382	83,161	4,833.75
7900 8010	AMUSEMENT AND RECREATION SERVICES PHYSICIANS, DENTISTS AND OTHERS	5	138,022	138,022	8 000 E1
8060	HOSPITALS AND OTHER HEALTH SERVICES	6	1,847,900	1,155,662	8,022.51 67,172.88
8200	EDUCATIONAL SERVICES	9	249,343	249,343	14,493.05
8900 8910	MISCELLANEOUS SERVICES ENGINEERING AND ARCHITECTURAL SERVICES	97	2,999,737	2,808,082	163,211.52
SERV	TOT. SERVICES	10 267	3,516,339 15,828,586	3,510,640 14,149,408	204,055.97 822,426.11
9395 GOVT	LOCAL GOVERNMENT - SCHOOL DISTRICTS TOT. GOVERNMENT	201	10,020,000	14, 140,400	022,420.11
9999	NONCLASSIFIABLE ESTABLISHMENTS - (SERVICES)				
TOT-	TOTAL FOR ALL INDUSTRIES IN THIS LOCATION	784	41,043,827	29,583,876	1,719,530.64
TEL-	INTERSTATE TELECOMMUNICATIONS	29	443,389	438,906	18,653.47

PAGE 154 RUN DATE: 05/12/97 RUN NUMBER: 910.00

* MONTHLY * * EDITED *

SIC CODE		NO. TAX RETURNS	TOTAL REPORTED GROSS RECEIPTS	TAXABLE GROSS RECEIPTS	REPORTED TAX DUE
0100 0700 AGRI	AGRICULTURAL PRODUCTION AGRICULTURAL SERVICES TOT. AGRICULTURE				
1389 MINE	OIL AND GAS FIELD SERVICES, EXCEPT DRILLING TOT. MINING	8 8	477,822 477,822	462,567 462,567	28,621.33 28,621.33
1500 1620 1700 CONS	GENERAL BUILDING CONTRACTORS NON-BUILDING HEAVY CONTRACTORS, EXCEPT HIGHWAY SPECIAL TRADE CONTRACTORS TOT. CONTRACT CONSTRUCTION	46 69	968,877 1,766,043	705,591 1,460,548	43,658.49 90,371.39
2300 2700 2800 2900 3400 3500	APPAREL AND TEXTILE MILL PRODUCTS PRINTING AND PUBLISHING CHEMICALS AND ALLIED PRODUCTS PETROLEUM REFINING AND RELATED INDUSTRIES PRIMARY METAL INDUST., FABRICATED METAL PRODUCTS MACHINERY, EXCEPT ELECTRICAL				
3600 3700	ELECTRICAL MACHINERY, EQUIPMENT AND SUPPLIES TRANSPORTATION EQUIPMENT	4	30,215	11,681	722.77
3900 MFG-	MISCELLANEOUS MANUFACTURING TOT. MANUFACTURING	8 22	129,149 644,072	42,930 464,218	2,656.27 28,723.52
4200 4810 4830 4900 4920 TCU-	MOTOR FREIGHT TRANS., WAREHOUSING, TRANS. SERVICES TELEPHONE AND TELEGRAPH COMMUNICATIONS RADIO AND TELEVISION BROADCASTING ELECTRIC WATER AND SANITARY SERVICE UTILITIES GAS UTILITIES TOT. TRANSPORTATION, COMMUNICATIONS AND UTILITIES	21 26	48,540	44,197	2,734.69 81,601.79
5010 5020 5040 5060 5070 5080 5090 5092 WHSL	MOTOR VEHICLES AND AUTOMOTIVE EQUIPMENT DRUGS, CHEMICALS AND ALLIED PRODUCTS GROCERIES AND RELATED PRODUCTS ELECTRICAL GOODS AND HOUSEHOLD APPLIANCES HARDWARE, PLUMBING AND HEATING EQUIP. AND SUPPLIES MACHINERY, EQUIPMENT AND SUPPLIES MISCELLANEOUS WHOLESALERS PETROLEUM AND PETROLEUM PRODUCTS TOT. WHOLESALE TRADE	6 28 5 47	886,541 462,948 525,842 2,617,206	849,334 56,399 448,930 1,743,093	52,552.55 3,489.70 27,777.56 107,853.92
5200 5251 5300	BUILDING MATERIALS Hardware stores General merchandise, except department stores	8 7	1,005,413 232,886	744,853 165,827	46,087.79 10,260.52
5310	DEPARTMENT STORES	6	1,332,358	1,286,072	79,575.70

TAXATION AND REVENUE DEPARTMENT STATE OF NEW MEXICO COMBINED REVENUE SYSTEM ANALYSIS OF GROSS RECEIPTS TAX BY STANDARD INDUSTRIAL CLASSIFICATION

_

* MONTHLY * * EDITED *

BUSINESS ACTIVITY REPORTED IN APRIL, 1997

LOCATION : 03-106 CARLSBAD

SIC CODE		NO. TAX RETURNS	TOTAL REPORTED GROSS RECEIPTS	TAXABLE GROSS RECEIPTS	REPORTED TAX DUE
5400 5510	RETAIL FOOD STORES Motor vehicle dealers	11	3,599,074	3,281,932	203,069.50
5540	GASOLINE SERVICE STATIONS	3	100,420	45,153	2,793.82
5592	MOBILE HOME DEALERS	3	248,259	228,546	14,141.26
5599	MISCELLANEOUS VEHICLE AND AUTO ACCESSORY DEALERS	5	362,198	266,247	16,474.03
5600	APPAREL AND ACCESSORY STORES	8	341,896	341,353	21,121.22
5700	FURNITURE, HOME FURNISHINGS AND APPLIANCE STORES	7	249,098	249,098	15,412.97
5800	EATING AND DRINKING PLACES	24	1,020,014	1,003,409	62,042.68
5813	LIQUOR DISPENSERS - BY THE DRINK	3	156,580	156,580	9,688.41
5910	DRUG AND PROPRIETARY STORES	3 3	975,119	793,147	49,075.98
5920	PACKAGE LIQUOR STORES	•	010,110	,00,141	40,010.00
5990	MISCELLANEOUS RETAILERS	109	4,480,839	4,183,995	258,884.69
RETL	TOT. RETAIL TRADE	202	14,480,679	13,063,895	808,285.29
			11,100,010	10,000,000	000,200.20
6000	BANKS	5	339,650	291,183	18,016.93
6100	CREDIT AGENCIES, EXCEPT BANKS AND S-AND-L ASSOC.	•	,	201,100	10,010100
6120	SAVINGS AND LOAN ASSOCIATIONS				
6200	SECUTY. AND COMDTY. BROKERS, DELRS., EXCGS., SERV.				
6300	INSURANCE AGENTS, CARRIERS, BROKERS AND SERVICES	4	82,428	2,945	182.22
6510	REAL EST. OPER-LESR-AGT., ETC., AND TITLE ABSTRACT	17	229,858	164,819	10, 198.16
6550	REAL ESTATE SUBDIVIDERS AND DEVELOPERS	0	328,428-	215,438-	13,330.22-
6700	HOLDING AND OTHER INVESTMENT COMPANIES	-	,	2,	,
FIRE	TOT. FINANCE, INSURANCE AND REAL ESTATE	31	354,525	259,476	16,055.08
	•		,		
7000	HOTELS, MOTELS, TRAILER PARKS AND OTHER LODGING	15	222,997	195,857	12,118.62
7200	PERSONAL SERVICES	53	379,916	368,811	22,727.92
7300	MISCELLANEOUS BUSINESS SERVICES	32	930,639	906,658	56,099,46
7500	AUTOMOBILE RENTAL, REPAIR AND OTHER SERVICES	16	1,226,077	407,798	25,232.51
7600	MISCELLANEOUS REPAIR SERVICES	19	86,780	71,662	4,434.08
7800	MOTION PICTURE THEATERS AND PRODUCTION		,	,	·, ····
8010	PHYSICIANS, DENTISTS AND OTHERS	22	639,995	637,921	39,471.39
8060	HOSPITALS AND OTHER HEALTH SERVICES			,	
8100	LEGAL SERVICES	5	78,510	78,510	4,857.83
8200	EDUCATIONAL SERVICES	3	3,570	3,570	220.92
8600	NONPROFIT MEMBERSHIP ORGANIZATIONS	3	2,634	2,634	162.99
8900	MISCELLANEOUS SERVICES	125	1,241,148	1,128,066	69,799.15
8910	ENGINEERING AND ARCHITECTURAL SERVICES	5	36,149	26,508	1,640.15
SERV	TOT. SERVICES	302	10,099,055	5,097,830	315,336.01
					-
9999	NONCLASSIFIABLE ESTABLISHMENTS - (SERVICES)				
тот-	TOTAL FOR ALL INDUSTRIES IN THIS LOCATION	711	32,514,127	23,872,727	1,476,989.54
TEL-	INTERSTATE TELECOMMUNICATIONS	17	97,219	95,917	4,076.50

PAGE 155 RUN DATE: 05/12/97 RUN NUMBER: 910.00

PAGE 156 RUN DATE: 05/12/97 RUN NUMBER: 910.00

* MONTHLY * * EDITED *

APRIL, 1997 BUSINESS ACTIVITY REPORTED IN

LOCATION : 03-205 ARTESIA

SIC C O DE		NO. TAX RETURNS	TOTAL REPORTED GROSS RECEIPTS	TAXABLE GROSS RECEIPTS	REPORTED TAX DUE
0700 AGR I	AGRICULTURAL SERVICES TOT. AGRICULTURE				
1310 1381 1389 MINE	CRUDE PETROL., NATURAL GAS, NATURAL GAS LIQUIDS OIL AND GAS WELL DRILLING OIL AND GAS FIELD SERVICES, EXCEPT DRILLING TOT. MINING	6 9	68,010 406,079	63,335 401,404	3,918.85 24,836.85
1500 1610 1700 CONS	GENERAL BUILDING CONTRACTORS HIGHWAY CONTRACTORS SPECIAL TRADE CONTRACTORS TOT. CONTRACT CONSTRUCTION	24 45	115,249 589,794	96,661 564,453	5,980.91 34,925.54
2400 2700 2800 2900 3200 3500	LUMBER, WOOD AND PAPER PRODUCTS PRINTING AND PUBLISHING CHEMICALS AND ALLIED PRODUCTS PETROLEUM REFINING AND RELATED INDUSTRIES STONE, CLAY, GLASS, AND CONCRETE PRODUCTS MACHINERY, EXCEPT ELECTRICAL	3	188,739	114,899	7,109.38
3600 3700 3900 MFG-	ELECTRICAL MACHINERY,EQUIPMENT AND SUPPLIES TRANSPORTATION EQUIPMENT MISCELLANEOUS MANUFACTURING TOT. MANUFACTURING	3 17	764 7,059,072	757 886,379	46.83 54,844.74
4100 4200 4810 4830 4900 4920 TCU-	LOCAL AND HIGHWAY PASSENGER TRANSPORTATION MOTOR FREIGHT TRANS., WAREHOUSING, TRANS. SERVICES TELEPHONE AND TELEGRAPH COMMUNICATIONS RADIO AND TELEVISION BROADCASTING ELECTRIC WATER AND SANITARY SERVICE UTILITIES GAS UTILITIES TOT. TRANSPORTATION, COMMUNICATIONS AND UTILITIES	16 22 43	203,621 280,826 1,823,238	26,698 278,076 1,524,745	1,629.99 17,205.87 94,321.56
5020 5040 5080 5090 5092 WHSL	DRUGS, CHEMICALS AND ALLIED PRODUCTS GROCERIES AND RELATED PRODUCTS MACHINERY, EQUIPMENT AND SUPPLIES MISCELLANEOUS WHOLESALERS PETROLEUM AND PETROLEUM PRODUCTS TOT. WHOLESALE TRADE	7 26 4 40	527,485 182,406 453,583 1,421,065	381,909 90,393 327,046 998,617	23,630.65 5,595.92 20,235.96 61,792.30
5200 5251 5252 5300 5310	BUILDING MATERIALS HARDWARE STORES FARM EQUIPMENT DEALERS GENERAL MERCHANDISE, EXCEPT DEPARTMENT STORES DEPARTMENT STORES	4 4	166,238 1,141,637	107,489 1,115,008	6,650.90 68,991.12

TAXATION AND REVENUE DEPARTMENT STATE OF NEW MEXICO COMBINED REVENUE SYSTEM ANALYSIS OF GROSS RECEIPTS TAX BY STANDARD INDUSTRIAL CLASSIFICATION

_

PAGE 157 RUN DATE: 05/12/97 RUN NUMBER: 910.00

_

* MONTHLY * * EDITED *

BUSINESS ACTIVITY REPORTED IN APRIL, 1997

LOCATION : 03-205 ARTESIA

SIC CODE		NO. TAX RETURNS	TOTAL REPORTED GROSS RECEIPTS	TAXABLE GROSS RECEIPTS	REPORTED TAX DUE
5400 5510	RETAIL FOOD STORES MOTOR VEHICLE DEALERS	11	1,277,654	1,162,110	71,905.56
5600 5700	APPAREL AND ACCESSORY STORES FURNITURE, HOME FURNISHINGS AND APPLIANCE STORES	6	76,633	76,633	4,741.67
5800	EATING AND DRINKING PLACES	29	567,816	465,194	28,663,51
5813	LIQUOR DISPENSERS - BY THE DRINK	8	43,303	43,303	
5910 5920	DRUG AND PROPRIETARY STORES PACKAGE LIQUOR STORES	Ū	43,300	43,303	2,679.38
5990	MISCELLANEOUS RETAILERS	78	682,658	335,148	00 705 04
RETL	TOT. RETAIL TRADE	150	4,723,689	3,811,587	20,735.84
		150	4,723,669	3,811,587	235,720.11
6000	BANKS				
6100 6200	CREDIT AGENCIES, EXCEPT BANKS AND S-AND-L ASSOC. SECUTY. AND COMDTY. BROKERS, DELRS., EXCGS., SERV.				
6510	REAL EST. OPER-LESR-AGT., ETC., AND TITLE ABSTRACT	5	33,017	33,017	2,042.95
6700	HOLDING AND OTHER INVESTMENT COMPANIES	Ŭ	55,017	33,017	2,042.95
FIRE	TOT. FINANCE, INSURANCE AND REAL ESTATE	10	150,314	88,450	5,472.86
				00,400	5,472.00
7000	HOTELS, MOTELS, TRAILER PARKS AND OTHER LODGING	27	182,587	182,587	11,240,97
7200	PERSONAL SERVICES	36	166,673	166,673	10,292.42
7300	MISCELLANEOUS BUSINESS SERVICES	35	449,455	384,952	23,814.10
7500	AUTOMOBILE RENTAL, REPAIR AND OTHER SERVICES	10	69,007	67,596	4,170.24
7600	MISCELLANEOUS REPAIR SERVICES	13	272,587	217,041	13,429.41
7800	MOTION PICTURE THEATERS AND PRODUCTION		272,007	217,041	13,429.41
8010	PHYSICIANS, DENTISTS AND OTHERS	3	23,855	23,855	1,476.01
8060	HOSPITALS AND OTHER HEALTH SERVICES	6	165,096	150,979	9,341,80
8100	LEGAL SERVICES	· ·	100,000	150,373	9,341.80
8200	EDUCATIONAL SERVICES	3	1,271	1,271	78,63
8900	MISCELLANEOUS SERVICES	83	1,146,429	1,121,457	69,389.69
8910	ENGINEERING AND ARCHITECTURAL SERVICES		1,140,420	1,121,437	09,389.09
SERV	TOT. SERVICES	220	2,685,091	2,523,702	156,059.40
9999	NONCLASSIFIABLE ESTABLISHMENTS - (SERVICES)				
тот-	TOTAL FOR ALL INDUSTRIES IN THIS LOCATION	538	10 074 050	10,010,050	
	STREE TO ALL INDUSTRIES IN THIS LUCATION	538	18,871,058	10,812,053	668,760.16
TEL-	INTERSTATE TELECOMMUNICATIONS	- 18	120,063	110, 050	
		10	120,063	119,250	5,068.13

	D. 080 Monthly * Edited *	ANALYSIS OF GROSS	STATE COMBINED	OREVENUE DEP OF NEW MEXIC REVENUE SYS BY STANDARD	D TFM	ICATION	PAGE 158 RUN DATE: 05/12/97 RUN NUMBER: 910.00
		BUSIN	SS ACTIVITY R	EPORTED IN	APRIL, 1997		
LOCATI	IDN : 03-304	HOPE					
SIC CODE				NO. TAX RETURNS	TOTAL REPORTED GROSS RECEIPTS	TAXABLE GROSS RECEIPTS	REPORTED TAX DUE
1381 MINE	DIL AND GAS WELL DF TOT. MINING	RILLING					
4810 4900 TCU-	ELECTRIC WATER AND	GRAPH COMMUNICATIONS SANITARY SERVICE UTI I, COMMUNICATIONS AND	LITIES UTILITIES	6	7,679	6,733	404.00
5990 RETL	MISCELLANEOUS RETAI TOT. RETAIL TRADE	LERS					
7300 7500 8900 SERV	MISCELLANEOUS BUSIN AUTOMOBILE RENTAL, MISCELLANEOUS SERVI TOT. SERVICES	REPAIR AND OTHER SER	VICES	5	2,080	2,040	122.38

тот-	TOTAL FOR ALL INDUSTRIES IN THIS LOCATION	17	319,429	287,843	17,270.60
TEL-	INTERSTATE TELECOMMUNICATIONS	2	108	108	4.60

TAXATION AND REVENUE DEPARTMENT STATE OF NEW MEXICO COMBINED REVENUE SYSTEM ANALYSIS OF GROSS RECEIPTS TAX BY STANDARD INDUSTRIAL CLASSIFICATION

PAGE 159

RUN DATE: 05/12/97

RUN NUMBER: 910.00

* MONTHLY * * EDITED *

BUSINESS ACTIVITY REPORTED IN APRIL, 1997

LOCATION : 03-403 LOVING

SIC CODE		NO. TAX RETURNS	TOTAL REPORTED GROSS RECEIPTS	TAXABLE GROSS RECEIPTS	REPORTED TAX DUE
1400 MINE	NONMETALLIC MINERALS, EXCEPT FUELS AND POTASH TOT. MINING				
1500 1700 CONS	GENERAL BUILDING CONTRACTORS SPECIAL TRADE CONTRACTORS TOT. CONTRACT CONSTRUCTION	З	29,589	29,589	1,830.82
4100 4810 4900 4920 TCU-	LOCAL AND HIGHWAY PASSENGER TRANSPORTATION TELEPHONE AND TELEGRAPH COMMUNICATIONS ELECTRIC WATER AND SANITARY SERVICE UTILITIES GAS UTILITIES TOT. TRANSPORTATION, COMMUNICATIONS AND UTILITIES	11	1,467	1,362	84.28
5040 WHSL	GROCERIES AND RELATED PRODUCTS TOT. WHOLESALE TRADE	14	62,243	51,462	3,184.21
5300 5400 5990 RETL	GENERAL MERCHANDISE, EXCEPT DEPARTMENT STORES RETAIL FOOD STORES MISCELLANEOUS RETAILERS TOT. RETAIL TRADE	5 9	5,089 86,446	2,923 84,280	180.88 5,214.80
7200 7300 7500 8900 SERV	PERSONAL SERVICES MISCELLANEOUS BUSINESS SERVICES AUTOMOBILE RENTAL, REPAIR AND OTHER SERVICES MISCELLANEOUS SERVICES TOT. SERVICES	5 9	29,122 52,611	28,947 50,059	1,791.11 3,097.42
9999	NONCLASSIFIABLE ESTABLISHMENTS - (SERVICES)				
TOT-	TOTAL FOR ALL INDUSTRIES IN THIS LOCATION	38	237,245	215,737	13,348.71
TEL-	INTERSTATE TELECOMMUNICATIONS	11	1,804	1,753	74.50

TAXATION AND REVENUE DEPARTMENT STATE OF NEW MEXICO COMBINED REVENUE SYSTEM ANALYSIS OF GROSS RECEIPTS TAX BY STANDARD INDUSTRIAL CLASSIFICATION

PAGE 160 RUN DATE: 05/12/97 RUN NUMBER: 910.00

* MONTHLY * * EDITED *

BUSINESS ACTIVITY REPORTED IN APRIL, 1997

LOCATION : 03-003 RMDR EDDY CNTY

SIC CODE		NO. TAX RETURNS	TOTAL REPORTED GROSS RECEIPTS	TAXABLE GROSS RECEIPTS	REPORTED TAX DUE
0100 0700	AGRICULTURAL PRODUCTION AGRICULTURAL SERVICES				
AGRI	TOT. AGRICULTURE	3	106,405	26,860	1,510.87
1310 1381 1389 MINE	CRUDE PETROL., NATURAL GAS, NATURAL GAS LIQUIDS OIL AND GAS WELL DRILLING OIL AND GAS FIELD SERVICES, EXCEPT DRILLING TOT. MINING	3 14 31 48	43,875 3,661,031 3,568,513 7,273,419	43,875 3,572,930 3,530,109 7,146,914	2,467.95 200,977.30 198,568.65 402,013.90
1500 1610 1620	GENERAL BUILDING CONTRACTORS HIGHWAY CONTRACTORS NON-BUILDING HEAVY CONTRACTORS, EXCEPT HIGHWAY	9	7,429,361	7,310,464	411,213.61
1700 CONS	SPECIAL TRADE CONTRACTORS TOT. CONTRACT CONSTRUCTION	25 40	1,535,095 9,140,036	1,346,992 8,818,391	75,768.30 496,034.48
2700 2900 3200 3400 3600 3900 MFG-	PRINTING AND PUBLISHING PETROLEUM REFINING AND RELATED INDUSTRIES STONE, CLAY, GLASS, AND CONCRETE PRODUCTS PRIMARY METAL INDUST., FABRICATED METAL PRODUCTS ELECTRICAL MACHINERY, EQUIPMENT AND SUPPLIES MISCELLANEOUS MANUFACTURING	4	225,541	225,377	12,677.43
	TOT. MANUFACTURING	10	382,962	377,271	21,221.46
4200 4500	MOTOR FREIGHT TRANS., WAREHOUSING, TRANS. SERVICES	7	1,122,559	1,091,910	60,200.02
4810	TELEPHONE AND TELEGRAPH COMMUNICATIONS	21	168,629	148,199	8 220 04
4900 4920 TCU-	ELECTRIC WATER AND SANITARY SERVICE UTILITIES GAS UTILITIES	5	8,188,360	3,610,123	8,336.21 203,069.43
	TOT. TRANSPORTATION, COMMUNICATIONS AND UTILITIES	39	9,661,457	4,996,465	279,831.23
5020	DRUGS, CHEMICALS AND ALLIED PRODUCTS	4	79,652	28,492	1,602.67
5080	MACHINERY, EQUIPMENT AND SUPPLIES	4	894,339	865,391	
5090	MISCELLANEOUS WHOLESALERS	7	6,873,266	149,211	48,678.24
5092	PETROLEUM AND PETROLEUM PRODUCTS	4	85,238		8,393.14
WHSL	TOT. WHOLESALE TRADE	19	7,932,495	24,573 1,067,668	1,382.26 60,056.31
5252	FARM EQUIPMENT DEALERS	9	000 640		
5300 5310 5400 5540	GENERAL MERCHANDISE, EXCEPT DEPARTMENT STORES DEPARTMENT STORES RETAIL FOOD STORES GASOLINE SERVICE STATIONS	3	222,648 11,895	222,648 11,895	12,523.95 669.08
ECOO					

5600 APPAREL AND ACCESSORY STORES

5800 EATING AND DRINKING PLACES

5920 PACKAGE LIQUOR STORES



TAXATION AND REVENUE DEPARTMENT STATE OF NEW MEXICO COMBINED REVENUE SYSTEM

* MONTHLY *

ANALYSIS OF GROSS RECEIPTS TAX BY STANDARD INDUSTRIAL CLASSIFICATION

PAGE 161 RUN DATE: 05/12/97 RUN NUMBER: 910.00

* EDITED *

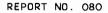
ECCATION : 05 005 KMDR EDDT CNTT	LOCATION	:	03-003	RMDR	EDDY	CNTY	
----------------------------------	----------	---	--------	------	------	------	--

SIC CODE		ND. TAX RETURNS	TOTAL REPORTED GROSS RECEIPTS	TAXABLE GROSS RECEIPTS	REPORTED TAX DUE
5990 RETL	MISCELLANEOUS RETAILERS TOT. RETAIL TRADE	39 59	784,343 1,415,608	603,657 1,234,843	33,955.67 69,459.93
7000 7200 7500 7500 7600 7900 8600 8900 8910 SERV	HOTELS, MOTELS, TRAILER PARKS AND OTHER LODGING PERSONAL SERVICES MISCELLANEOUS BUSINESS SERVICES AUTOMOBILE RENTAL, REPAIR AND OTHER SERVICES MISCELLANEOUS REPAIR SERVICES AMUSEMENT AND RECREATION SERVICES NONPROFIT MEMBERSHIP ORGANIZATIONS MISCELLANEOUS SERVICES ENGINEERING AND ARCHITECTURAL SERVICES TOT. SERVICES	4 10 6 7 61 93	3,995 72,385 55,276 45,376 1,409,185 2,154,429	3,995 72,376 54,154 45,376 1,278,371 2,022,485	224.72 4,071.18 3,046.16 2,552.38 71,907.83 113,764.28
TOT-	TOTAL FOR ALL INDUSTRIES IN THIS LOCATION	311	38,066,811	25,690,897	1,443,892.46
TEL-	INTERSTATE TELECOMMUNICATIONS	22	49,358	49,338	2,096.89

REPORT	NO.	080
--------	-----	-----

* MONTHLY * * EDITED *

SIC CODE		NO. TAX RETURNS	TOTAL REPORTED GROSS RECEIPTS	TAXABLE GROSS RECEIPTS	REPORTED TAX DUE
1389 MINE	OIL AND GAS FIELD SERVICES, EXCEPT DRILLING TOT. MINING				
1500 1620 1700 CONS	GENERAL BUILDING CONTRACTORS NON-BUILDING HEAVY CONTRACTORS, EXCEPT HIGHWAY SPECIAL TRADE CONTRACTORS TOT. CONTRACT CONSTRUCTION	33 51	1,541,806 2,529,030	1,304,002 2,223,674	83,130.16 141,759.30
2700 2800 3500 3600 3700	PRINTING AND PUBLISHING CHEMICALS AND ALLIED PRODUCTS MACHINERY, EXCEPT ELECTRICAL ELECTRICAL MACHINERY,EQUIPMENT AND SUPPLIES TRANSPORTATION EQUIPMENT	5	56,306	28,100	1,791.37
3900 MFG-	MISCELLANEOUS MANUFACTURING TOT. MANUFACTURING	7 17	19,268 92,389	11,633 54,299	741.62 3,461.56
4200 4500 4810	MOTOR FREIGHT TRANS., WAREHOUSING, TRANS. SERVICES AIR TRANSPORTATION				
4810 4830 4900 4920	TELEPHONE AND TELEGRAPH COMMUNICATIONS RADIO AND TELEVISION BROADCASTING ELECTRIC WATER AND SANITARY SERVICE UTILITIES GAS UTILITIES	27 5	288,646 184,931	286,451 184,931	18,260.65 11,789.33
TCU-	TOT. TRANSPORTATION, COMMUNICATIONS AND UTILITIES	38	1,263,332	1,027,422	65,497.54
5020 5060	DRUGS, CHEMICALS AND ALLIED PRODUCTS ELECTRICAL GOODS AND HOUSEHOLD APPLIANCES				
5070 5080	HARDWARE, PLUMBING AND HEATING EQUIP. AND SUPPLIES MACHINERY, EQUIPMENT AND SUPPLIES	4	315,326	219,427	13,988.46
5090 WHSL	MISCELLANEOUS WHOLESALERS TOT. WHOLESALE TRADE	25 33	77,569 484,934	37,779 303,933	2,408.77 19,376.10
5200 5300 5310 5400 5510	BUILDING MATERIALS GENERAL MERCHANDISE, EXCEPT DEPARTMENT STORES DEPARTMENT STORES RETAIL FOOD STORES MOTOR VEHICLE DEALERS	10 5 8	79,492 461,613 2,964,131	74,130 431,590 2,613,226	4,725.81 27,513.88 166,593.14
5540 5599 5600 5700 5800 5813 5910	GASOLINE SERVICE STATIONS MISCELLANEOUS VEHICLE AND AUTO ACCESSORY DEALERS APPAREL AND ACCESSORY STORES FURNITURE, HOME FURNISHINGS AND APPLIANCE STORES EATING AND DRINKING PLACES LIQUOR DISPENSERS - BY THE DRINK DRUG AND PROPRIETARY STORES	3 3 9 5 15 3	11,817 203,780 213,459 82,251 300,881 69,107	11,409 176,477 212,516 81,420 266,585 67,586	727.36 11,250.42 13,547.85 5,190.54 16,994.77 4,308.62



TAXATION AND REVENUE DEPARTMENT STATE OF NEW MEXICO COMBINED REVENUE SYSTEM

PAGE 163 RUN DATE: 05/12/97 RUN NUMBER: 910.00

* MONTHLY *

ANALYSIS OF GROSS RECEIPTS TAX BY STANDARD INDUSTRIAL CLASSIFICATION

* EDITED *

BUSINESS ACTIVITY REPORTED IN APRIL, 1997

LOCATION : 08-107 SILVER CITY

SIC CODE		ND. TAX RETURNS	TOTAL REPORTED GROSS RECEIPTS	TAXABLE GROSS RECEIPTS	REPORTED TAX DUE
5920 5990 RETL	PACKAGE LIQUOR STORES MISCELLANEOUS RETAILERS TOT. RETAIL TRADE	6 102 175	18,508 3,610,671 8,880,189	18,508 3,396,306 7,934,066	1,179.87 216,362.33 505,644.53
6000 6100 6200 6300	BANKS CREDIT AGENCIES, EXCEPT BANKS AND S-AND-L ASSOC. SECUTY. AND COMDTY. BROKERS, DELRS., EXCGS., SERV. INSURANCE AGENTS, CARRIERS, BROKERS AND SERVICES	3	13,171	12,952	825.66
6510 6550 6700	REAL EST. OPER-LESR-AGT., ETC., AND TITLE ABSTRACT REAL ESTATE SUBDIVIDERS AND DEVELOPERS HOLDING AND OTHER INVESTMENT COMPANIES	9	85,393	46,762	2,981.07
FIRE	TOT. FINANCE, INSURANCE AND REAL ESTATE	20	208,320	155,575	9,917.94
7000 7200 7300 7500 7600 7800	HOTELS, MOTELS, TRAILER PARKS AND OTHER LODGING PERSONAL SERVICES MISCELLANEOUS BUSINESS SERVICES AUTOMOBILE RENTAL, REPAIR AND OTHER SERVICES MISCELLANEOUS REPAIR SERVICES MOTION PICTURE THEATERS AND PRODUCTION	24 24 17 8	200,615 123,229 209,949 53,266	200,615 121,677 145,932 46,374	12,764.35 7,756.90 9,303.17 2,956.33
7900 8010 8060 8100	AMUSEMENT AND RECREATION SERVICES PHYSICIANS, DENTISTS AND OTHERS HOSPITALS AND OTHER HEALTH SERVICES LEGAL SERVICES	20 10 6	499,059 465,368 35,873	497,129 417,259 35,873	31,691.95 26,600.24 2,286.93
8200 8900	EDUCATIONAL SERVICES MISCELLANEOUS SERVICES	3 94	9,127 357,167	9,127 300,737	581.87 19,147.86
89 10 SERV	ENGINEERING AND ARCHITECTURAL SERVICES TOT. SERVICES	214	2,096,294	1,861,575	118,626.45
9999	NONCLASSIFIABLE ESTABLISHMENTS - (SERVICES)				
тот-	TOTAL FOR ALL INDUSTRIES IN THIS LOCATION	552	15,580,003	13,572,172	865,024.67
TEL-	INTERSTATE TELECOMMUNICATIONS	19	141,252	140,233	5,959.89

TAXATION AND REVENUE DEPARTMENT STATE OF NEW MEXICO COMBINED REVENUE SYSTEM ANALYSIS OF GROSS RECEIPTS TAX BY STANDARD INDUSTRIAL CLASSIFICATION

* MONTHLY * * EDITED *

BUSINESS ACTIVITY REPORTED IN APRIL, 1997

LOCATION : 08-206 BAYARD

SIC CODE		NO. TAX RETURNS	TOTAL REPORTED GROSS RECEIPTS	TAXABLE GROSS RECEIPTS	REPORTED TAX DUE
1389 MINE	OIL AND GAS FIELD SERVICES, EXCEPT DRILLING TOT. MINING				
1700 CONS	SPECIAL TRADE CONTRACTORS TOT. CONTRACT CONSTRUCTION	7 7	21,874 21,874	21,874 21,874	1,394.46 1,394.46
2000 2700 2800 3600	FOOD AND KINDRED PRODUCTS, EXCEPT MEAT PRODUCTS PRINTING AND PUBLISHING CHEMICALS AND ALLIED PRODUCTS ELECTRICAL MACHINERY,EQUIPMENT AND SUPPLIES				
MFG-	TOT. MANUFACTURING	4	27,726	2,157	137.51
4200 4810 4900 4920	MOTOR FREIGHT TRANS., WAREHOUSING, TRANS. SERVICES TELEPHONE AND TELEGRAPH COMMUNICATIONS ELECTRIC WATER AND SANITARY SERVICE UTILITIES GAS UTILITIES	20	50,494	50,456	3,215.27
тси-	TOT. TRANSPORTATION, COMMUNICATIONS AND UTILITIES	24	188,823	169,061	10,776.37
5080 5090 WHSL	MACHINERY, EQUIPMENT AND SUPPLIES MISCELLANEOUS WHOLESALERS TOT. WHOLESALE TRADE	5	164,407	154,792	9,867.99
5251 5300 5400	HARDWARE STORES General merchandise, except department stores Retail food stores	З	9,542	9,542	608.30
5800 5813	EATING AND DRINKING PLACES LIQUOR DISPENSERS - BY THE DRINK	7	63,783	63,783	4,066.15
5990 Retl	MISCELLANEOUS RETAILERS TOT. RETAIL TRADE	13 27	264,980 643,021	261,277 592,051	16,644.94 37,731.82
6000 6100 FIRE	BANKS CREDIT AGENCIES, EXCEPT BANKS AND S-AND-L ASSOC. TOT. FINANCE, INSURANCE AND REAL ESTATE				
7000 7200 7300 7500 7600	HOTELS, MOTELS, TRAILER PARKS AND OTHER LODGING PERSONAL SERVICES MISCELLANEOUS BUSINESS SERVICES AUTOMOBILE RENTAL, REPAIR AND OTHER SERVICES MISCELLANEOUS REPAIR SERVICES	4 6	13,596 55,632	13,596 55,257	866.73 3,522.62
8900 SERV	MISCELLANEOUS SERVICES TOT. SERVICES	5 20	271 89,918	269 85,974	17.14 5,480.84

PAGE 164 RUN DATE: 05/12/97 RUN NUMBER: 910.00

REPORT NO. 080 * MONTHLY * * EDITED *	STA'	AND REVENUE DEP TE OF NEW MEXIC NED REVENUE SYS AX BY STANDARD	O TEM	ICATION	PAGE 165 RUN DATE: 05/12/97 RUN NUMBER: 910.00
	BUSINESS ACTIVITY	Y REPORTED IN	APRIL, 1997		
LOCATION : 08-206	BAYARD				
SIC CODE		NO. TAX RETURNS	TOTAL REPORTED GROSS RECEIPTS	TAXABLE GROSS RECEIPTS	REPORTED TAX DUE
TOT- TOTAL FOR ALL IN	DUSTRIES IN THIS LOCATION	91	1,163,245	1,042,600	66,453.05
TEL- INTERSTATE TELEC	OMMUNICATIONS	17	20,975	20,959	890.75

REPORT NO		S COM	N AND REVENUE DEP TATE OF NEW MEXIC BINED REVENUE SYS	O TEM		PAGE 166 RUN DATE: 05/12/97 RUN NUMBER: 910.00
	MONTHLY * EDITED *	ANALYSIS OF GROSS RECEIPTS	TAX BY STANDARD	INDUSTRIAL CLASSIF	ICATION	
		BUSINESS ACTIV	ITY REPORTED IN	APRIL, 1997		
LOCATI	ION : 08-305	SANTA CLARA				
SIC CODE			ND. TAX RETURNS	TOTAL REPORTED GROSS RECEIPTS	TAXABLE GROSS RECEIPTS	REPORTED TAX DUE
1700 CONS	SPECIAL TRADE TOT. CONTRACT					
3600 MFG-	ELECTRICAL MAG TOT. MANUFACTU	CHINERY,EQUIPMENT AND SUPPLIES				
4810 4900 4920 TCU-	ELECTRIC WATER GAS UTILITIES	TELEGRAPH COMMUNICATIONS AND SANITARY SERVICE UTILITIES ATION, COMMUNICATIONS AND UTILITIE				
5070 5090 WHSL		BING AND HEATING EQUIP. AND SUPPLI WHOLESALERS		66,961	60,876	3,842.81
5300 5813 5990 RETL	GENERAL MERCHA LIQUOR DISPENS MISCELLANEOUS TOT. RETAIL TR		5 9	3,076 19,140	3,076 19,140	193.72
6510 FIRE	REAL EST. OPER TOT. FINANCE,	-LESR-AGT., ETC., AND TITLE ABSTRA INSURANCE AND REAL ESTATE	-	10,140	13, 140	1,207.75
7200 7300 7600 7900 8010	MISCELLANEOUS AMUSEMENT AND PHYSICIANS, DE	BUSINESS SERVICES REPAIR SERVICES RECREATION SERVICES NTISTS AND OTHERS				
8900 SERV	MISCELLANEOUS TOT. SERVICES	SERVICES	8	73,012	64,310	4,059.59
TOT-	TOTAL FOR ALL	INDUSTRIES IN THIS LOCATION	34	161,983	146,602	9,253.80
TEL-	INTERSTATE TEL	ECOMMUNICATIONS	9	3,576	3,575	151.92

TAXATION AND REVENUE DEPARTMENT STATE OF NEW MEXICO COMBINED REVENUE SYSTEM ANALYSIS OF GROSS RECEIPTS TAX BY STANDARD INDUSTRIAL CLASSIFICATION PAGE 167 RUN DATE: 05/12/97 RUN NUMBER: 910.00

* MONTHLY *

* EDITED *

LOCATION :	08-404	HURLEY

SIC CODE		NO. TAX RETURNS	TOTAL REPORTED GROSS RECEIPTS	TAXABLE GROSS RECEIPTS	REPORTED TAX DUE
1020 MINE	COPPER TOT. MINING				
1700 CONS	SPECIAL TRADE CONTRACTORS TOT. CONTRACT CONSTRUCTION	6 6	138,889 138,889	17,762 17,762	1,132.36 1,132.36
2800 3600 MFG-	CHEMICALS AND ALLIED PRODUCTS ELECTRICAL MACHINERY,EQUIPMENT AND SUPPLIES TOT. MANUFACTURING				
4000 4810 4900 4920	RAILROAD TRANSPORTATION TELEPHONE AND TELEGRAPH COMMUNICATIONS ELECTRIC WATER AND SANITARY SERVICE UTILITIES GAS UTILITIES	11	12,164	12,159	775.12
TCU-	TOT. TRANSPORTATION, COMMUNICATIONS AND UTILITIES	14	246,844	64,261	4,096.66
5060 5070 5090 WHSL	ELECTRICAL GOODS AND HOUSEHOLD APPLIANCES HARDWARE, PLUMBING AND HEATING EQUIP. AND SUPPLIES MISCELLANEOUS WHOLESALERS TOT. WHOLESALE TRADE	З	25,689	8,043	512.75
5300 5800 5990 RETL	GENERAL MERCHANDISE, EXCEPT DEPARTMENT STORES EATING AND DRINKING PLACES MISCELLANEOUS RETAILERS TOT. RETAIL TRADE	5 8	9,772- 1,157	9,775- 1,154	623.71- 73.02
7200 7300 8900 SERV	PERSONAL SERVICES MISCELLANEOUS BUSINESS SERVICES MISCELLANEOUS SERVICES TOT. SERVICES	6 9	48,810 50,351	48,810 50,278	3,111.63 3,205.23
тот-	TOTAL FOR ALL INDUSTRIES IN THIS LOCATION	43	479,528	146,867	9,362.25
TEL-	INTERSTATE TELECOMMUNICATIONS	10	8,581	8,580	364.65

PAGE 168 RUN DATE: 05/12/97 RUN NUMBER: 910.00

* EDITED *

BUSINESS ACTIVITY REPORTED IN APRIL, 1997

LOCATION : 08-008 RMDR GRANT CNTY

SIC CODE		NO. TAX RETURNS	TOTAL REPORTED GROSS RECEIPTS	TAXABLE GROSS RECEIPTS	REPORTED TAX DUE
0100 0700 AGRI	AGRICULTURAL PRODUCTION AGRICULTURAL SERVICES TOT. AGRICULTURE	4	7,889	7,889	458.55
1020 1094 1310 MINE	COPPER URANIUM CRUDE PETROL., NATURAL GAS, NATURAL GAS LIQUIDS TOT. MINING	3	60,693	28,034	1,629.48
1500	GENERAL BUILDING CONTRACTORS	17	2,174,051	2,139,041	124,331.75
1610 1620	HIGHWAY CONTRACTORS Non-Building Heavy contractors, except Highway	28	709,778	707,631	41,131.07
1700 CONS	SPECIAL TRADE CONTRACTORS Tot. Contract construction	28 49	4,034,785	3,991,062	231,980.48
2400 2700 2800	LUMBER, WOOD AND PAPER PRODUCTS PRINTING AND PUBLISHING CHEMICALS AND ALLIED PRODUCTS				
3600 3900 MFG-	ELECTRICAL MACHINERY,EQUIPMENT AND SUPPLIES MISCELLANEOUS MANUFACTURING TOT. MANUFACTURING	9 15	61,903 69,398	57,256 64,751	3,327.98 3,763.62
4100	LOCAL AND HIGHWAY PASSENGER TRANSPORTATION	_		445 450	
4200 4500	MOTOR FREIGHT TRANS., WAREHOUSING, TRANS. SERVICES AIR TRANSPORTATION	7 4	425,879 29,336	425,879 23,400	24,754.20 1,360.12
4810	TELEPHONE AND TELEGRAPH COMMUNICATIONS	16	195,581	195,456	11,360.88
4900	ELECTRIC WATER AND SANITARY SERVICE UTILITIES	8	3,502,200	3,444,947	200,237.57
4920 TCU-	GAS UTILITIES TOT. TRANSPORTATION, COMMUNICATIONS AND UTILITIES	39	4,253,908	4,185,694	243,293.48
5010 5070	MOTOR VEHICLES AND AUTOMOTIVE EQUIPMENT HARDWARE, PLUMBING AND HEATING EQUIP. AND SUPPLIES				
5090	MISCELLANEOUS WHOLESALERS	9	34,269	29,409	1,709.40
WHSL	TOT. WHOLESALE TRADE	12	47,709	30, 199	1,755.32
5200	BUILDING MATERIALS				
5300 5310	GENERAL MERCHANDISE, EXCEPT DEPARTMENT STORES DEPARTMENT STORES	8	34,239	33,983	1,975.24
5400 5540	RETAIL FOOD STORES GASOLINE SERVICE STATIONS	4	112,247	58,999	3,429.30
5700	FURNITURE, HOME FURNISHINGS AND APPLIANCE STORES				
5800	EATING AND DRINKING PLACES	3	5,077	5,077	295.09
5813 5990	LIQUOR DISPENSERS - BY THE DRINK MISCELLANEOUS RETAILERS	3 39	52,496 1,181,846	51,232 1,068,368	2,977.86 62,087.31
2990	MIJUELLANEUUJ RETAILERJ	39	1,101,040	1,000,000	02,007.01

TAXATION AND REVENUE DEPARTMENT STATE OF NEW MEXICO COMBINED REVENUE SYSTEM ANALYSIS OF GROSS RECEIPTS TAX BY STANDARD INDUSTRIAL CLASSIFICATION

PAGE 169 RUN DATE: 05/12/97

RUN NUMBER: 910.00

* MONTHLY * * EDITED *

BUSINESS ACTIVITY REPORTED IN APRIL, 1997

LOCATION : 08-008 RMDR GRANT CNTY

SIC CODE		ND. TAX RETURNS	TOTAL REPORTED GROSS RECEIPTS	TAXABLE GROSS RECEIPTS	REPORTED TAX DUE
RETL	TOT. RETAIL TRADE	61	1,402,409	1,234,162	71,724.14
6200 6300 6510 FIRE	SECUTY. AND COMDTY. BROKERS, DELRS., EXCGS., SERV. INSURANCE AGENTS, CARRIERS, BROKERS AND SERVICES REAL EST. OPER-LESR-AGT., ETC., AND TITLE ABSTRACT				
FIRE	TOT. FINANCE, INSURANCE AND REAL ESTATE	3	18,890	18,890	1,098.00
7000 7200 7500 7500 7600 7900 8010 8060 8900 8910 SERV	HOTELS, MOTELS, TRAILER PARKS AND OTHER LODGING PERSONAL SERVICES MISCELLANEOUS BUSINESS SERVICES AUTOMOBILE RENTAL, REPAIR AND OTHER SERVICES MISCELLANEOUS REPAIR SERVICES AMUSEMENT AND RECREATION SERVICES PHYSICIANS, DENTISTS AND OTHERS HOSPITALS AND OTHER HEALTH SERVICES MISCELLANEOUS SERVICES ENGINEERING AND ARCHITECTURAL SERVICES TOT. SERVICES	11 3 16 4 37 84	82,538 8,799 2,379,112 44,699 19,584 120,944 3,353,729	76,138 8,799 1,525,668 44,699 11,520 88,535 2,453,062	4,425.53 511.41 88,679.47 2,598.12 669.62 5,146.07 142,584.22
TOT-	TOTAL FOR ALL INDUSTRIES IN THIS LOCATION	270	13,249,410	12,013,743	698,287.29
TEL-	INTERSTATE TELECOMMUNICATIONS	22	96,883	96,823	4,114.99

REPORT	NO.	080
--------	-----	-----

PAGE 170 RUN DATE: 05/12/97 RUN NUMBER: 910.00

* MONTHLY * * EDITED *

BUSINESS ACTIVITY REPORTED IN

APRIL, 1997

LOCATION : 24-108 SANTA ROSA

SIC		NO. TAX Returns	TOTAL REPORTED GROSS RECEIPTS	TAXABLE GROSS RECEIPTS	REPORTED TAX DUE
1389 MINE	OIL AND GAS FIELD SERVICES, EXCEPT DRILLING TOT. MINING				
1500 1610 1700 CONS	GENERAL BUILDING CONTRACTORS HIGHWAY CONTRACTORS SPECIAL TRADE CONTRACTORS TOT. CONTRACT CONSTRUCTION	7 12	28,665 149,516	13,223 106,705	809.93 6,535.68
2700 3600 3900 MFG-	PRINTING AND PUBLISHING ELECTRICAL MACHINERY,EQUIPMENT AND SUPPLIES MISCELLANEOUS MANUFACTURING TOT. MANUFACTURING	5	10,000		
4200		5	16,028	14,772	904.76
4810 4830 4900	MOTOR FREIGHT TRANS., WAREHOUSING, TRANS. SERVICES TELEPHONE AND TELEGRAPH COMMUNICATIONS RADIO AND TELEVISION BROADCASTING	18	85,057	77,559	4,750.51
TCU-		22	229,267	199,244	12,203.66
5040 5080	GROCERIES AND RELATED PRODUCTS MACHINERY, EQUIPMENT AND SUPPLIES				
5090 5092	MISCELLANEOUS WHOLESALERS PETROLEUM AND PETROLEUM PRODUCTS	4	9,210	4,250	260.34
WHSL	TOT. WHOLESALE TRADE	10	92,829	53,900	3,301.38
5300 5400	GENERAL MERCHANDISE, EXCEPT DEPARTMENT STORES	4	36,067	11,395	697.91
5540 5599	GASOLINE SERVICE STATIONS MISCELLANEOUS VEHICLE AND AUTO ACCESSORY DEALERS	4	98,020	97,344	5,962.29
5600 5700	APPAREL AND ACCESSORY STORES FURNITURE, HOME FURNISHINGS AND APPLIANCE STORES	Э	10,060	10,060	616.18
5800 5813 5910	2800 EATING AND DRINKING PLACES 5813 LIQUOR DISPENSERS - BY THE DRINK 5910 DRUG AND PROPRIETARY STORES 5990 MISCELLANEOUS RETAILERS	8	213,882	213,882	13,100.25
5990 RETL		15 42	1,177,477 1,863,321	499,577 1,116,192	30,599.06 68,366.70
6300 FIRE	INSURANCE AGENTS, CARRIERS, BROKERS AND SERVICES TOT. FINANCE, INSURANCE AND REAL ESTATE				
7000 7200	HOTELS, MOTELS, TRAILER PARKS AND OTHER LODGING PERSONAL SERVICES	15	246,780	246,780	15,115.27
7300	MISCELLANEOUS BUSINESS SERVICES	5	40,227	22,437	1,374.28



TAXATION AND REVENUE DEPARTMENT STATE OF NEW MEXICO COMBINED REVENUE SYSTEM ANALYSIS OF GROSS RECEIPTS TAX BY STANDARD INDUSTRIAL CLASSIFICATION

PAGE 171 RUN DATE: 05/12/97 RUN NUMBER: 910.00

* MONTHLY * * EDITED *

BUSINESS ACTIVITY REPORTED IN APRIL, 1997

LOCATION : 24-108 SANTA ROSA

SIC CODE		NO. TAX RETURNS	TOTAL REPORTED GROSS RECEIPTS	TAXABLE GROSS RECEIPTS	REPORTED TAX DUE
7500 7600	AUTOMOBILE RENTAL, REPAIR AND OTHER SERVICES MISCELLANEOUS REPAIR SERVICES	6	51,128	43,374	2,656.69
7800 7900	MOTION PICTURE THEATERS AND PRODUCTION AMUSEMENT AND RECREATION SERVICES	8	35,288	35,288	2,161.39
8010 8060	PHYSICIANS, DENTISTS AND OTHERS HOSPITALS AND OTHER HEALTH SERVICES	4	11,389	11,389	697.55
8900 SERV	MISCELLANEOUS SERVICES TOT. SERVICES	19 63	23,833 458,119	23,755 403,497	1,454.99 24,714.20
9999	NONCLASSIFIABLE ESTABLISHMENTS - (SERVICES)				
тот-	TOTAL FOR ALL INDUSTRIES IN THIS LOCATION	157	2,873,252	1,958,482	119,956.97
TEL-	INTERSTATE TELECOMMUNICATIONS	8	1,156	1,154	49.02

PAGE 172 RUN DATE: 05/12/97 RUN NUMBER: 910.00

* MONTHLY * * EDITED *

LOCATION	:	24-207	VAUGHN

SIC CODE		NO. TAX RETURNS	TOTAL REPORTED GROSS RECEIPTS	TAXABLE GROSS RECEIPTS	REPORTED TAX DUE
1500 1610 1700 CONS	GENERAL BUILDING CONTRACTORS HIGHWAY CONTRACTORS SPECIAL TRADE CONTRACTORS TOT. CONTRACT CONSTRUCTION	3	2,803	2,803	169.95
4810 4830 4900	TELEPHONE AND TELEGRAPH COMMUNICATIONS RADIO AND TELEVISION BROADCASTING ELECTRIC WATER AND SANITARY SERVICE UTILITIES	7	16,457	15,021	910.67
4920 TCU-	GAS UTILITIES Tot. TRANSPORTATION, COMMUNICATIONS AND UTILITIES	11	68,755	59,760	3,622.97
5040 5080 WHSL	GROCERIES AND RELATED PRODUCTS MACHINERY, EQUIPMENT AND SUPPLIES TOT. WHOLESALE TRADE				
5300 5400 5540	GENERAL MERCHANDISE, EXCEPT DEPARTMENT STORES RETAIL FOOD STORES GASOLINE SERVICE STATIONS MISCELLANES VEHICLE AND AUTO ACCESSORY DEALERS	3	7,578	6,502	394.20
5599 5800	MISCELLANEOUS VEHICLE AND AUTO ACCESSORY DEALERS EATING AND DRINKING PLACES	3 5	12,743 21,272	12,743 17,454	772.57 1.058.17
5990 RETL	MISCELLANEOUS RETAILERS TOT. RETAIL TRADE	17	110,990	104,594	6,341.02
6000 F I R E	BANKS TOT. FINANCE, INSURANCE AND REAL ESTATE				
7000 7200 7300	HOTELS, MOTELS, TRAILER PARKS AND OTHER LODGING PERSONAL SERVICES MISCELLANEOUS BUSINESS SERVICES	3	12,945	12,945	784.79
7500 8900 SERV	AUTOMOBILE RENTAL, REPAIR AND OTHER SERVICES MISCELLANEOUS SERVICES TOT. SERVICES	5 13	5,121 24,396	5,121 24,266	310.45 1,471.11
TOT-	TOTAL FOR ALL INDUSTRIES IN THIS LOCATION	47	211,543	194,929	11,817.58
TEL-	INTERSTATE TELECOMMUNICATIONS	2	240	240	10.19

	0. 080 Monthly * Edited *	S	N AND REVENUE DEP TATE OF NEW MEXIC BINED REVENUE SYS TAX BY STANDARD	0 TFM	ICATION	PAGE 173 RUN DATE: 05/12/97 RUN NUMBER: 910.00
		BUSINESS ACTIV	ITY REPORTED IN	APRIL, 1997		
LOCAT	ION : 24-024 RMDR GU	ADALUPE CNTY				
SIC CODE			NO. TAX RETURNS	TOTAL REPORTED GROSS RECEIPTS	TAXABLE GROSS RECEIPTS	REPORTED TAX DUE
1389 MINE	OIL AND GAS FIELD S TOT. MINING	ERVICES, EXCEPT DRILLING				
1500 1700 CONS	GENERAL BUILDING CO SPECIAL TRADE CONTR TOT. CONTRACT CONST	ACTORS	6 8 14	241,954 91,710 333,665	194,841 69,549 264,390	10,472.69 3,738.25 14,210.94
4200 4810 4900 TCU-	TELEPHONE AND TELEG	., WAREHOUSING, TRANS. SERVI RAPH COMMUNICATIONS SANITARY SERVICE UTILITIES , COMMUNICATIONS AND UTILITI	8	34,814 106,915	32,03 7 95,415	1,722.00 5,128.54
5040 5090 WHSL	GROCERIES AND RELAT MISCELLANEOUS WHOLE TOT. WHOLESALE TRAD	SALERS			00,410	5,120.34
5300 5400 5540 5990 RETL	RETAIL FOOD STORES GASOLINE SERVICE ST, MISCELLANEOUS RETAI TOT. RETAIL TRADE	LERS	9 12	6,200 26,133	3,757 17,700	201.93 951.41
6300 FIRE	INSURANCE AGENTS, CA TOT. FINANCE, INSURA	ARRIERS, BROKERS AND SERVICE ANCE AND REAL ESTATE	S			
7300 8900 SERV	MISCELLANEOUS BUSIN MISCELLANEOUS SERVIC TOT. SERVICES	ESS SERVICES CES	4 3 7	2,151 903 3,054	2,110 903 3,012	113.39 48.52 161.91
TOT-	TOTAL FOR ALL INDUS	TRIES IN THIS LOCATION	49	513,500	424,059	22,793.19

TEL- INTERSTATE TELECOMMUNICATIONS 13 1,707

.

1,707

72.54

REPORT	NO.	080
--------	-----	-----

PAGE 174 RUN DATE: 05/12/97 RUN NUMBER: 910.00

* MONTHLY * * EDITED *

LOCATION	:	31-109	ROY	

SIC CODE		NO. TAX RETURNS	TOTAL REPORTED GROSS RECEIPTS	TAXABLE GROSS RECEIPTS	REPORTED TAX DUE
0100 AGRI	AGRICULTURAL PRODUCTION TOT. AGRICULTURE				
1700 CONS	SPECIAL TRADE CONTRACTORS TOT. CONTRACT CONSTRUCTION				
3600 MFG-	ELECTRICAL MACHINERY,EQUIPMENT AND SUPPLIES Tot. MANUFACTURING				
48 10 4900 TCU-	TELEPHONE AND TELEGRAPH COMMUNICATIONS ELECTRIC WATER AND SANITARY SERVICE UTILITIES TOT. TRANSPORTATION, COMMUNICATIONS AND UTILITIES	9	25,054	21,765	1,319.50
5090 WHSL	MISCELLANEOUS WHOLESALERS TOT. WHOLESALE TRADE	3 3	20,125 20,125	3,538 3,538	214.47 214.47
5300 5400 5800 5813 5990 RETL	GENERAL MERCHANDISE, EXCEPT DEPARTMENT STORES RETAIL FOOD STORES EATING AND DRINKING PLACES LIQUOR DISPENSERS - BY THE DRINK MISCELLANEOUS RETAILERS TOT. RETAIL TRADE	5 10	26,852 94,138	26,805 86,877	1,625.08 5,266.92
6000 F I R E	BANKS TOT. FINANCE, INSURANCE AND REAL ESTATE				
7200 7300 7500 8900 SERV	PERSONAL SERVICES MISCELLANEOUS BUSINESS SERVICES AUTOMOBILE RENTAL, REPAIR AND OTHER SERVICES MISCELLANEOUS SERVICES TOT. SERVICES	6	7,091	7,044	427.05
TOT-	TOTAL FOR ALL INDUSTRIES IN THIS LOCATION	33	156,121	125,153	7,587.39
TEL-	INTERSTATE TELECOMMUNICATIONS	5	2,020	1,998	84.91

	STATE	OF NEW MEXIC REVENUE SYS	0 TEM	CATION	PAGE 175 RUN DATE: 05/12/97 RUN NUMBER: 910.00
	BUSINESS ACTIVITY R	EPORTED IN	APRIL, 1997		
LOCAT	ION : 31-208 MOSQUERO				
SIC CODE		NO. TAX RETURNS	TOTAL REPORTED GROSS RECEIPTS	TAXABLE GROSS RECEIPTS	REPORTED TAX DUE
4810 4900 TCU- 5090 WHSL 5300 5990 RETL	TELEPHONE AND TELEGRAPH COMMUNICATIONS ELECTRIC WATER AND SANITARY SERVICE UTILITIES TOT. TRANSPORTATION, COMMUNICATIONS AND UTILITIES MISCELLANEOUS WHOLESALERS TOT. WHOLESALE TRADE GENERAL MERCHANDISE, EXCEPT DEPARTMENT STORES MISCELLANEOUS RETAILERS TOT. RETAIL TRADE	8	11,482	9,165	498.32
7200 7300 8900 SERV	PERSONAL SERVICES MISCELLANEOUS BUSINESS SERVICES MISCELLANEOUS SERVICES TOT. SERVICES	4	138	136	7.39
TOT-	TOTAL FOR ALL INDUSTRIES IN THIS LOCATION	17	13,121	10,802	587.32

4

350

350

14.86

TEL- INTERSTATE TELECOMMUNICATIONS

PAGE 176 RUN DATE: 05/12/97 RUN NUMBER: 910.00

- * MONTHLY *
- * EDITED *

LOCAT	ION : 31-031 RMDR HARDING CNTY				
SIC CODE		NO. TAX RETURNS	TOTAL REPORTED GROSS RECEIPTS	TAXABLE GROSS RECEIPTS	REPORTED TAX DUE
O1OO AGRI	AGRICULTURAL PRODUCTION TOT. AGRICULTURE				
1389 MINE	OIL AND GAS FIELD SERVICES, EXCEPT DRILLING TOT. MINING				
1700 CDNS	SPECIAL TRADE CONTRACTORS TOT. CONTRACT CONSTRUCTION	4 4	7,432 7,432	5,627 5,627	295.40 295.40
2900 3600 3900 MFG-	PETROLEUM REFINING AND RELATED INDUSTRIES ELECTRICAL MACHINERY,EQUIPMENT AND SUPPLIES MISCELLANEOUS MANUFACTURING TOT. MANUFACTURING	3	5,534	5,534	290.55
4 100 48 10	LOCAL AND HIGHWAY PASSENGER TRANSPORTATION TELEPHONE AND TELEGRAPH COMMUNICATIONS	5	12,543	11,699	614.19
4900 TCU-	ELECTRIC WATER AND SANITARY SERVICE UTILITIES Tot. Transportation, communications and utilities	9	77,011	74,896	3,932.02
5090 WHSL	MISCELLANEOUS WHOLESALERS TOT. WHOLESALE TRADE				
5510 5990 RETL	MOTOR VEHICLE DEALERS MISCELLANEOUS RETAILERS TOT. RETAIL TRADE	6	11,326	11,326	594.63
7300 8900 SERV	MISCELLANEOUS BUSINESS SERVICES MISCELLANEOUS SERVICES TOT. SERVICES				
TOT-	TOTAL FOR ALL INDUSTRIES IN THIS LOCATION	28	110,465	106,395	5,585.73
TEL-	INTERSTATE TELECOMMUNICATIONS	6	446	446	18.96

TAXATION AND REVENUE DEPARTMENT STATE OF NEW MEXICO COMBINED REVENUE SYSTEM ANALYSIS OF GROSS RECEIPTS TAX BY STANDARD INDUSTRIAL CLASSIFICATION

PAGE 177 RUN DATE: 05/12/97 RUN NUMBER: 910.00

* MONTHLY * * EDITED *

LOCAT	ION : 23-110 LORDSBURG				
SIC CODE		NO. TAX RETURNS	TOTAL REPORTED GROSS RECEIPTS	TAXABLE GROSS RECEIPTS	REPORTED TAX DUE
1500 1700 CONS	GENERAL BUILDING CONTRACTORS SPECIAL TRADE CONTRACTORS TOT. CONTRACT CONSTRUCTION	4 6 10	117,465 102,840 220,304	117,465 63,603 181,068	7,194.73 3,895.69 11,090.42
2700 2800 3600 3700 3900 MFG-	PRINTING AND PUBLISHING CHEMICALS AND ALLIED PRODUCTS ELECTRICAL MACHINERY,EQUIPMENT AND SUPPLIES TRANSPORTATION EQUIPMENT MISCELLANEOUS MANUFACTURING TOT. MANUFACTURING				
4200 4810 4900	MOTOR FREIGHT TRANS., WAREHOUSING, TRANS. SERVICES TELEPHONE AND TELEGRAPH COMMUNICATIONS ELECTRIC WATER AND SANITARY SERVICE UTILITIES	13	7,605	6,213	380.55
тси-	TOT. TRANSPORTATION, COMMUNICATIONS AND UTILITIES	16	137,503	116,061	7,108.71
5080 5090 WHSL	MACHINERY, EQUIPMENT AND SUPPLIES MISCELLANEOUS WHOLESALERS TOT. WHOLESALE TRADE	3 7 10	604 6,389 6,993	586 1,673 2,259	35.92 102.44 138.36
5200 525 1	BUILDING MATERIALS HARDWARE STORES	3	55,683	48,411	2,965.17
5300 5400 5510	GENERAL MERCHANDISE, EXCEPT DEPARTMENT STORES RETAIL FOOD STORES MOTOR VEHICLE DEALERS	3 6	9,187 433,960	9,187 373,974	562.73 22,905.91
5540 5599	GASOLINE SERVICE STATIONS MISCELLANEOUS VEHICLE AND AUTO ACCESSORY DEALERS	3	120,463	31,892	1,953.38
5800 5813 5910 5920	EATING AND DRINKING PLACES LIQUOR DISPENSERS - BY THE DRINK DRUG AND PROPRIETARY STORES PACKAGE LIQUOR STORES	10	396,774	393, 193	24,083.08
5990 RETL	MISCELLANEOUS RETAILERS TOT. RETAIL TRADE	23 57	84,463 1,436,193	74,541 1,195,254	4,557.56 73,201.23
6000 6100 6300	BANKS CREDIT AGENCIES, EXCEPT BANKS AND S-AND-L ASSOC. INSURANCE AGENTS, CARRIERS, BROKERS AND SERVICES				
6510 6700	REAL EST. OPER-LESR-AGT., ETC., AND TITLE ABSTRACT HOLDING AND OTHER INVESTMENT COMPANIES	3	17,670	13,660	836.67
FIRE	TOT. FINANCE, INSURANCE AND REAL ESTATE	7	53,603	49,593	3,037.54
7000	HOTELS, MOTELS, TRAILER PARKS AND OTHER LODGING	8	184,954	167,884	10,282.91

PAGE 178 RUN DATE: 05/12/97 RUN NUMBER: 910.00

* MONTHLY * * EDITED *

LOCATION	23-110	LORDSBURG
LUCATION	23-110	LUKDSDUKG

SIC CODE		NO. TAX RETURNS	TOTAL REPORTED GROSS RECEIPTS	TAXABLE GROSS RECEIPTS	REPORTED TAX DUE
7200 7300 7500 8010 8060 8900 SERV	PERSONAL SERVICES MISCELLANEOUS BUSINESS SERVICES AUTOMOBILE RENTAL, REPAIR AND OTHER SERVICES PHYSICIANS, DENTISTS AND OTHERS HOSPITALS AND OTHER HEALTH SERVICES MISCELLANEOUS SERVICES TOT. SERVICES	10 4 16 45	24,992 61,318 156,789 24,566 457,533	24,992 30,848 156,663 24,565 409,864	1,530.76 1,889.42 9,595.58 1,504.63 25,104.20
9393 GOVT	LOCAL GOVERNMENT - MUNICIPALITIES TOT. GOVERNMENT				
тот-	TOTAL FOR ALL INDUSTRIES IN THIS LOCATION	153	2,427,720	2,042,730	125,109.13
TEL-	INTERSTATE TELECOMMUNICATIONS	9	7,296	6,656	282.85

REPORT NO. 080		STATE	TAXATION AND REVENUE DEPARTMENT STATE OF NEW MEXICO COMBINED REVENUE SYSTEM				
* MONTHLY * ANALYSIS OF GROSS RECEIPTS TAX BY STANDARD INDUSTRIAL CLASSIFICATION * EDITED *		CATION	RUN NUMBER: 910.00				
		BUSINESS ACTIVITY R	EPORTED IN	APRIL, 1997			
LOCATI	ION : 23-209 VIRDEN						
SIC CODE			NO. TAX RETURNS	TOTAL REPORTED GROSS RECEIPTS	TAXABLE GROSS RECEIPTS	REPORTED TAX DUE	
1500 CONS	GENERAL BUILDING CONTRACTOR TOT. CONTRACT CONSTRUCTION	25					
4810 4900 TCU-	TELEPHONE AND TELEGRAPH CON ELECTRIC WATER AND SANITAR TOT. TRANSPORTATION, COMMUN	SERVICE UTILITIES	5	6,308	6,308	346.91	
5080 Whsl	MACHINERY, EQUIPMENT AND SU TOT. WHOLESALE TRADE	JPPLIES					
5200 5300 5310 5990 RETL	BUILDING MATERIALS GENERAL MERCHANDISE, EXCEPT DEPARTMENT STORES MISCELLANEOUS RETAILERS TOT. RETAIL TRADE	DEPARTMENT STORES	4 7	4,334 84,052	4,334 84,052	238.39 4,622.88	

TOT-	TOTAL FOR ALL INDUSTRIES IN THIS LOCATION	15	92,568	92,568	5,091.26
------	---	----	--------	--------	----------

TAXATION AND REVENUE DEPARTMENT STATE OF NEW MEXICO COMBINED REVENUE SYSTEM ANALYSIS OF GROSS RECEIPTS TAX BY STANDARD INDUSTRIAL CLASSIFICATION

* MONTHLY * * EDITED *

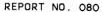
BUSINESS ACTIVITY REPORTED IN APRIL, 1997

LOCATION : 23-023 RMDR HIDALGO CNTY

SIC CODE		NO. TAX RETURNS	TOTAL REPORTED GROSS RECEIPTS	TAXABLE GROSS RECEIPTS	REPORTED TAX DUE
0700 AGRI	AGRICULTURAL SERVICES TOT. AGRICULTURE				
1094 1381 MINE	URANIUM OIL AND GAS WELL DRILLING TOT. MINING	3	800,543	34,834	1,828.79
1500 1610 1700 CONS	GENERAL BUILDING CONTRACTORS HIGHWAY CONTRACTORS SPECIAL TRADE CONTRACTORS TOT. CONTRACT CONSTRUCTION	5 10	351,276 696,968	351,276 443,060	18,441.98 23,260.65
2800 3600 MFG-	CHEMICALS AND ALLIED PRODUCTS ELECTRICAL MACHINERY,EQUIPMENT AND SUPPLIES TOT. MANUFACTURING		,		20,200.03
4100 4810 4900 4920 TCU-	LOCAL AND HIGHWAY PASSENGER TRANSPORTATION TELEPHONE AND TELEGRAPH COMMUNICATIONS ELECTRIC WATER AND SANITARY SERVICE UTILITIES GAS UTILITIES	8 4	40,458 1,219,385	40,040 1,207,963	2,102.10 63,418.03
5040 5070 5080	TOT. TRANSPORTATION, COMMUNICATIONS AND UTILITIES GROCERIES AND RELATED PRODUCTS HARDWARE, PLUMBING AND HEATING EQUIP. AND SUPPLIES MACHINERY, EQUIPMENT AND SUPPLIES	16	1,300,314	1,286,742	67,553.95
5090 WHSL	MISCELLANEOUS WHOLESALERS TOT. WHOLESALE TRADE	8 12	1,316,453 1,381,652	12,966 77,066	680.71 4,045.96
5200 5252 5300 5310	BUILDING MATERIALS FARM EQUIPMENT DEALERS GENERAL MERCHANDISE, EXCEPT DEPARTMENT STORES DEPARTMENT STORES	4	188,902	157,606	8,274.30
5400 5800 5813 5920	RETAIL FOOD STORES EATING AND DRINKING PLACES LIQUOR DISPENSERS - BY THE DRINK PACKAGE LIQUOR STORES	10	45,776	45,776	2,403.26
5990 RETL	MISCELLANEOUS RETAILERS TOT. RETAIL TRADE	17 39	154,642 469,655	36,725 286,292	1,928.09 15,030.36
6200 6300 FIRE	SECUTY. AND COMDTY. BROKERS, DELRS., EXCGS., SERV. INSURANCE AGENTS, CARRIERS, BROKERS AND SERVICES TOT. FINANCE, INSURANCE AND REAL ESTATE				
7200	PERSONAL SERVICES	3	1,849	1,849	97.09







PAGE 181 RUN DATE: 05/12/97 RUN NUMBER: 910.00

* EDITED *

R HIDALGO CNTY				
	NO. TAX RETURNS	TOTAL REPORTED GROSS RECEIPTS	TAXABLE GROSS RECEIPTS	REPORTED TAX DUE
, REPAIR AND OTHER SERVICES AIR SERVICES STS AND OTHERS	З	32,676	32,676	1,715.50
VICES	8 19	56,948 116,960	56,946 116,129	2,989.68 6,096.79
JSTRIES IN THIS LOCATION	104	4,649,693	2,245,632	117,895.72
MUNICATIONS	8	2,993	2,800	118.99
	R HIDALGO CNTY INESS SERVICES , REPAIR AND OTHER SERVICES AIR SERVICES STS AND OTHERS VICES USTRIES IN THIS LOCATION	NO. TAX RETURNS INESS SERVICES , REPAIR AND OTHER SERVICES AIR SERVICES STS AND OTHERS VICES 8 USTRIES IN THIS LOCATION 104	NO. TAX TOTAL REPORTED RETURNS GROSS RECEIPTS INESS SERVICES AIR SERVICES AIR SERVICES STS AND OTHERS VICES B USTRIES IN THIS LOCATION AUXINICATIONS	ND. TAX RETURNSTOTAL REPORTED GROSS RECEIPTSTAXABLE GROSS RECEIPTSINESS SERVICES , REPAIR AND OTHER SERVICES AIR SERVICES STS AND OTHERS VICES332,67632,676856,948 1956,948 116,96056,946 116,129USTRIES IN THIS LOCATION1044,649,693 2,245,6322,245,632

TAXATION AND REVENUE DEPARTMENT STATE OF NEW MEXICO COMBINED REVENUE SYSTEM ANALYSIS OF GROSS RECEIPTS TAX BY STANDARD INDUSTRIAL CLASSIFICATION

PAGE 182 RUN DATE: 05/12/97 RUN NUMBER: 910.00

* MONTHLY * * EDITED *

LOCATION : 06-111	HOBBS
-------------------	-------

SIC CODE		NO. TAX RETURNS	TOTAL REPORTED GROSS RECEIPTS	TAXABLE GROSS RECEIPTS	REPORTED TAX DUE
1310	CRUDE PETROL., NATURAL GAS, NATURAL GAS LIQUIDS				
1381 1389 MINE	OIL AND GAS WELL DRILLING OIL AND GAS FIELD SERVICES, EXCEPT DRILLING TOT. MINING	48 51	9,701,043 10,502,798	9,297,303 10,099,058	557,838.18 605,943.49
1500	GENERAL BUILDING CONTRACTORS	14	217,308	198,591	11,915.49
1610 1620	HIGHWAY CONTRACTORS NON-BUILDING HEAVY CONTRACTORS, EXCEPT HIGHWAY				
1700	SPECIAL TRADE CONTRACTORS	48	1,344,214	957,587	57,455.27
		65	1,768,441	1,283,607	77,016.49
CONS	TOT. CONTRACT CONSTRUCTION	00	1,708,441	1,200,007	//,010140
2000	FOOD AND KINDRED PRODUCTS, EXCEPT MEAT PRODUCTS				
2400	LUMBER, WOOD AND PAPER PRODUCTS	-		500 074	05 000 05
2700	PRINTING AND PUBLISHING	6	781,538	586,671	35,200.25
2800	CHEMICALS AND ALLIED PRODUCTS				
2900	PETROLEUM REFINING AND RELATED INDUSTRIES	3	671,260	666,820	40,009.21
3400	PRIMARY METAL INDUST., FABRICATED METAL PRODUCTS				
3500	MACHINERY, EXCEPT ELECTRICAL				
3600	ELECTRICAL MACHINERY, EQUIPMENT AND SUPPLIES				
3670	ELECTRONIC COMPONENTS AND ACCESSORIES				
3700	TRANSPORTATION EQUIPMENT				
		15	330,532	110,446	6,626,74
3900	MISCELLANEOUS MANUFACTURING	34	2,373,222	1,636,695	98,201.71
MFG-	TOT. MANUFACTURING	34	2,373,222	1,030,033	30,201.71
4100	LOCAL AND HIGHWAY PASSENGER TRANSPORTATION				
4200	MOTOR FREIGHT TRANS., WAREHOUSING, TRANS. SERVICES	5	41,121	39,974	2,398.44
4810	TELEPHONE AND TELEGRAPH COMMUNICATIONS	29	345,545	340,037	20,399.81
4830	RADIO AND TELEVISION BROADCASTING				
4900	ELECTRIC WATER AND SANITARY SERVICE UTILITIES				
4920	GAS UTILITIES				
TCU-	TOT. TRANSPORTATION, COMMUNICATIONS AND UTILITIES	40	3,954,394	3,593,568	215,611.68
			100.070	250,008	15,594.48
5020	DRUGS, CHEMICALS AND ALLIED PRODUCTS	6	423,972	259,908	15,594.48
5040	GROCERIES AND RELATED PRODUCTS				
5060	ELECTRICAL GOODS AND HOUSEHOLD APPLIANCES				
5070	HARDWARE, PLUMBING AND HEATING EQUIP. AND SUPPLIES	4	330,962	137,303	8,238.18
5080	MACHINERY, EQUIPMENT AND SUPPLIES	19	1,119,286	806,814	48,408.85
5090	MISCELLANEOUS WHOLESALERS	46	1,331,454	757,414	45,463.66
5092	PETROLEUM AND PETROLEUM PRODUCTS	7	1,347,464	1,030,891	61,853.46
WHSL	TOT. WHOLESALE TRADE	88	5,508,475	2,960,451	177,645.89
WISL	TOT. HIDLEGALL TRADE	00	2,000,000	_,,	
E200	BUILDING MATERIALS	6	940,058	704,594	42,275.62
5200		0	040,000	,	,
5251	HARDWARE STORES				

TAXATION AND REVENUE DEPARTMENT STATE OF NEW MEXICO COMBINED REVENUE SYSTEM

PAGE 183 RUN DATE: 05/12/97 RUN NUMBER: 910.00

* MONTHLY *

ANALYSIS OF GROSS RECEIPTS TAX BY STANDARD INDUSTRIAL CLASSIFICATION

* EDITED *

BUSINESS ACTIVITY REPORTED IN APRIL, 1997

LOCATION : 06-111 HOBBS

SIC CODE		NO. TAX RETURNS	TOTAL REPORTED GROSS RECEIPTS	TAXABLE GROSS RECEIPTS	REPORTED TAX DUE
5300	GENERAL MERCHANDISE, EXCEPT DEPARTMENT STORES	5	67,072	67,072	4,024.29
5310	DEPARTMENT STORES	6	1,817,694	1,785,030	107, 101.81
5400	RETAIL FOOD STORES	14	2,319,233	2,005,084	120,305.01
5510	MOTOR VEHICLE DEALERS	5	539,839	464,085	27,845.07
5540	GASOLINE SERVICE STATIONS	6	104,055	96,401	5,784.05
5599	MISCELLANEOUS VEHICLE AND AUTO ACCESSORY DEALERS	7	1,237,259	972,658	58,359.50
5600	APPAREL AND ACCESSORY STORES	22	352,398	333,489	20,009.35
5700	FURNITURE, HOME FURNISHINGS AND APPLIANCE STORES	11	262,292	229,536	13,772.17
5800	EATING AND DRINKING PLACES	45	1,431,013	1,423,241	85,394.48
5813	LIQUOR DISPENSERS - BY THE DRINK	13	177,297	165,559	9,933.56
5910	DRUG AND PROPRIETARY STORES		· · · · · · · · · · · · · · · · · · ·		-,
5920	PACKAGE LIQUOR STORES				
5990	MISCELLANEOUS RETAILERS	192	6,626,529	5.628.798	337,727.95
RETL	TOT. RETAIL TRADE	338	17,372,694	15, 146, 243	908,774.67
6000	BANKS	4	228,271	179,376	10,762.57
6100	CREDIT AGENCIES, EXCEPT BANKS AND S-AND-L ASSOC.	3	40,877	35,658	2,139.50
6120	SAVINGS AND LOAN ASSOCIATIONS				
6200	SECUTY. AND COMDTY. BROKERS, DELRS., EXCGS., SERV.	_			
6300	INSURANCE AGENTS, CARRIERS, BROKERS AND SERVICES	3	19,472	16,908	1,014.49
6510	REAL EST. OPER-LESR-AGT., ETC., AND TITLE ABSTRACT	11	117,907	55,094	3,305.64
6700	HOLDING AND OTHER INVESTMENT COMPANIES				
FIRE	TOT. FINANCE, INSURANCE AND REAL ESTATE	26	439,490	303,125	18,187.52
7000	HOTELS, MOTELS, TRAILER PARKS AND OTHER LODGING	9	192,291	191,063	11,463,76
7200	PERSONAL SERVICES	42	209,636	206,829	12,409.77
7300	MISCELLANEOUS BUSINESS SERVICES	35	2,632,669	2,389,475	143,368,51
7391	COMMERCIAL RESEARCH AND DEVELOPMENT LABORATORIES		2,002,000	2,000,470	140,000.01
7500	AUTOMOBILE RENTAL, REPAIR AND OTHER SERVICES	30	813,466	742,014	44,520.84
7600	MISCELLANEOUS REPAIR SERVICES	19	821,800	670,456	40,227.33
7800	MOTION PICTURE THEATERS AND PRODUCTION			0101100	40,227.00
7900	AMUSEMENT AND RECREATION SERVICES	6	51,120	49,813	2,988.79
8010	PHYSICIANS, DENTISTS AND OTHERS	25	853,272	828,547	49,712.84
8060	HOSPITALS AND OTHER HEALTH SERVICES	8	5,894,411	1,527,093	91,625,60
8100	LEGAL SERVICES	10	192, 120	191,695	11,501,68
8200	EDUCATIONAL SERVICES	6	12,791	11,291	677.45
8600	NONPROFIT MEMBERSHIP ORGANIZATIONS			, == .	
8900	MISCELLANEOUS SERVICES	165	3,891,760	3,224,249	193,454.96
8910	ENGINEERING AND ARCHITECTURAL SERVICES		, _ ,		
SERV	TOT. SERVICES	362	15,949,511	10,267,017	616,021.08
0000	STATE COVERNMENT - EDUCATIONAL INSTITUTIONS				

9282 STATE GOVERNMENT - EDUCATIONAL INSTITUTIONS

GOVT TOT. GOVERNMENT

REPORT NO. 080 * Monthly * * Edited *	S	N AND REVENUE DEPA TATE OF NEW MEXICO BINED REVENUE SYST TAX BY STANDARD 1	D TEM	CATION	PAGE 184 RUN DATE: 05/12/97 RUN NUMBER: 910.00
	BUSINESS ACTIV	ITY REPORTED IN	APRIL, 1997		
LOCATION : 06-111	HOBBS				
SIC CODE		ND. TAX RETURNS	TOTAL REPORTED GROSS RECEIPTS	TAXABLE GROSS RECEIPTS	REPORTED TAX DUE
9999 NONCLASSIFIABLE	ESTABLISHMENTS - (SERVICES)				
TOT- TOTAL FOR ALL I	NDUSTRIES IN THIS LOCATION	1,007	57,889,025	45,309,766	2,718,602.62
TEL- INTERSTATE TELE	COMMUNICATIONS	19	152,323	150,146	6,381.20



TAXATION AND REVENUE DEPARTMENT STATE OF NEW MEXICO COMBINED REVENUE SYSTEM ANALYSIS OF GROSS RECEIPTS TAX BY STANDARD INDUSTRIAL CLASSIFICATION

PAGE 185 RUN DATE: 05/12/97 RUN NUMBER: 910.00

* EDITED *

* MONTHLY *

BUSINESS ACTIVITY REPORTED IN APRIL, 1997

LOCATION : 06-157 HOBBS INDUSTRIAL PK

SIC	NO. TAX	TOTAL REPORTED	TAXABLE	REPORTED
CDDE	RETURNS	GROSS RECEIPTS	GROSS RECEIPTS	TAX DUE

	STAT	ND REVENUE DEP E OF NEW MEXIC JED REVENUE SYS XX BY STANDARD	O TEM	ICATION	PAGE 186 RUN DATE: 05/12/97 RUN NUMBER: 910.00
	BUSINESS ACTIVITY	REPORTED IN	APRIL, 1997		
LOCATIO	N : O6-158 LOVINGTON INDUSTR PK				
SIC CODE		NO. TAX RETURNS	TOTAL REPORTED GROSS RECEIPTS	TAXABLE GROSS RECEIPTS	REPORTED TAX DUE
3400 MFG- 4900	PETROLEUM REFINING AND RELATED INDUSTRIES PRIMARY METAL INDUST., FABRICATED METAL PRODUCTS TOT. MANUFACTURING ELECTRIC WATER AND SANITARY SERVICE UTILITIES TOT. TRANSPORTATION, COMMUNICATIONS AND UTILITIES	3	87,093	11,538	605.75
5990	LIQUOR DISPENSERS - BY THE DRINK MISCELLANEOUS RETAILERS TOT. RETAIL TRADE	3	12,116	12,116	636.08
	MISCELLANEOUS SERVICES TOT. SERVICES				
тот-	TOTAL FOR ALL INDUSTRIES IN THIS LOCATION	9	306,182	226,427	11,887.45



TAXATION AND REVENUE DEPARTMENT STATE OF NEW MEXICO COMBINED REVENUE SYSTEM ANALYSIS OF GROSS RECEIPTS TAX BY STANDARD INDUSTRIAL CLASSIFICATION

PAGE 187 RUN DATE: 05/12/97 RUN NUMBER: 910.00

* MONTHLY * * EDITED *

LOCATION	:	06-210	EUNICE

SIC CODE		ND. TAX RETURNS	TOTAL REPORTED GROSS RECEIPTS	TAXABLE GROSS RECEIPTS	REPORTED TAX DUE
1381 1389 MINE	OIL AND GAS WELL DRILLING OIL AND GAS FIELD SERVICES, EXCEPT DRILLING TOT. MINING	15	1,240,242	1,188,707	73,551.23
1500 1610 1700	GENERAL BUILDING CONTRACTORS HIGHWAY CONTRACTORS SPECIAL TRADE CONTRACTORS	8	56,375	22, 197	1,373.44
CONS	TOT. CONTRACT CONSTRUCTION	11	124,955	90,777	5,616.86
2010 MFG-	MEAT PACKING AND OTHER MEAT PRODUCTS TOT. MANUFACTURING				
48 10 4900 4920	TELEPHONE AND TELEGRAPH COMMUNICATIONS ELECTRIC WATER AND SANITARY SERVICE UTILITIES GAS UTILITIES	16	33,265	32,684	2,022.34
TCU-	TOT. TRANSPORTATION, COMMUNICATIONS AND UTILITIES	19	206,220	179,680	11,117.69
5040 5070 5080	GROCERIES AND RELATED PRODUCTS HARDWARE, PLUMBING AND HEATING EQUIP. AND SUPPLIES MACHINERY, EQUIPMENT AND SUPPLIES				
5090 WHSL	MISCELLANEOUS WHOLESALERS TOT. WHOLESALE TRADE	4 9	3,808 28,624	2,503 26,070	154.87 1,613.07
5200 5300 5310 5400 5540	BUILDING MATERIALS GENERAL MERCHANDISE, EXCEPT DEPARTMENT STORES DEPARTMENT STORES RETAIL FOOD STORES GASOLINE SERVICE STATIONS	4	74,510	46,336	2,867.06
5599 5600	MISCELLANEOUS VEHICLE AND AUTO ACCESSORY DEALERS APPAREL AND ACCESSORY STORES				
5800 5813	EATING AND DRINKING PLACES LIQUOR DISPENSERS - BY THE DRINK	3	8,190	5,560	344.04
5990 RETL	MISCELLANEOUS RETAILERS TOT. RETAIL TRADE	15 31	183,911 599,580	173,204 540,900	10,717.02 33,468.21
6000 6300 FIRE	BANKS INSURANCE AGENTS, CARRIERS, BROKERS AND SERVICES TOT. FINANCE, INSURANCE AND REAL ESTATE				
7200 7300	PERSONAL SERVICES MISCELLANEOUS BUSINESS SERVICES	4	1,449	1,449	89.65
7500 7600	AUTOMOBILE RENTAL, REPAIR AND OTHER SERVICES MISCELLANEOUS REPAIR SERVICES	3 4	17,829 90,324	17,829 74,450	1,103.17 4,606.62

REPORT NO). 080	,
-----------	--------	---

PAGE 188 RUN DATE: 05/12/97 RUN NUMBER: 910.00

* MONTHLY * * EDITED *

LOCAT	ION : 06-210 EUNICE				
SIC CODE		ND. TAX Returns	TOTAL REPORTED GROSS RECEIPTS	TAXABLE GROSS RECEIPTS	REPORTED TAX DUE
8060 8900 SERV	HOSPITALS AND OTHER HEALTH SERVICES MISCELLANEOUS SERVICES TOT. SERVICES	14 29	37,187 433,465	37,185 408,957	2,300.79 25,304.22
TOT-	TOTAL FOR ALL INDUSTRIES IN THIS LOCATION	117	2,677,741	2,477,879	153,318.73
TEL-	INTERSTATE TELECOMMUNICATIONS	13	11,460	11,248	478.03

TAXATION AND REVENUE DEPARTMENT STATE OF NEW MEXICO COMBINED REVENUE SYSTEM ANALYSIS OF GROSS RECEIPTS TAX BY STANDARD INDUSTRIAL CLASSIFICATION * MONTHLY *

PAGE 189 RUN DATE: 05/12/97 RUN NUMBER: 910.00

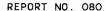
* EDITED *

BUSINESS ACTIVITY REPORTED IN APRIL, 1997

LOCATION : 06-30	D6 JAL				
SIC CODE		NO. TAX RETURNS	TOTAL REPORTED GROSS RECEIPTS	TAXABLE GROSS RECEIPTS	REPORTED TAX DUE
1381 OIL AND (1389 OIL AND (MINE TOT. MIN	GAS WELL DRILLING GAS FIELD SERVICES, EXCEPT DRILLING ING	5	13,667	13,667	845.65
1700 SPECIAL 1	BUILDING CONTRACTORS TRADE CONTRACTORS TRACT CONSTRUCTION	6	20,075	20,075	1,241.59
3600 ELECTRICA	AND PUBLISHING AL MACHINERY,EQUIPMENT AND SUPPLIES JFACTURING				
4900 ELECTRIC 4920 GAS UTILI	AND TELEGRAPH COMMUNICATIONS WATER AND SANITARY SERVICE UTILITIES TIES_	17	9,329	8,923	552.12
5020 DRUGS, CH	ISPORTATION, COMMUNICATIONS AND UTILITIES HEMICALS AND ALLIED PRODUCTS S AND RELATED PRODUCTS	21	220,808	205,936	12,742.30
5080 MACHINERY 5090 MISCELLAN	FAND RELATED PRODUCTS F. EQUIPMENT AND SUPPLIES IEOUS WHOLESALERS ESALE TRADE	4 9	45,930 178,403	45,177 177,113	2,795.51 10,959.06
5310 DEPARTMEN	IERCHANDISE, EXCEPT DEPARTMENT STORES IT STORES IDD STORES	З	4,380	4,380	270.99
5540 GASOLINE 5599 MISCELLAN	STORES SERVICE STATIONS IEOUS VEHICLE AND AUTO ACCESSORY DEALERS IEOUS RETAILERS	3	261,641	248,140	15,353.67
RETL TOT. RETA	IL TRADE	12 21	40,309 398,600	19,555 354,218	1,209.95 21,917.22
	NCE, INSURANCE AND REAL ESTATE				
7500 AUTOMOBIL	EOUS BUSINESS SERVICES E RENTAL, REPAIR AND OTHER SERVICES	15	20,202	20,202	1,211.58
7600 MISCELLAN 8010 PHYSICIAN	EOUS REPAIR SERVICES S, DENTISTS AND OTHERS	74	276,631	3,650	225.83
8900 MISCELLAN SERV TOT. SERV	EOUS SERVICES ICES	15 108	269,143 665,900	264,735 339,555	16,380.49 20,971.54

9395 LOCAL GOVERNMENT - SCHOOL DISTRICTS

REPORT NO. 080 * MONTHLY * * EDITED *	S	DN AND REVENUE DEP STATE OF NEW MEXIC MBINED REVENUE SYS S TAX BY STANDARD	O TEM	ICATION	PAGE 190 RUN DATE: 05/12/97 RUN NUMBER: 910.00
	BUSINESS ACTIV	ITY REPORTED IN	APRIL, 1997		
LOCATION : 06-306	JAL				
SIC CODE		NO. TAX RETURNS	TOTAL REPORTED GROSS RECEIPTS	TAXABLE GROSS RECEIPTS	REPORTED TAX DUE
GOVT TOT. GOVERNMENT					
TOT- TOTAL FOR ALL INDUS	TRIES IN THIS LOCATION	174	1,504,719	1,117,117	69,082.86
TEL- INTERSTATE TELECOMM	UNICATIONS	12	9,221	9,030	383.77



PAGE 191 RUN DATE: 05/12/97 RUN NUMBER: 910.00

* MONTHLY * * EDITED *

BUSINESS ACTIVITY REPORTED IN APRIL, 1997

LOCATION : 06-405 LOVINGTON

SIC CODE		NO. TAX RETURNS	TOTAL REPORTED GROSS RECEIPTS	TAXABLE GROSS RECEIPTS	REPORTED TAX DUE
0700 AGRI	AGRICULTURAL SERVICES TOT. AGRICULTURE	3 3	41,222 41,222	41,222 41,222	2,524.82 2,524.82
1389 MINE	OIL AND GAS FIELD SERVICES, EXCEPT DRILLING TOT. MINING	7 7	148,478 148,478	142,802 142,802	8,746.63 8,746.63
1500 1610	GENERAL BUILDING CONTRACTORS HIGHWAY CONTRACTORS				
1700 CONS	SPECIAL TRADE CONTRACTORS Tot. Contract construction	27 31	404,946 434,032	279,430 284,753	17,115.08 17,441.12
2000 2700 2800 3600	FOOD AND KINDRED PRODUCTS, EXCEPT MEAT PRODUCTS PRINTING AND PUBLISHING CHEMICALS AND ALLIED PRODUCTS ELECTRICAL MACHINERY,EQUIPMENT AND SUPPLIES	8	498,011	2,662	163.04
3700 3900	TRANSPORTATION EQUIPMENT MISCELLANEOUS MANUFACTURING				
MFG-	TOT. MANUFACTURING	15	728,878	10,386	636.16
4100 4810	LOCAL AND HIGHWAY PASSENGER TRANSPORTATION TELEPHONE AND TELEGRAPH COMMUNICATIONS	21	146,832	142,829	8,748.28
4830 4900 4920	RADIO AND TELEVISION BROADCASTING ELECTRIC WATER AND SANITARY SERVICE UTILITIES GAS UTILITIES	4	87,326	87,326	5,348.70
TCU-	TOT. TRANSPORTATION, COMMUNICATIONS AND UTILITIES	28	867,770	805,568	49,341.07
5020 5040	DRUGS, CHEMICALS AND ALLIED PRODUCTS GROCERIES AND RELATED PRODUCTS				
5080	MACHINERY, EQUIPMENT AND SUPPLIES	3	367,211	277,440	16,993.22
5090 5092	MISCELLANEOUS WHOLESALERS PETROLEUM AND PETROLEUM PRODUCTS	19	76,327	40,908	2,529.05
WHSL	TOT. WHOLESALE TRADE	27	741,301	554,467	33,984.53
5200	BUILDING MATERIALS				
5300 5310	GENERAL MERCHANDISE, EXCEPT DEPARTMENT STORES DEPARTMENT STORES	4	284,368	281,663	17,251.87
5400 5540	RETAIL FOOD STORES GASOLINE SERVICE STATIONS	8	1,436,893	1,299,640	79,602.93
5599	MISCELLANEOUS VEHICLE AND AUTO ACCESSORY DEALERS	з	151,184	118,869	7,280.76
5600	APPAREL AND ACCESSORY STORES	4	15,531	15,531	951.28
5800 5910 5920	EATING AND DRINKING PLACES DRUG AND PROPRIETARY STORES PACKAGE LIQUOR STORES	10	311,696	258,402	15,827.16
5990	MISCELLANEOUS RETAILERS	45	364,803	325,284	19,923.66

PAGE 192 RUN DATE: 05/12/97 RUN NUMBER: 910.00

* MONTHLY * * EDITED *

SIC CODE		NO. TAX RETURNS	TOTAL REPORTED GROSS RECEIPTS	TAXABLE GROSS RECEIPTS	REPORTED TAX DUE
RETL	TOT. RETAIL TRADE	82	2,955,569	2,631,645	161,188.32
6000 6200 6510 FIRE	BANKS SECUTY. AND COMDTY. BROKERS, DELRS., EXCGS., SERV. REAL EST. OPER-LESR-AGT., ETC., AND TITLE ABSTRACT TOT. FINANCE, INSURANCE AND REAL ESTATE	4 7	31,572 63,414	31,572 59,744	1,933.81 3,659.31
7000 7200 7500 7500 8010 8010 8100 8100 8100 8200 8900 SERV	HOTELS, MOTELS, TRAILER PARKS AND OTHER LODGING PERSONAL SERVICES MISCELLANEOUS BUSINESS SERVICES AUTOMOBILE RENTAL, REPAIR AND OTHER SERVICES MISCELLANEOUS REPAIR SERVICES PHYSICIANS, DENTISTS AND OTHERS HOSPITALS AND OTHER HEALTH SERVICES LEGAL SERVICES EDUCATIONAL SERVICES MISCELLANEOUS SERVICES TOT. SERVICES	19 29 10 10 5 7 4 57 144	178,644 26,483 61,174 572,322 55,157 128,888 127,098 606,497 1,764,678	178,644 26,483 61,174 553,175 41,008 128,888 126,008 537,074 1,660,870	10,941.97 1,622.09 3,746.88 33,881.98 2,511.77 7,894.37 7,718.02 32,895.75 101,728.30
тот-	TOTAL FOR ALL INDUSTRIES IN THIS LOCATION	344	7,745,340	6,191,457	379,250.26
TEL-	INTERSTATE TELECOMMUNICATIONS	17	40,496	40,002	1,700.09



TAXATION AND REVENUE DEPARTMENT STATE OF NEW MEXICO COMBINED REVENUE SYSTEM * MONTHLY * ANALYSIS OF GROSS RECEIPTS TAX BY STANDARD INDUSTRIAL CLASSIFICATION

* EDITED *

BUSINESS ACTIVITY REPORTED IN APRIL, 1997 PAGE 193

RUN DATE: 05/12/97

RUN NUMBER: 910.00

LOCATION : 06-500 TATUM

SIC CODE		NO. TAX RETURNS	TOTAL REPORTED GROSS RECEIPTS	TAXABLE GROSS RECEIPTS	REPORTED TAX DUE
1389 MINE	OIL AND GAS FIELD SERVICES, EXCEPT DRILLING TOT. MINING	5 5	314,520 314,520	314,520 314,520	18,674.65 18,674.65
4810 4830 4900	TELEPHONE AND TELEGRAPH COMMUNICATIONS RADIO AND TELEVISION BROADCASTING ELECTRIC WATER AND SANITARY SERVICE UTILITIES	13	54,269	54,001	3,206.33
4920 TCU-	GAS UTILITIES TOT. TRANSPORTATION, COMMUNICATIONS AND UTILITIES	17	109,969	99,252	5,893.10
5040 5080 5090 WHSL	GROCERIES AND RELATED PRODUCTS MACHINERY, EQUIPMENT AND SUPPLIES MISCELLANEOUS WHOLESALERS TOT. WHOLESALE TRADE	4	1.832	1,037	61.55
5300 5310 5400	GENERAL MERCHANDISE, EXCEPT DEPARTMENT STORES DEPARTMENT STORES RETAIL FOOD STORES		.,	.,	01.55
5800 5990	EATING AND DRINKING PLACES MISCELLANEOUS RETAILERS	6	692	600	
RETL	TOT. RETAIL TRADE	13	154,905	692 152,865	41.12 9,076.39
7000 7200 8900	HOTELS, MOTELS, TRAILER PARKS AND OTHER LODGING Personal services Miscellaneous services				
SERV	TOT. SERVICES	6	51,564	51,564	3,061.62
TOT-	TOTAL FOR ALL INDUSTRIES IN THIS LOCATION	45	632,791	619,238	36,767.31
TEL-	INTERSTATE TELECOMMUNICATIONS	8	3,113	2,990	127.07

RUN NUMBER: 910.00

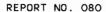
* MONTHLY * * EDITED *

> BUSINESS ACTIVITY REPORTED IN APRIL, 1997

LOCATION : 06-006 RMDR LEA CNTY

SIC CODE		NO. TAX RETURNS	TOTAL REPORTED GROSS RECEIPTS	TAXABLE GROSS RECEIPTS	REPORTED TAX DUE
0100 0700 AGRI	AGRICULTURAL PRODUCTION AGRICULTURAL SERVICES TOT. AGRICULTURE	4	114,765	16,129	846.76
1310 1381 1389 MINE	CRUDE PETROL., NATURAL GAS, NATURAL GAS LIQUIDS OIL AND GAS WELL DRILLING OIL AND GAS FIELD SERVICES, EXCEPT DRILLING TOT. MINING	4 15 55 74	44,312 4,728,042 6,501,710 11,274,064	25,736 4,728,042 6,173,257 10,927,034	1,351.14 248,222.19 324,096.02 573,669.35
1500 1610 1620	GENERAL BUILDING CONTRACTORS HIGHWAY CONTRACTORS NON-BUILDING HEAVY CONTRACTORS, EXCEPT HIGHWAY	9	1,014,137	1,005,712	52,799.91
1700 CONS	SPECIAL TRADE CONTRACTORS TOT. CONTRACT CONSTRUCTION	30 45	3,583,125 5,447,515	3,552,596 5,225,053	186,511.30 274,315.30
2700 2800 3200 3600 3900	PRINTING AND PUBLISHING CHEMICALS AND ALLIED PRODUCTS STONE, CLAY, GLASS, AND CONCRETE PRODUCTS ELECTRICAL MACHINERY,EQUIPMENT AND SUPPLIES MISCELLANEOUS MANUFACTURING	4	268,965	011 875	
MFG-	TOT. MANUFACTURING	8	372,356	211,875 315,266	11,123.42 16,551.45
4200 4500 4600	MOTOR FREIGHT TRANS., WAREHOUSING, TRANS. SERVICES AIR TRANSPORTATION PIPELINE TRANSPORTATION	7	2,075,180	1,895,142	99,494.99
4810 4830	TELEPHONE AND TELEGRAPH COMMUNICATIONS RADIO AND TELEVISION BROADCASTING	18	52,446	51,835	2,721.37
4900 4920 TCU-	ELECTRIC WATER AND SANITARY SERVICE UTILITIES GAS UTILITIES TOT. TRANSPORTATION, COMMUNICATIONS AND UTILITIES	5 4 38	6,314,108 828,840 9,432,388	4,721,593 310,104 7,102,652	247,883.61 16,280.47 372,889.26
5020 5080	DRUGS, CHEMICALS AND ALLIED PRODUCTS MACHINERY, EQUIPMENT AND SUPPLIES				
5090 5092 WHSL	MISCELLANEOUS WHOLESALERS PETROLEUM AND PETROLEUM PRODUCTS TOT. WHOLESALE TRADE	8 3 15	289,558 394,685 1,295,590	281,507 384,572 1,192,425	14,779.14 20,190.03 62,602.29
5251 5300 5310	HARDWARE STORES GENERAL MERCHANDISE, EXCEPT DEPARTMENT STORES DEPARTMENT STORES	6	14,779	13,683	718.34
5400 5540 5592	RETAIL FOOD STORES GASOLINE SERVICE STATIONS MOBILE HOME DEALERS	З	236,894	234,330	12,302.33

5599 MISCELLANEOUS VEHICLE AND AUTO ACCESSORY DEALERS



* MONTHLY * * EDITED *

APRIL, 1997 BUSINESS ACTIVITY REPORTED IN

PAGE 195

RUN DATE: 05/12/97

RUN NUMBER: 910.00

LOCATION	:	06-006	RMDR	LEA	CNTY

SIC CODE		NO. TAX RETURNS	TOTAL REPORTED GROSS RECEIPTS	TAXABLE GROSS RECEIPTS	REPORTED TAX DUE
5600 5800 5813 5920 5990	APPAREL AND ACCESSORY STORES EATING AND DRINKING PLACES LIQUOR DISPENSERS - BY THE DRINK PACKAGE LIQUOR STORES MISCELLANEOUS RETAILERS	5 38	115,523	113,702	5,969.34
RETL	TOT. RETAIL TRADE	60	1,556,655 2,289,959	579,642 1,307,110	30,431.19 68,623.28
6510 6700 FIRE	REAL EST. OPER-LESR-AGT., ETC., AND TITLE ABSTRACT HOLDING AND OTHER INVESTMENT COMPANIES TOT. FINANCE, INSURANCE AND REAL ESTATE	5	12,783	11,733	615.99
7200 7300 7500 7600 8010	PERSONAL SERVICES MISCELLANEOUS BUSINESS SERVICES AUTOMOBILE RENTAL, REPAIR AND OTHER SERVICES MISCELLANEOUS REPAIR SERVICES PHYSICIANS, DENTISTS AND OTHERS	4 8 4 17	6,181 882,814 10,437 206,012	6,154 546,517 10,437 195,361	323.06 28,692.15 547.92 10,256.49
8200 8900	EDUCATIONAL SERVICES MISCELLANEOUS SERVICES	67	1,010,378	967,093	50,772.44
8910 SERV	ENGINEERING AND ARCHITECTURAL SERVICES TOT. SERVICES	105	2,282,130	1,891,870	99,323.26
тот-	TOTAL FOR ALL INDUSTRIES IN THIS LOCATION	354	32,521,551	27,989,272	1,469,436.94
TEL-	INTERSTATE TELECOMMUNICATIONS	16	42,766	42,764	1,817.48

REPORT I	NO.	080
----------	-----	-----

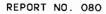
* MONTHLY * * EDITED *

BUSINESS ACTIVITY REPORTED IN APRIL, 1997

LOCATION : 26-112 RUIDOSO

SIC CODE		NO. TAX RETURNS	TOTAL REPORTED GROSS RECEIPTS	TAXABLE GROSS RECEIPTS	REPORTED TAX DUE
0700 AGRI	AGRICULTURAL SERVICES Tot. Agriculture				
1500 1700 CONS	GENERAL BUILDING CONTRACTORS SPECIAL TRADE CONTRACTORS TOT. CONTRACT CONSTRUCTION	69 37 106	857,220 308,404 1,165,624	722,185 167,449 889,634	49,988.44 11,613.83 61,602.27
2000 2300 2400 2700 3200 3600 3700 3900 MFG-	FOOD AND KINDRED PRODUCTS, EXCEPT MEAT PRODUCTS APPAREL AND TEXTILE MILL PRODUCTS LUMBER, WOOD AND PAPER PRODUCTS PRINTING AND PUBLISHING STONE, CLAY, GLASS, AND CONCRETE PRODUCTS ELECTRICAL MACHINERY, EQUIPMENT AND SUPPLIES TRANSPORTATION EQUIPMENT MISCELLANEOUS MANUFACTURING TOT. MANUFACTURING				
4100 4200 4810 4900 4920 TCU-	LOCAL AND HIGHWAY PASSENGER TRANSPORTATION MOTOR FREIGHT TRANS., WAREHOUSING, TRANS. SERVICES TELEPHONE AND TELEGRAPH COMMUNICATIONS ELECTRIC WATER AND SANITARY SERVICE UTILITIES GAS UTILITIES TOT. TRANSPORTATION, COMMUNICATIONS AND UTILITIES	6 22 33	15,204 37,161 1,422,234	11,865 34,458 1,307,240	819.15 2,387.53 90,677.10
5020 5040	DRUGS, CHEMICALS AND ALLIED PRODUCTS GROCERIES AND RELATED PRODUCTS	5	87,050	17,184	1,192.16
5070 5080 5090 5092 WHSL	HARDWARE, PLUMBING AND HEATING EQUIP. AND SUPPLIES MACHINERY, EQUIPMENT AND SUPPLIES MISCELLANEOUS WHOLESALERS PETROLEUM AND PETROLEUM PRODUCTS TOT. WHOLESALE TRADE	3 17 4 32	1,376 87,133 10,774 292,412	1,376 30,351 9,379 91,874	95.44 2,109.46 650.69 6,377.62
5200 5251 5300 5310 5400 5510 5540	BUILDING MATERIALS HARDWARE STORES GENERAL MERCHANDISE, EXCEPT DEPARTMENT STORES DEPARTMENT STORES RETAIL FOOD STORES MOTOR VEHICLE DEALERS GASOLINE SERVICE STATIONS	3 5 6 3 11	615,817 210,184 95,055 226,043 1,866,178	291,524 159,627 89,929 203,676 1,738,150	20,224.49 11,074.12 6,238.87 14,130.02 120,550.17
5599 5600 5700 5800	MISCELLANEOUS VEHICLE AND AUTO ACCESSORY DEALERS APPAREL AND ACCESSORY STORES FURNITURE, HOME FURNISHINGS AND APPLIANCE STORES EATING AND DRINKING PLACES	30 7 38	396,506 171,592 872,869	393,654 89,623 840,605	27,269.89 6,217.59 58,270.99





....

TAXATION AND REVENUE DEPARTMENT STATE OF NEW MEXICO COMBINED REVENUE SYSTEM ANALYSIS OF GROSS RECEIPTS TAX BY STANDARD INDUSTRIAL CLASSIFICATION

PAGE 197 RUN DATE: 05/12/97 RUN NUMBER: 910.00

* MONTHLY * * EDITED *

SIC CODI	E	ND. TAX RETURNS	TOTAL REPORTED GROSS RECEIPTS	TAXABLE GROSS RECEIPTS	REPORTED TAX DUE
5813 5910 5920	D DRUG AND PROPRIETARY STORES D PACKAGE LIQUOR STORES	3 3 4	27,064 165,314 686,735	27,064 165,314 661,852	1,877.57 11,387.89 45,915.96
5990 RETI		144 261	3,408,406 8,903,347	2,796,261 7,574,508	193,913.82 525,204.16
6000 6120 6200	D SAVINGS AND LOAN ASSOCIATIONS	4	432,192	128,845	8,938.61
6300	INSURANCE AGENTS, CARRIERS, BROKERS AND SERVICES	4	124,445	124,445	8,633.36
6510 6550 6700	D REAL EST. OPER-LESR-AGT., ETC., AND TITLE ABSTRACT D REAL ESTATE SUBDIVIDERS AND DEVELOPERS	18	353,027	298,853	20,732.92
FIR	TOT. FINANCE, INSURANCE AND REAL ESTATE	32	969,528	606,924	42,105.33
7000 7200		37	471,084	458,265	31,768.21
7300		29 33	68,167	51,955	3,581.55
7500		15	270,417 192,809	249,570 151,227	17,313.86
7600		11	70,764	53,486	10,383.65
7900	AMUSEMENT AND RECREATION SERVICES		70,784	55,466	3,705.71
8010		26	369,250	369,250	25,616.67
8060		11	286,951	260,266	18,055.95
8100		11	67,256	67,110	4,655.78
8200		4	6,657	6,657	461.85
8600					
8900 8910		97	476,611	420,409	29,034.60
SER\		4	93,353	38,737	2,687.40
SER	TOT. SERVICES	281	2,417,271	2,170,884	150,314.40
9999	9 NONCLASSIFIABLE ESTABLISHMENTS - (SERVICES)				
TOT-	TOTAL FOR ALL INDUSTRIES IN THIS LOCATION	765	15,950,900	12,771,815	885,351.78
TEL	INTERSTATE TELECOMMUNICATIONS	12	37,041	35,956	1,528.13

PAGE 198 RUN DATE: 05/12/97 RUN NUMBER: 910.00

* MONTHLY * * EDITED *

LOCATI	ON : 26-211 CAPITAN				
SIC CODE		ND. TAX RETURNS	TOTAL REPORTED GROSS RECEIPTS	TAXABLE GROSS RECEIPTS	REPORTED TAX DUE
1500 1700 CONS	GENERAL BUILDING CONTRACTORS SPECIAL TRADE CONTRACTORS TOT. CONTRACT CONSTRUCTION	11	23,038	13,848	822.23
3200 3600 3900 MFG-	STONE, CLAY, GLASS, AND CONCRETE PRODUCTS ELECTRICAL MACHINERY,EQUIPMENT AND SUPPLIES MISCELLANEOUS MANUFACTURING TOT. MANUFACTURING	4	12,298	7,665	455.11
4200 4810 4900 TCU-	MOTOR FREIGHT TRANS., WAREHOUSING, TRANS. SERVICES TELEPHONE AND TELEGRAPH COMMUNICATIONS ELECTRIC WATER AND SANITARY SERVICE UTILITIES TOT. TRANSPORTATION, COMMUNICATIONS AND UTILITIES	12	55,350	46,791	2,778.20
5020 5090 5092 WHSL	DRUGS, CHEMICALS AND ALLIED PRODUCTS MISCELLANEOUS WHOLESALERS PETROLEUM AND PETROLEUM PRODUCTS TOT. WHOLESALE TRADE	з	93,216	63,986	3,799.16
5300 5400	GENERAL MERCHANDISE, EXCEPT DEPARTMENT STORES RETAIL FOOD STORES	4	65,570	56,563	3,358.45
5592 5800 5990 RETL	MOBILE HOME DEALERS EATING AND DRINKING PLACES MISCELLANEOUS RETAILERS TOT. RETAIL TRADE	4 17 29	25,558 224,481 355,613	25,558 181,795 302,973	1,517.49 10,794.09 17,989.01
6300 6510 6550 FIRE	INSURANCE AGENTS, CARRIERS, BROKERS AND SERVICES REAL EST. OPER-LESR-AGT., ETC., AND TITLE ABSTRACT REAL ESTATE SUBDIVIDERS AND DEVELOPERS TOT. FINANCE, INSURANCE AND REAL ESTATE	4	16,065	16,065	953.86
7000 7200 7300 7500 7600	HOTELS, MOTELS, TRAILER PARKS AND OTHER LODGING PERSONAL SERVICES MISCELLANEOUS BUSINESS SERVICES AUTOMOBILE RENTAL, REPAIR AND OTHER SERVICES MISCELLANEOUS REPAIR SERVICES	3	240	239	14.21
7900 8010	AMUSEMENT AND RECREATION SERVICES PHYSICIANS, DENTISTS AND OTHERS	4	22,954	22,954	1,362.92
8200 8900 SERV	EDUCATIONAL SERVICES MISCELLANEOUS SERVICES TOT, SERVICES	10 26	16,520 57,945	16,520 55,178	980.86 3,276.23

REPORT NO. 080	STA	AND REVENUE DEP ATE OF NEW MEXIC	0		PAGE 199 RUN DATE: 05/12/97
COMBINED REVENUE SYSTEM * MONTHLY * ANALYSIS OF GROSS RECEIPTS TAX BY STANDARD INDUSTRIAL CLASSIFICATION * EDITED *					RUN NUMBER: 910.00
	BUSINESS ACTIVIT	TY REPORTED IN	APRIL, 1997		
LOCATION : 26-211	CAPITAN				
SIC CODE		NO. TAX RETURNS	TOTAL REPORTED GROSS RECEIPTS	TAXABLE GROSS RECEIPTS	REPORTED TAX DUE
TOT- TOTAL FOR ALL IN	DUSTRIES IN THIS LOCATION	89	613,524	506,505	30,073.80
TEL- INTERSTATE TELEC	COMMUNICATIONS	7	3,115	2 836	100 51

7

3,115

2,836

120.51

* MONTHLY * * EDITED *

BUSINESS ACTIVITY REPORTED IN APRIL, 1997

LOCATION : 26-307 CARRIZOZO

SIC CODE		ND. TAX RETURNS	TOTAL REPORTED GROSS RECEIPTS	TAXABLE GROSS RECEIPTS	REPORTED TAX DUE
1500 1700 CONS	GENERAL BUILDING CONTRACTORS SPECIAL TRADE CONTRACTORS TOT. CONTRACT CONSTRUCTION	3 4 7	22,585 23,857 46,442	2,455 23,857 26,312	144.21 1,401.60 1,545.81
2700 3200 3600 MFG-	PRINTING AND PUBLISHING STONE, CLAY, GLASS, AND CONCRETE PRODUCTS ELECTRICAL MACHINERY,EQUIPMENT AND SUPPLIES TOT. MANUFACTURING	5	29,100	19,555	1,148.83
4810 4830 4900 TCU-	TELEPHONE AND TELEGRAPH COMMUNICATIONS RADIO AND TELEVISION BROADCASTING ELECTRIC WATER AND SANITARY SERVICE UTILITIES TOT. TRANSPORTATION, COMMUNICATIONS AND UTILITIES	15	59,714	46,109	2,708.90
5010 5040 WHSL	MOTOR VEHICLES AND AUTOMOTIVE EQUIPMENT GROCERIES AND RELATED PRODUCTS TOT. WHOLESALE TRADE				
5300 5400 5540 5700	GENERAL MERCHANDISE, EXCEPT DEPARTMENT STORES RETAIL FOOD STORES GASOLINE SERVICE STATIONS FURNITURE, HOME FURNISHINGS AND APPLIANCE STORES	3 3	1,491 74,954	1,491 73,529	87.61 4,319.86
5800 5813	EATING AND DRINKING PLACES LIQUOR DISPENSERS - BY THE DRINK	3	18,345	18,345	1,077.74
5990 RETL	MISCELLANEOUS RETAILERS TOT. RETAIL TRADE	14 27	103,668 276,988	90,089 199,694	5,292.75 11,732.06
6000 6300 FIRE	BANKS INSURANCE AGENTS, CARRIERS, BROKERS AND SERVICES TOT. FINANCE, INSURANCE AND REAL ESTATE				
7000 7200 7300 7600	HOTELS, MOTELS, TRAILER PARKS AND OTHER LODGING PERSONAL SERVICES MISCELLANEOUS BUSINESS SERVICES MISCELLANEOUS REPAIR SERVICES				
8900 SERV	MISCELLANEOUS SERVICES TOT. SERVICES	5 11	4,826 42,239	879 28,606	51.65 1,680.61
9393 GOVT	LOCAL GOVERNMENT - MUNICIPALITIES TOT. GOVERNMENT	4 4	16,944 16,944	16,944 16,944	995.47 995.47



TAXATION AND REVENUE DEPARTMENT STATE OF NEW MEXICO COMBINED REVENUE SYSTEM ANALYSIS OF GROSS RECEIPTS TAX BY STANDARD INDUSTRIAL CLASSIFICATION

PAGE 201 RUN DATE: 05/12/97 RUN NUMBER: 910.00

* MONTHLY * * EDITED *

LOCAT	ION : 26-307 CARRIZOZO				
SIC CODE		NO. TAX RETURNS	TOTAL REPORTED GROSS RECEIPTS	TAXABLE GROSS RECEIPTS	REPORTED TAX DUE
тот-	TOTAL FOR ALL INDUSTRIES IN THIS LOCATION	73	533,195	387,802	22,783.40
TEL-	INTERSTATE TELECOMMUNICATIONS	8	13,165	11,494	488.48

	ONTHLY * DITED *	ANALYSIS OF GROSS	COMBINED F	F NEW MEXICO REVENUE SYST	1	CATION	PAGE 202 RUN DATE: 05/12/97 RUN NUMBER: 910.00
		BUSIN	ESS ACTIVITY REF	ORTED IN	APRIL, 1997		
LOCATI	ON : 26-406 C	ORONA					
SIC CODE				ND. TAX Returns	TOTAL REPORTED GROSS RECEIPTS	TAXABLE GROSS RECEIPTS	REPORTED TAX DUE
4100	LOCAL AND HIGHWAY PA	SSENGER TRANSPORTAT	ION				
48 10 4900	TELEPHONE AND TELEGR	APH COMMUNICATIONS		9	6,901	6,145	357.19
TCU-	TOT. TRANSPORTATION,	COMMUNICATIONS AND	UTILITIES	12	33,760	23,614	1,372.55
5990	BUILDING MATERIALS GENERAL MERCHANDISE, RETAIL FOOD STORES EATING AND DRINKING I MISCELLANEOUS RETAIL TOT. RETAIL TRADE	PLACES	STORES	5 10	5,432 38,428	4,747 30,495	275.91 1,772.53
7300 7600 8900	PERSONAL SERVICES MISCELLANEOUS BUSINES MISCELLANEOUS REPAIR MISCELLANEOUS SERVICE TOT. SERVICES	SERVICES		6	10,023	9,844	572.19
TOT-	TOTAL FOR ALL INDUST	RIES IN THIS LOCATI	ON	28	82,212	63,953	3,717.27
TEL-	INTERSTATE TELECOMMUN	NICATIONS		6	2,602	2,486	105.66

REPORT	NO.	080
--------	-----	-----

TAXATION AND REVENUE DEPARTMENT STATE OF NEW MEXICO

COMBINED REVENUE SYSTEM ANALYSIS OF GROSS RECEIPTS TAX BY STANDARD INDUSTRIAL CLASSIFICATION

* MONTHLY * * EDITED * PAGE 203 RUN DATE: 05/12/97 RUN NUMBER: 910.00

LOCAT	ION : 26-501 RUIDOSO DOWNS				
SIC CODE		NO. TAX RETURNS	TOTAL REPORTED GROSS RECEIPTS	TAXABLE GROSS RECEIPTS	REPORTED TAX DUE
0700 AGRI	AGRICULTURAL SERVICES TOT. AGRICULTURE				
1500 1700 CONS	GENERAL BUILDING CONTRACTORS SPECIAL TRADE CONTRACTORS TOT. CONTRACT CONSTRUCTION	10	98,361	. 97,861	5,810.50
3600 MFG-	ELECTRICAL MACHINERY,EQUIPMENT AND SUPPLIES TOT. MANUFACTURING				
4200 4810 4830 4900 4920	MOTOR FREIGHT TRANS., WAREHOUSING, TRANS. SERVICES TELEPHONE AND TELEGRAPH COMMUNICATIONS RADIO AND TELEVISION BROADCASTING ELECTRIC WATER AND SANITARY SERVICE UTILITIES GAS UTILITIES	12	4,802	4,151	244.28
TCU-	TOT. TRANSPORTATION, COMMUNICATIONS AND UTILITIES	17	167,586	160,671	9,537.66
5040 5070 5080	GROCERIES AND RELATED PRODUCTS HARDWARE, PLUMBING AND HEATING EQUIP. AND SUPPLIES MACHINERY, EQUIPMENT AND SUPPLIES				
5090 5092	MISCELLANEOUS WHOLESALERS PETROLEUM AND PETROLEUM PRODUCTS	7	222,133	4,228	251.46
WHSL 5200	TOT. WHOLESALE TRADE BUILDING MATERIALS	12	342,204	95,039	5,643.35
5300 5310 5400 5510	GENERAL MERCHANDISE, EXCEPT DEPARTMENT STORES DEPARTMENT STORES RETAIL FOOD STORES MOTOR VEHICLE DEALERS	3	134,234	85,813	5,095.12
5540 5600 5700 5800	GASOLINE SERVICE STATIONS APPAREL AND ACCESSORY STORES FURNITURE, HOME FURNISHINGS AND APPLIANCE STORES EATING AND DRINKING PLACES				
5813	LIQUOR DISPENSERS - BY THE DRINK	3	20,579	20,579	1,221.91
5990 RETL	MISCELLANEOUS RETAILERS TOT. RETAIL TRADE	10 27	193,998 671,788	187,657 484,665	11,142.12 28,776.97
6300 6510 6550	INSURANCE AGENTS, CARRIERS, BROKERS AND SERVICES REAL EST. OPER-LESR-AGT., ETC., AND TITLE ABSTRACT REAL ESTATE SUBDIVIDERS AND DEVELOPERS				
FIRE	TOT. FINANCE, INSURANCE AND REAL ESTATE	4	5,486	5,486	325.76
7000	HOTELS, MOTELS, TRAILER PARKS AND OTHER LODGING	7	70,809	69,084	4,101.88

* MONTHLY * * EDITED *

BUSINESS ACTIVITY REPORTED IN APRIL, 1997

LOCATION : 26-501 RUIDOSO DOWNS

SIC CODE		NO. TAX RETURNS	TOTAL REPORTED GROSS RECEIPTS	TAXABLE GROSS RECEIPTS	REPORTED TAX DUE
7200 7300 7500 7600 7900 8060	PERSONAL SERVICES MISCELLANEOUS BUSINESS SERVICES AUTOMOBILE RENTAL, REPAIR AND OTHER SERVICES MISCELLANEOUS REPAIR SERVICES AMUSEMENT AND RECREATION SERVICES HOSPITALS AND OTHER HEALTH SERVICES	5	11,007	11,007	653.53
8900 SERV	MISCELLANEOUS SERVICES TOT. SERVICES	25 45	53,203 269,234	20,579 226,483	1,221.84 13,447.43
9999	NONCLASSIFIABLE ESTABLISHMENTS - (SERVICES)				
тот-	TOTAL FOR ALL INDUSTRIES IN THIS LOCATION	118	1,572,773	1,081,314	64,201.28
TEL-	INTERSTATE TELECOMMUNICATIONS	8	2,344	2,242	95.28

TAXATION AND REVENUE DEPARTMENT STATE OF NEW MEXICO COMBINED REVENUE SYSTEM ANALYSIS OF GROSS RECEIPTS TAX BY STANDARD INDUSTRIAL CLASSIFICATION

* MONTHLY * * EDITED *

BUSINESS ACTIVITY REPORTED IN APRIL, 1997

LOCATION	:	26-026	RMDR	LINCOLN	CNTY

SIC CODE		NO. TAX RETURNS	TOTAL REPORTED GROSS RECEIPTS	TAXABLE GROSS RECEIPTS	REPORTED TAX DUE
0700 AGRI	AGRICULTURAL SERVICES TOT. AGRICULTURE				
1500 1620 1700 CONS	GENERAL BUILDING CONTRACTORS NON-BUILDING HEAVY CONTRACTORS, EXCEPT HIGHWAY SPECIAL TRADE CONTRACTORS TOT. CONTRACT CONSTRUCTION	37 4 27 68	1,266,096 124,167 214,978 1,605,241	1,236,320 111,359 135,792 1,483,470	63,361.41 5,707.13 6,959.32 76,027.86
2700 3600 3900 MFG-	PRINTING AND PUBLISHING ELECTRICAL MACHINERY,EQUIPMENT AND SUPPLIES MISCELLANEOUS MANUFACTURING TOT. MANUFACTURING				
4100 4200	LOCAL AND HIGHWAY PASSENGER TRANSPORTATION				
4200	MOTOR FREIGHT TRANS., WAREHOUSING, TRANS. SERVICES TELEPHONE AND TELEGRAPH COMMUNICATIONS				
4900	ELECTRIC WATER AND SANITARY SERVICE UTILITIES	20 4	51,710 468,916	39,514	2,025.07
4920	GAS UTILITIES	4	400,310	415,602	21,299.61
TCU-	TOT. TRANSPORTATION, COMMUNICATIONS AND UTILITIES	30	756,631	630,034	32,289.22
5020 5040 5070 5080	DRUGS, CHEMICALS AND ALLIED PRODUCTS GROCERIES AND RELATED PRODUCTS HARDWARE, PLUMBING AND HEATING EQUIP. AND SUPPLIES MACHINERY, EQUIPMENT AND SUPPLIES				
5090 5092	MISCELLANEOUS WHOLESALERS PETROLEUM AND PETROLEUM PRODUCTS	10	65,011	32,492	1,665.23
WHSL	TOT. WHOLESALE TRADE	16	67,519	34,806	1,783.82
5300 5310	GENERAL MERCHANDISE, EXCEPT DEPARTMENT STORES DEPARTMENT STORES	4	10,601	10,601	543.28
5400	RETAIL FOOD STORES	4	9,981	9,236	473.32
5600 5700	APPAREL AND ACCESSORY STORES			0,200	470.02
5800	FURNITURE, HOME FURNISHINGS AND APPLIANCE STORES EATING AND DRINKING PLACES	_			
5813	LIQUOR DISPENSERS - BY THE DRINK	9	182,911	182,911	9,374.17
5990	MISCELLANEOUS RETAILERS	3 21	1,785,641	1,166,968	59,807.13
RETL	TOT. RETAIL TRADE	46	193,330	75,403	3,863.58
		40	2,219,728	1,481,023	75,901.57
6300	INSURANCE AGENTS, CARRIERS, BROKERS AND SERVICES	3	35,108	35,108	1,799.27
6510	REAL EST. OPER-LESR-AGT., ETC., AND TITLE ABSTRACT	6	121,895	119,385	6,118.48
6550	REAL ESTATE SUBDIVIDERS AND DEVELOPERS			,	0,110.40
6700 FIRE	HOLDING AND OTHER INVESTMENT COMPANIES TOT. FINANCE, INSURANCE AND REAL ESTATE	13	174,780	167,469	8,582.82

PAGE 205 RUN DATE: 05/12/97 RUN NUMBER: 910.00

.

090

* MONTHLY * * EDITED *

BUSINESS ACTIVITY REPORTED IN APRIL, 1997

LOCATION : 26-026 RMDR LINCOLN CNTY

SIC CODE		NO. TAX RETURNS	TOTAL REPORTED GROSS RECEIPTS	TAXABLE GROSS RECEIPTS	REPORTED TAX DUE
7000 7200	HOTELS, MOTELS, TRAILER PARKS AND OTHER LODGING PERSONAL SERVICES	12	145,269	123,788	6,344.14
7300 7600	MISCELLANEOUS BUSINESS SERVICES MISCELLANEOUS REPAIR SERVICES	8 7	21,400 48,165	21,379 38,300	1,095.68 1,962.85
8060	HOSPITALS AND OTHER HEALTH SERVICES	,			-
8900 SERV	MISCELLANEOUS SERVICES TOT. SERVICES	38 71	446,299 695,334	427,374 645,042	21,902.94 33,058.43
TOT-	TOTAL FOR ALL INDUSTRIES IN THIS LOCATION	252	5,565,187	4,443,765	227,742.11
TEL-	INTERSTATE TELECOMMUNICATIONS	18	9,249	8,970	381.24

REPORT NO. 080 * MONTHLY * * EDITED *	STATE	D REVENUE DEP OF NEW MEXICO D REVENUE SYS BY STANDARD	D T F M	ICATION	PAGE 207 RUN DATE: 05/12/97 RUN NUMBER: 910.00
	BUSINESS ACTIVITY F	REPORTED IN	APRIL, 1997		
LOCATION : 32-032 LOS	ALAMOS				
SIC CODE		ND. TAX RETURNS	TOTAL REPORTED GROSS RECEIPTS	TAXABLE GROSS RECEIPTS	REPORTED TAX DUE
1500 GENERAL BUILDING CONT 1620 NON-BUILDING HEAVY CO 1700 SPECIAL TRADE CONTRAC CONS TOT. CONTRACT CONSTRU	NTRACTORS, EXCEPT HIGHWAY	47 80	2,778,755 4,655,397	952,604 2,679,000	56,561.01 159,065.76
2400 LUMBER, WOOD AND PAPE 2700 PRINTING AND PUBLISHI 2800 CHEMICALS AND ALLIED 3200 STONE, CLAY, GLASS, A 3500 MACHINERY, EXCEPT ELE 3600 ELECTRICAL MACHINERY, 3670 ELECTRONIC COMPONENTS 3900 MISCELLANEOUS MANUFAC MFG- TOT. MANUFACTURING	NG PRODUCTS ND CONCRETE PRODUCTS CTRICAL EQUIPMENT AND SUPPLIES AND ACCESSORIES				
4500 AIR TRANSPORTATION 4810 TELEPHONE AND TELEGRA 4830 RADIO AND TELEVISION		29 5	539,021 183,491	538,726 183,491	31,979.19 10,894.78
TCU- TOT. TRANSPORTATION,	COMMUNICATIONS AND UTILITIES	39	894,901	724,620	43,016.69
5010 MOTOR VEHICLES AND AU 5020 DRUGS, CHEMICALS AND 5040 GROCERIES AND RELATED	ALLIED PRODUCTS	4	1,635	1,425	84.64
5060 ELECTRICAL GOODS AND 5070 HARDWARE, PLUMBING AN	HOUSEHOLD APPLIANCES D HEATING EQUIP. AND SUPPLIES	3	285,337	8,062	478.69
5080 MACHINERY, EQUIPMENT 5090 MISCELLANEOUS WHOLESA 5092 PETROLEUM AND PETROLE	AND SUPPLIES LERS	3 27	6,114 603,945	6,098 335,103	362.06 19,910.21
WHSL TOT. WHOLESALE TRADE		42	1,039,819	467,095	27,747.21
5200 BUILDING MATERIALS 5300 GENERAL MERCHANDISE, 5310 DEPARTMENT STORES	EXCEPT DEPARTMENT STORES	6	267,852	264,532	15,706.57
5400 RETAIL FOOD STORES 5510 MOTOR VEHICLE DEALERS		7	3,113,438	3,024,220	179,563.04
5600 APPAREL AND ACCESSORY	AND AUTO ACCESSORY DEALERS	4	74,242	52,088	3,092.71

PAGE 208 RUN DATE: 05/12/97 RUN NUMBER: 910.00

* MONTHLY * * EDITED *

BUSINESS ACTIVITY REPORTED IN APRIL, 1997

LOCATION : 32-032 LOS ALAMOS

SIC CODE		NO. TAX RETURNS	TOTAL REPORTED GROSS RECEIPTS	TAXABLE GROSS RECEIPTS	REPORTED TAX DUE
5800 5813 5910	EATING AND DRINKING PLACES LIQUOR DISPENSERS - BY THE DRINK DRUG AND PROPRIETARY STORES	18 3	260,040 72,640	259,234 72,640	15,392.01 4,313.03
5990 RETL	MISCELLANEOUS RETAILERS TOT. RETAIL TRADE	83 129	903,331 4,961,316	624,560 4,470,508	37,083.34 265,436.50
6000 6100 6200	BANKS CREDIT AGENCIES, EXCEPT BANKS AND S-AND-L ASSOC. SECUTY. AND COMDTY. BROKERS, DELRS., EXCGS., SERV.	4	382,030	86,660	5,145.42
6300	INSURANCE AGENTS, CARRIERS, BROKERS AND SERVICES	5	5,090	5,090	302.22
6510	REAL EST. OPER-LESR-AGT., ETC., AND TITLE ABSTRACT	13	268,495	252,447	14,989.06
6550 6700	REAL ESTATE SUBDIVIDERS AND DEVELOPERS HOLDING AND OTHER INVESTMENT COMPANIES	3	12,604	1,496	88.85
FIRE	TOT. FINANCE, INSURANCE AND REAL ESTATE	29	679,565	356,414	21,162.11
7000	HOTELS, MOTELS, TRAILER PARKS AND OTHER LODGING	8	237,951	237,214	14,084.57
7200	PERSONAL SERVICES	44	139,029	138,251	8,208.68
7300	MISCELLANEOUS BUSINESS SERVICES	74	4,726,932	4,489,907	266,588.23
7391	COMMERCIAL RESEARCH AND DEVELOPMENT LABORATORIES	3	147,005	15,655	929.55
7500	AUTOMOBILE RENTAL, REPAIR AND OTHER SERVICES	9	300,034	282,900	16,797.17
7600 8010	MISCELLANEOUS REPAIR SERVICES	9	272,703	264,341	15,695.25
8060	PHYSICIANS, DENTISTS AND OTHERS HOSPITALS AND OTHER HEALTH SERVICES	34	899,542	899,317	53,396.94
8100	LEGAL SERVICES	4	129,096 67,611	117,546 65,890	6,979.32 3,912.21
8200	EDUCATIONAL SERVICES	8 5	18,242	18,078	1,073.38
8600	NONPROFIT MEMBERSHIP ORGANIZATIONS	3	18,905	582	34.58
8900	MISCELLANEOUS SERVICES	117	16,061,283	12,362,636	734,031.57
8910	ENGINEERING AND ARCHITECTURAL SERVICES	13	3,579,675	3,168,796	188,147.29
SERV	TOT. SERVICES	331	26,598,009	22,061,114	1,309,878.74
9300 GDVT	LOCAL GOVERNMENT - COUNTIES TOT. GOVERNMENT				
9999	NONCLASSIFIABLE ESTABLISHMENTS - (SERVICES)				
тот-	TOTAL FOR ALL INDUSTRIES IN THIS LOCATION	681	41,674,234	32,462,849	1,927,487.75
TEL-	INTERSTATE TELECOMMUNICATIONS	28	537,131	536,943	22,820.09

TAXATION AND REVENUE DEPARTMENT STATE OF NEW MEXICO COMBINED REVENUE SYSTEM ANALYSIS OF GROSS RECEIPTS TAX BY STANDARD INDUSTRIAL CLASSIFICATION

* MONTHLY * * EDITED *

> BUSINESS ACTIVITY REPORTED IN APRIL, 1997

		LI GRIED IN	AFRIL, 1997		
LOCAT	ION : 19-113 DEMING				
SIC					
CODE		NO. TAX	TOTAL REPORTED	TAXABLE	REPORTED
CODE		RETURNS	GROSS RECEIPTS	GROSS RECEIPTS	TAX DUE
0700					
AGRI	AGRICULTURAL SERVICES TOT. AGRICULTURE				
AGKI	TOT. AGRICULTURE				
1500	GENERAL BUILDING CONTRACTORS	10			
1700	SPECIAL TRADE CONTRACTORS	16	165,118	123,469	7,894.78
CONS	TOT. CONTRACT CONSTRUCTION	24	428,584	337,712	21,740.21
		40	593,702	461,181	29,634.99
2000	FOOD AND KINDRED PRODUCTS, EXCEPT MEAT PRODUCTS				
2400	LUMBER, WOOD AND PAPER PRODUCTS				
2700	PRINTING AND PUBLISHING	5	110 074	07.000	
2800	CHEMICALS AND ALLIED PRODUCTS	5	119,274	97,962	6,306.32
3600	ELECTRICAL MACHINERY, EQUIPMENT AND SUPPLIES				
3700	TRANSPORTATION EQUIPMENT				
3900	MISCELLANEOUS MANUFACTURING	8	651,451	2,914	
MFG-	TOT. MANUFACTURING	18	830,013	160,024	187.59
			000,010	180,024	10,301.53
4000	RAILROAD TRANSPORTATION				
4200	MOTOR FREIGHT TRANS., WAREHOUSING, TRANS. SERVICES	5	119,070	3,763	242.22
4810	TELEPHONE AND TELEGRAPH COMMUNICATIONS	23	449,136	446,743	28,757.94
4830	RADIO AND TELEVISION BROADCASTING	6	150,310	142,920	9,200.50
4900	ELECTRIC WATER AND SANITARY SERVICE UTILITIES			142,020	3,200.50
4920 TCU-	GAS UTILITIES				
100-	TOT. TRANSPORTATION, COMMUNICATIONS AND UTILITIES	38	1,205,744	1,014,361	65,298.41
5010	MOTOR VEHICLES AND AUTOMOTIVE FOURDMENT			. ,	
5020	MOTOR VEHICLES AND AUTOMOTIVE EQUIPMENT DRUGS, CHEMICALS AND ALLIED PRODUCTS				
5040	GROCERIES AND RELATED PRODUCTS	_			
5080	MACHINERY, EQUIPMENT AND SUPPLIES	5	295,699	65,640	4,225.59
5090	MISCELLANEOUS WHOLESALERS	3	21,041	18,887	1,215.88
5092	PETROLEUM AND PETROLEUM PRODUCTS	20	144,670	52,261	3,367.34
WHSL	TOT. WHOLESALE TRADE	32	500 444		
		32	530,111	174,525	11,238.05
5200	BUILDING MATERIALS				
5300	GENERAL MERCHANDISE, EXCEPT DEPARTMENT STORES	4	1,427,557	4 000 000	
5310	DEPARTMENT STORES	4	1,288,517	1,299,093	83,629.14
5400	RETAIL FOOD STORES	12	1,032,062	1,276,299	82,161.74
5510	MOTOR VEHICLE DEALERS	12	1,032,082	848,300	54,609.34
5540	GASOLINE SERVICE STATIONS	7	203,818	200,839	10,000,00
5592	MOBILE HOME DEALERS		200,018	200,839	12,929.02
5599	MISCELLANEOUS VEHICLE AND AUTO ACCESSORY DEALERS	3	217,436	178,870	11 644 75
5600	APPAREL AND ACCESSORY STORES		,	110,010	11,514.75
5700	FURNITURE, HOME FURNISHINGS AND APPLIANCE STORES	8	194,476	185,294	11,928.32
5800	EATING AND DRINKING PLACES	20	699,134	692,056	44,551.14
				,000	,001.14

- 5800
 - EATING AND DRINKING PLACES

PAGE 209 RUN NUMBER: 910.00

RUN DATE: 05/12/97

* MONTHLY * * EDITED *

BUSINESS ACTIVITY REPORTED IN APRIL, 1997

LOCATION : 19-113 DEMING

SIC CODE		ND. TAX RETURNS	TOTAL REPORTED GROSS RECEIPTS	TAXABLE GROSS RECEIPTS	REPORTED TAX DUE
5813 5910 5920	LIQUOR DISPENSERS - BY THE DRINK DRUG AND PROPRIETARY STORES PACKAGE LIQUOR STORES	8	235,454	234,822	15,116.67
5990 RETL	MISCELLANEOUS RETAILERS TOT. RETAIL TRADE	80 154	677,081 6,707,809	663,665 6,113,207	42,664.97 393,479.23
6000 6100 6200 6300	BANKS CREDIT AGENCIES, EXCEPT BANKS AND S-AND-L ASSOC. SECUTY. AND COMDTY. BROKERS, DELRS., EXCGS., SERV. INSURANCE AGENTS, CARRIERS, BROKERS AND SERVICES	5	10,401	10,401	669.58
6510 6700	REAL EST. OPER-LÉSR-AGT., ÉTC., AND TITLE ABSTRACT HOLDING AND OTHER INVESTMENT COMPANIES	4	21,471	20,160	1,297.79
FIRE	TOT. FINANCE, INSURANCE AND REAL ESTATE	14	126,421	118,799	7,647.69
7000 7200 7500 7500 7600 7800 7800 8010 8060 8060 8100 8200 8200	HOTELS, MOTELS, TRAILER PARKS AND OTHER LODGING PERSONAL SERVICES MISCELLANEOUS BUSINESS SERVICES AUTOMOBILE RENTAL, REPAIR AND OTHER SERVICES MISCELLANEOUS REPAIR SERVICES MOTION PICTURE THEATERS AND PRODUCTION AMUSEMENT AND RECREATION SERVICES PHYSICIANS, DENTISTS AND OTHERS HOSPITALS AND OTHER HEALTH SERVICES LEGAL SERVICES EDUCATIONAL SERVICES MISCELLANEOUS SERVICES	16 22 19 19 12 6 13 5 8 43	287,098 113,406 232,225 166,948 66,166 19,141 215,658 165,505 107,972 253,590	263,926 110,711 221,328 151,601 61,050 19,141 215,658 165,505 107,674 228,989	16,990.25 7,127.00 14,248.00 9,751.68 3,930.09 1,232.18 13,882.99 10,654.40 6,931.50 14,741.14
8910 SERV	ENGINEERING AND ARCHITECTURAL SERVICES TOT. SERVICES	167	1,825,955	1,743,828	112,251.33
9393 GOVT	LOCAL GOVERNMENT - MUNICIPALITIES TOT. GOVERNMENT				
тот-	TOTAL FOR ALL INDUSTRIES IN THIS LOCATION	469	12,539,227	10,441,780	672,071.93
TEL-	INTERSTATE TELECOMMUNICATIONS	19	105,230	104,093	4,423.96

		ION AND REVENUE DEP STATE OF NEW MEXIC DMBINED REVENUE SYS IS TAX BY STANDARD	O TEM	ICATION	PAGE 211 RUN DATE: 05/12/97 RUN NUMBER: 910.00
	BUSINESS ACTI	IVITY REPORTED IN	APRIL, 1997		
LOCATIO	N : 19-155 DEMING INDUSTRIAL PK				
SIC CODE		NO. TAX Returns	TOTAL REPORTED GROSS RECEIPTS	TAXABLE GROSS RECEIPTS	REPORTED TAX DUE
	SPECIAL TRADE CONTRACTORS TOT. CONTRACT CONSTRUCTION				
2400 3600 3900	FOOD AND KINDRED PRODUCTS, EXCEPT MEAT PRODUCT LUMBER, WOOD AND PAPER PRODUCTS ELECTRICAL MACHINERY,EQUIPMENT AND SUPPLIES MISCELLANEOUS MANUFACTURING TOT. MANUFACTURING	rs 6	419,533	89,872	5,223.79
4900	TELEPHONE AND TELEGRAPH COMMUNICATIONS ELECTRIC WATER AND SANITARY SERVICE UTILITIES TOT. TRANSPORTATION, COMMUNICATIONS AND UTILIT	TES			
	GROCERIES AND RELATED PRODUCTS TOT. WHOLESALE TRADE				
5300 5990	GENERAL MERCHANDISE, EXCEPT DEPARTMENT STORES MISCELLANEOUS RETAILERS				

STATE OF NEW MEXICO COMBINED REVENUE SYSTEM ANALYSIS OF GROSS RECEIPTS TAX BY STANDARD INDUSTRIAL CLASSIFICATION

.

* MONTHLY * * EDITED *

PAGE ZIZ RUN DATE: 05/12/97 RUN NUMBER: 910.00

LOCAT	ION : 19-212 COLUMBUS				
SIC CODE		NO. TAX RETURNS	TOTAL REPORTED GROSS RECEIPTS	TAXABLE GROSS RECEIPTS	REPORTED TAX DUE
1700 CONS	SPECIAL TRADE CONTRACTORS TOT. CONTRACT CONSTRUCTION	3 3	1,050 1,050	1,050 1,050	68.25 68.25
2800 MFG-	CHEMICALS AND ALLIED PRODUCTS TOT. MANUFACTURING				
48 10 4900 TCU-	TELEPHONE AND TELEGRAPH COMMUNICATIONS ELECTRIC WATER AND SANITARY SERVICE UTILITIES TOT. TRANSPORTATION, COMMUNICATIONS AND UTILITIES	10	46,429	41,859	2,720.80
5090 WHSL	MISCELLANEOUS WHOLESALERS TOT. WHOLESALE TRADE				
5300 5400 5510 5990 RETL	GENERAL MERCHANDISE, EXCEPT DEPARTMENT STORES RETAIL FOOD STORES MOTOR VEHICLE DEALERS MISCELLANEOUS RETAILERS TOT. RETAIL TRADE	12 16	9,135 44,950	6,359 41,903	410.65 2,720.97
6000 6510 FIRE	BANKS REAL EST. OPER-LESR-AGT., ETC., AND TITLE ABSTRACT TOT. FINANCE, INSURANCE AND REAL ESTATE				
7000 7300 7500 8900 SERV	HOTELS, MOTELS, TRAILER PARKS AND OTHER LODGING MISCELLANEOUS BUSINESS SERVICES AUTOMOBILE RENTAL, REPAIR AND OTHER SERVICES MISCELLANEOUS SERVICES TOT. SERVICES	8 13	7,409 12,341	6,456 11,388	419.67 740.22
TOT-	TOTAL FOR ALL INDUSTRIES IN THIS LOCATION	47	347,432	107,726	6,999.50
TEL-	INTERSTATE TELECOMMUNICATIONS	5	2,301	2,301	97.80



TAXATION AND REVENUE DEPARTMENT STATE OF NEW MEXICO COMBINED REVENUE SYSTEM * MONTHLY * ANALYSIS OF GROSS RECEIPTS TAX BY STANDARD INDUSTRIAL CLASSIFICATION

PAGE 213 RUN DATE: 05/12/97 RUN NUMBER: 910.00

* EDITED *

			AFRIL, 1997		
LOCAT	ION : 19-019 RMDR LUNA CNTY				
SIC CODE		NO. TAX RETURNS	TOTAL REPORTED GROSS RECEIPTS	TAXABLE GROSS RECEIPTS	REPORTED
0100 0700 AGRI	AGRICULTURAL PRODUCTION AGRICULTURAL SERVICES TOT. AGRICULTURE	4	366,693	43,935	TAX DUE 2,553.70
1500 1610 1700 CONS	GENERAL BUILDING CONTRACTORS HIGHWAY CONTRACTORS SPECIAL TRADE CONTRACTORS TOT. CONTRACT CONSTRUCTION	9 18	95,380 142,127	71,230	4,140.23
3600 3900 MFG-	ELECTRICAL MACHINERY,EQUIPMENT AND SUPPLIES MISCELLANEOUS MANUFACTURING TOT. MANUFACTURING		174,127	117,444	6,826.43
4200 4500 4810 4900 4920 TCU-	MOTOR FREIGHT TRANS., WAREHOUSING, TRANS. SERVICES AIR TRANSPORTATION TELEPHONE AND TELEGRAPH COMMUNICATIONS ELECTRIC WATER AND SANITARY SERVICE UTILITIES GAS UTILITIES TOT TRANSPORTATION. COMMUNICATIONS AND ADDRESS	14 4	102,662 653,901	102,586 632,661	5,962.82 36,773.42
5020 5040 5080	TOT. TRANSPORTATION, COMMUNICATIONS AND UTILITIES DRUGS, CHEMICALS AND ALLIED PRODUCTS GROCERIES AND RELATED PRODUCTS MACHINERY, EQUIPMENT AND SUPPLIES	21	808,690	787,038	45,746.58
5090 5092 WHSL	MISCELLANEOUS WHOLESALERS PETROLEUM AND PETROLEUM PRODUCTS	3	2,831	2,831	164.55
5300	TOT. WHOLESALE TRADE	8	938,396	303,334	17,631.29
5510 5700 5813	GENERAL MERCHANDISE, EXCEPT DEPARTMENT STORES MOTOR VEHICLE DEALERS FURNITURE, HOME FURNISHINGS AND APPLIANCE STORES LIQUOR DISPENSERS - BY THE DRINK	3	27,749	15,934	926.17
5990 RETL	MISCELLANEOUS RETAILERS TOT. RETAIL TRADE	10 17	168,885 234,277	165,947 219,523	9,645.60 12,759.75
6510 FIRE	REAL EST. OPER-LESR-AGT., ETC., AND TITLE ABSTRACT TOT. FINANCE, INSURANCE AND REAL ESTATE				
7000 7200 7300 7500 7600	HOTELS, MOTELS, TRAILER PARKS AND OTHER LODGING PERSONAL SERVICES MISCELLANEOUS BUSINESS SERVICES AUTOMOBILE RENTAL, REPAIR AND OTHER SERVICES MISCELLANEOUS REPAIR SERVICES	5 5	9,234 126,646	9,234 126,646	536.74 7,361.27
8900	MISCELLANEOUS SERVICES MISCELLANEOUS SERVICES	5 17	56,608 57,708	56,608 51,180	3,290.30 2,974.86

PAGE 214 RUN DATE: 05/12/97 RUN NUMBER: 910.00

* MONTHLY * * EDITED *

	LOCATION	:	19-019	RMDR	LUNA	CNTY
--	----------	---	--------	------	------	------

SIC CODE		NO. TAX RETURNS	TOTAL REPORTED GROSS RECEIPTS	TAXABLE GROSS RECEIPTS	REPORTED TAX DUE
SERV	TOT. SERVICES	35	268,151	261,623	15,206.83
тот-	TOTAL FOR ALL INDUSTRIES IN THIS LOCATION	106	2,794,650	1,769,213	102,835.43
TEL-	INTERSTATE TELECOMMUNICATIONS	18	46,213	46,168	1,962.13



TAXATION AND REVENUE DEPARTMENT STATE OF NEW MEXICO COMBINED REVENUE SYSTEM ANALYSIS OF GROSS RECEIPTS TAX BY STANDARD INDUSTRIAL CLASSIFICATION

PAGE 215 RUN DATE: 05/12/97 RUN NUMBER: 910.00

* MONTHLY * * EDITED *

> BUSINESS ACTIVITY REPORTED IN APRIL, 1997

		LI OKIED IN	AFRIL, 1997		
LOCAT	ION : 13-114 GALLUP				
6					
SIC		NO. TAX	TOTAL REPORTED	TAXABLE	REPORTED
CODE		RETURNS	GROSS RECEIPTS	GROSS RECEIPTS	TAX DUE
0700					
AGRI	AGRICULTURAL SERVICES				
AGRI	TOT. AGRICULTURE				
1500	GENERAL BUILDING CONTRACTORS	0.0	1 000 101		
1620	NON-BUILDING HEAVY CONTRACTORS, EXCEPT HIGHWAY	28 3	1,993,121	1,578,172	97,649.39
1700	SPECIAL TRADE CONTRACTORS	48	123,263	108,902	6,738.32
CONS	TOT. CONTRACT CONSTRUCTION	48	594,608 2,710,993	359,387	22,237.03
		/3	2,710,993	2,046,461	126,624.74
2000	FOOD AND KINDRED PRODUCTS, EXCEPT MEAT PRODUCTS				
2400	LUMBER, WOOD AND PAPER PRODUCTS	3	196,309	178,842	11 005 07
2700	PRINTING AND PUBLISHING	õ	583,286	261,567	11,065.87 16,184.43
2900	PETROLEUM REFINING AND RELATED INDUSTRIES	-	000,200	201,307	16, 184.43
3600	ELECTRICAL MACHINERY, EQUIPMENT AND SUPPLIES				
3700	TRANSPORTATION EQUIPMENT				
3900	MISCELLANEOUS MANUFACTURING	18	599,951	28,363	1,754.97
MFG-	TOT. MANUFACTURING	33	2,311,094	791,006	48,943.48
4100				,	
4100	LOCAL AND HIGHWAY PASSENGER TRANSPORTATION				
4810	MOTOR FREIGHT TRANS., WAREHOUSING, TRANS. SERVICES TELEPHONE AND TELEGRAPH COMMUNICATIONS	4	16,393	16,393	1,014.29
4830	RADIO AND TELEVISION BROADCASTING	27	578,679	577,170	35,695.31
4920	GAS UTILITIES	3	102,594	75,109	4,647.36
TCU-	TOT. TRANSPORTATION, COMMUNICATIONS AND UTILITIES	37	1 050 544		_
	CONTRACTOR AND CONTRACTORS AND CONTENTES	37	1,350,544	1,188,826	73,541.51
5010	MOTOR VEHICLES AND AUTOMOTIVE EQUIPMENT	5	950,904	116 000	
5020	DRUGS, CHEMICALS AND ALLIED PRODUCTS	5	950,904	116,982	7,238.29
5040	GROCERIES AND RELATED PRODUCTS	7	1,171,673	153,677	0 500 74
5060	ELECTRICAL GOODS AND HOUSEHOLD APPLIANCES	,	1,171,075	153,677	9,508.74
5070	HARDWARE, PLUMBING AND HEATING EQUIP. AND SUPPLIES				
5080	MACHINERY, EQUIPMENT AND SUPPLIES				
5090	MISCELLANEOUS WHOLESALERS	49	2,181,556	127,551	8,237.11
5092	PETROLEUM AND PETROLEUM PRODUCTS	4	801,989	12,009	743.07
WHSL	TOT. WHOLESALE TRADE	73	5,271,836	533,539	33,357.57
5200	BUILDING MATERIALS				,
5251	HARDWARE STORES	3	1,051,285	577,021	35,703.15
5300	GENERAL MERCHANDISE, EXCEPT DEPARTMENT STORES				
5310	DEPARTMENT STORES	9	338,266	336,644	20,829.83
5400	RETAIL FOOD STORES	5	1,822,715	1,796,067	111,131.64
5510	MOTOR VEHICLE DEALERS	20 5	7,561,515	6,798,879	420,680.61
5540	GASOLINE SERVICE STATIONS	13	798,091	728,183	45,056.35
5592	MOBILE HOME DEALERS	3	538,265 599,578	208,716	12,914.32
5599	MISCELLANEOUS VEHICLE AND AUTO ACCESSORY DEALERS	11	992,503	433,898	26,847.43
	DEREENS		332,303	912,381	56,453.56

* MONTHLY * * EDITED *

LOCATION : 13-1	14	GALLUP
-----------------	----	--------

SIC CODE		NO. TAX RETURNS	TOTAL REPORTED GROSS RECEIPTS	TAXABLE GROSS RECEIPTS	REPORTED TAX DUE
5600 5700 5800	APPAREL AND ACCESSORY STORES FURNITURE, HOME FURNISHINGS AND APPLIANCE STORES EATING AND DRINKING PLACES LIQUOR DISPENSERS - BY THE DRINK	26 9 44 11	1,334,283 483,640 2,384,113 394,927	1,331,641 230,651 2,378,731 393,981	82,395.30 14,271.51 147,184.01 24,377.56
5813 5910 5920 5990 RETL	DRUG AND PROPRIETARY STORES PACKAGE LIQUOR STORES MISCELLANEOUS RETAILERS TOT. RETAIL TRADE	157 320	9,144,247 28,365,329	6,919,536 23,798,427	428,146.30 1,472,527.64
6000 6100 6120	BANKS CREDIT AGENCIES, EXCEPT BANKS AND S-AND-L ASSOC. SAVINGS AND LOAN ASSOCIATIONS	4	214,676	201,493	12,467.38
6200 6300	SECUTY. AND COMDTY. BROKERS, DELRS., EXCGS., SERV. INSURANCE AGENTS. CARRIERS. BROKERS AND SERVICES	5	9,675	9,675	598.63
6510	REAL EST. OPER-LESR-AGT., ETC., AND TITLE ABSTRACT	8	72,779	42,745	2,644.87
FIRE	TOT. FINANCE, INSURANCE AND REAL ESTATE	22	370,254	306,211	18,946.84
7000	HOTELS, MOTELS, TRAILER PARKS AND OTHER LODGING	30	912,660	904,504	55,966.16
7200	PERSONAL SERVICES	62	318,420	318,309	19,695.34
7300	MISCELLANEOUS BUSINESS SERVICES	35	873,856	712,825	44,106.03
7500	AUTOMOBILE RENTAL, REPAIR AND OTHER SERVICES	23	328,913	293,281	18,146.72
7600 7800	MISCELLANEOUS REPAIR SERVICES MOTION PICTURE THEATERS AND PRODUCTION	12	173,649	170,028	10,520.48
7900	AMUSEMENT AND RECREATION SERVICES	6	103,154	47,167	2,918.45
8010	PHYSICIANS, DENTISTS AND OTHERS	29	690,410	681,949	42,195.62
8060	HOSPITALS AND OTHER HEALTH SERVICES	12	691,698	627,801	38,845.19
8100	LEGAL SERVICES	9	179,809	178,330	11,034.19
8200 8600	EDUCATIONAL SERVICES NONPROFIT MEMBERSHIP ORGANIZATIONS	4	28,056	27,604	1,707.99
8900	MISCELLANEDUS SERVICES	89	1,055,197	866,750	53,628.98
8910 SERV	ENGINEERING AND ARCHITECTURAL SERVICES TOT. SERVICES	315	5,548,575	5,021,300	310,691.72
9393 GDVT	LOCAL GOVERNMENT - MUNICIPALITIES Tot. Government				
9999	NONCLASSIFIABLE ESTABLISHMENTS - (SERVICES)				
тот-	TOTAL FOR ALL INDUSTRIES IN THIS LOCATION	884	47,421,226	34,509,423	2,135,597.01
TEL-	INTERSTATE TELECOMMUNICATIONS	20	208,540	208,143	8,846.07

REPORT	NO.	080



PAGE 217 RUN DATE: 05/12/97 RUN NUMBER: 910.00

* MONTHLY * * EDITED *

BUSINESS ACTIVITY REPORTED IN APRIL, 1997

ANALYSIS OF GROSS RECEIPTS TAX BY STANDARD INDUSTRIAL CLASSIFICATION

TAXATION AND REVENUE DEPARTMENT

STATE OF NEW MEXICO

COMBINED REVENUE SYSTEM

		LPORTED IN	AFRIL, 1997		
LOCAT	ON : 13-013 RMDR MCKINLEY CNTY				
SIC CODE		NO. TAX RETURNS	TOTAL REPORTED GROSS RECEIPTS	TAXABLE GROSS RECEIPTS	REPORTED TAX DUE
0700 AGRI	AGRICULTURAL SERVICES TOT. AGRICULTURE				
1094 1200 1310 1389 MINE	URANIUM COAL CRUDE PETROL., NATURAL GAS, NATURAL GAS LIQUIDS OIL AND GAS FIELD SERVICES, EXCEPT DRILLING TOT. MINING	6	0 500 050		
		-	8,580,856	6,090,766	342,605.61
1500 1610 1620	GENERAL BUILDING CONTRACTORS HIGHWAY CONTRACTORS NON-BUILDING HEAVY CONTRACTORS, EXCEPT HIGHWAY	19	123,709	50,989	2,868.12
1700 CONS	SPECIAL TRADE CONTRACTORS TOT. CONTRACT CONSTRUCTION	19 46	319,068 569,270	297,122 389,931	16,713.14 21,933.62
2400 2700 2900 3600 3900	LUMBER, WOOD AND PAPER PRODUCTS PRINTING AND PUBLISHING PETROLEUM REFINING AND RELATED INDUSTRIES ELECTRICAL MACHINERY,EQUIPMENT AND SUPPLIES MISCELLANEOUS MANUFACTURING	9	26,072	25,712	1,446.30
MFG- 4200	TOT. MANUFACTURING MOTOR FREIGHT TRANS., WAREHOUSING, TRANS. SERVICES	15	2,190,248	1,301,359	73,201.47
4500 4810 4830	AIR TRANSPORTATION TELEPHONE AND TELEGRAPH COMMUNICATIONS RADIO AND TELEVISION BROADCASTING	20	476,810	474,131	26,669.90
4900 4920	ELECTRIC WATER AND SANITARY SERVICE UTILITIES GAS UTILITIES	7	1,637,297	1,385,079	77,910.69
тси- 5020	TOT. TRANSPORTATION, COMMUNICATIONS AND UTILITIES DRUGS, CHEMICALS AND ALLIED PRODUCTS	31	2,272,965	1,948,373	109,595.99
5040 5060 5070 5080	GROCERIES AND RELATED PRODUCTS ELECTRICAL GOODS AND HOUSEHOLD APPLIANCES HARDWARE, PLUMBING AND HEATING EQUIP. AND SUPPLIES				
5080	MACHINERY, EQUIPMENT AND SUPPLIES MISCELLANEOUS WHOLESALERS	3 16	6,109 83,117	6,109 47,680	343.61
5092 WHSL	PETROLEUM AND PETROLEUM PRODUCTS TOT. WHOLESALE TRADE				2,682.02
5200		25	2,127,250	2,039,741	114,735.42
5300 5310	BUILDING MATERIALS GENERAL MERCHANDISE, EXCEPT DEPARTMENT STORES DEPARTMENT STORES	8	305,543	85,931	4,833.63
5400 5540	RETAIL FOOD STORES GASOLINE SERVICE STATIONS	4 5	1,102,910 623,342	873,627	49,141.50
	-	5	023,342	353,727	19,897.16

* MONTHLY * * EDITED *

BUSINESS ACTIVITY REPORTED IN APRIL, 1997

LOCATION : 13-013 RMDR MCKINLEY CNTY

SIC CODE		NO. TAX RETURNS	TOTAL REPORTED GROSS RECEIPTS	TAXABLE GROSS RECEIPTS	REPORTED TAX DUE
5592 5599 5600	MOBILE HOME DEALERS MISCELLANEOUS VEHICLE AND AUTO ACCESSORY DEALERS APPAREL AND ACCESSORY STORES	3	87,768	43,894	2,469.03
5700 5800	FURNITURE, HOME FURNISHINGS AND APPLIANCE STORES EATING AND DRINKING PLACES	8	164,949	155,783	8,762.77
5800	LIQUOR DISPENSERS - BY THE DRINK	4	264,485	264,485	14,877.30
5920	PACKAGE LIQUOR STORES	-	204,400	201,400	,
5990	MISCELLANEOUS RETAILERS	65	13,417,422	13,077,233	735,594.38
RETL	TOT. RETAIL TRADE	105	16,186,114	14,907,797	838,563.61
6000 6200 6300 6510 FIRE	BANKS SECUTY. AND COMDTY. BROKERS, DELRS., EXCGS., SERV. INSURANCE AGENTS, CARRIERS, BROKERS AND SERVICES REAL EST. OPER-LESR-AGT., ETC., AND TITLE ABSTRACT TOT. FINANCE, INSURANCE AND REAL ESTATE	4 7	3,454 12,120	3,454 12,053	194.29 677.99
7000	HOTELS, MOTELS, TRAILER PARKS AND OTHER LODGING				
7200	PERSONAL SERVICES	7	53,157	53,157	2,990.09
7300	MISCELLANEOUS BUSINESS SERVICES	9	187,252	105,759	5,948.93
7500	AUTOMOBILE RENTAL, REPAIR AND OTHER SERVICES	9	77,116	75,291	4,235.11
7600 7900 8010 8100 8200	MISCELLANEOUS REPAIR SERVICES AMUSEMENT AND RECREATION SERVICES PHYSICIANS, DENTISTS AND OTHERS LEGAL SERVICES EDUCATIONAL SERVICES	4	688	575	32.34
8900	MISCELLANEOUS SERVICES	29	185,137	171,329	9,637.28
SERV	TOT. SERVICES	64	525,355	428,116	24,081.55
9200 9393 GOVT	STATE GOVT EXCLUDE EDUCATION AND INSTITUTIONS LOCAL GOVERNMENT - MUNICIPALITIES TOT. GOVERNMENT				
9999	NONCLASSIFIABLE ESTABLISHMENTS - (SERVICES)				
тот-	TOTAL FOR ALL INDUSTRIES IN THIS LOCATION	303	32,590,002	27,229,023	1,531,632.62
TEL-	INTERSTATE TELECOMMUNICATIONS	24	125,948	125,809	5,346.86

REPORT NO. 080 * MONTHLY * * EDITED *	TAXATION AND REVENUE DEPARTMENT STATE OF NEW MEXICO COMBINED REVENUE SYSTEM ANALYSIS OF GROSS RECEIPTS TAX BY STANDARD INDUSTRIAL CLASSIFICATION	PAGE 219 RUN DATE: 05/12/97 RUN NUMBER: 910.00
	BUSINESS ACTIVITY REPORTED IN APRIL, 1997	
LOCATION : 30-115	WAGON MOUND	
SIC CODE	ND. TAX TOTAL REPORTED TAXABLE RETURNS GROSS RECEIPTS GROSS RECEIPT	REPORTED S TAX DUE

1500 1700 CDNS	GENERAL BUILDING CONTRACTORS SPECIAL TRADE CONTRACTORS TOT. CONTRACT CONSTRUCTION				
4810 4900 TCU-	TELEPHONE AND TELEGRAPH COMMUNICATIONS ELECTRIC WATER AND SANITARY SERVICE UTILITIES TOT. TRANSPORTATION, COMMUNICATIONS AND UTILITIES	8	38,822	27,454	1,681.56
5090 WHSL	MISCELLANEOUS WHOLESALERS TOT. WHOLESALE TRADE				
5300 5540 5800 5990 RETL	GENERAL MERCHANDISE, EXCEPT DEPARTMENT STORES GASOLINE SERVICE STATIONS EATING AND DRINKING PLACES MISCELLANEOUS RETAILERS TOT. RETAIL TRADE	6	24,279	24,279	1,487,10
6000 FIRE	BANKS TOT. FINANCE, INSURANCE AND REAL ESTATE				.,
7200 7300 8900 SERV	PERSONAL SERVICES MISCELLANEOUS BUSINESS SERVICES MISCELLANEOUS SERVICES TOT. SERVICES	3	432	425	26.00
тот-	TOTAL FOR ALL INDUSTRIES IN THIS LOCATION	21	86,496	75,121	4,601.17
TEL-	INTERSTATE TELECOMMUNICATIONS	5	768	768	32.62

REPORTED TAX DUE

PAGE 220 RUN DATE: 05/12/97 RUN NUMBER: 910.00

* MONTHLY * * EDITED *

LOCATION	:	30-030	RMDR	MORA	CNTY	

SIC CODE		NO. TAX RETURNS	TOTAL REPORTED GROSS RECEIPTS	TAXABLE GROSS RECEIPTS	REPORTED TAX DUE
0100 0700 AGRI	AGRICULTURAL PRODUCTION AGRICULTURAL SERVICES TOT. AGRICULTURE				
1500 1620 1700 CONS	GENERAL BUILDING CONTRACTORS NON-BUILDING HEAVY CONTRACTORS, EXCEPT HIGHWAY SPECIAL TRADE CONTRACTORS TOT. CONTRACT CONSTRUCTION	5 3 10 18	549,889 8,404 55,698 613,991	537,469 6,104 39,145 582,718	28,888.94 328.11 2,104.07 31,321.12
2300 3600 3900 MFG-	APPAREL AND TEXTILE MILL PRODUCTS ELECTRICAL MACHINERY,EQUIPMENT AND SUPPLIES MISCELLANEOUS MANUFACTURING TOT. MANUFACTURING	6	3,119	4,555-	244.85-
4 100 48 10 4900	LOCAL AND HIGHWAY PASSENGER TRANSPORTATION TELEPHONE AND TELEGRAPH COMMUNICATIONS ELECTRIC WATER AND SANITARY SERVICE UTILITIES	9	100,786	71,879	3,863.51
TCU- 5020 5040 5070 5080	TOT. TRANSPORTATION, COMMUNICATIONS AND UTILITIES DRUGS, CHEMICALS AND ALLIED PRODUCTS GROCERIES AND RELATED PRODUCTS HARDWARE, PLUMBING AND HEATING EQUIP. AND SUPPLIES MACHINERY, EQUIPMENT AND SUPPLIES	13	234,314	190,080	10,216.79
5090 WHSL	MISCELLANEOUS WHOLESALERS TOT. WHOLESALE TRADE	5 9	197,876 199,064	104,993 105,476	5,643.38 5,669.33
5200 5300	BUILDING MATERIALS GENERAL MERCHANDISE, EXCEPT DEPARTMENT STORES	З	5,395	5,395	289.98
5310 5400	DEPARTMENT STORES RETAIL FOOD STORES	4	284,160	227,418	12,223.70
5510 5540 5599 5600	MOTOR VEHICLE DEALERS GASOLINE SERVICE STATIONS MISCELLANEOUS VEHICLE AND AUTO ACCESSORY DEALERS APPAREL AND ACCESSORY STORES	З	4,905	3,456	185.74
5813 5990 RETL	LIQUOR DISPENSERS - BY THE DRINK MISCELLANEOUS RETAILERS TOT. RETAIL TRADE	14 32	61,926 390,110	38,018 295,354	2,043.46 15,875.32
6510 FIRE	REAL EST. OPER-LESR-AGT., ETC., AND TITLE ABSTRACT TOT. FINANCE, INSURANCE AND REAL ESTATE				
7000 7200	HOTELS, MOTELS, TRAILER PARKS AND OTHER LODGING PERSONAL SERVICES	3	2,628	2,624	141.04

-	

REPORT NO. C	080
--------------	-----

PAGE 221 RUN DATE: 05/12/97 RUN NUMBER: 910.00

* MONTHLY * * EDITED *

LOCATION	:	30-030	RMDR	MORA	CNTY	
----------	---	--------	------	------	------	--

SIC CODE		NO. TAX RETURNS	TOTAL REPORTED GROSS RECEIPTS	TAXABLE GROSS RECEIPTS	REPORTED TAX DUE
7300 7500 7900 8060	MISCELLANEOUS BUSINESS SERVICES AUTOMOBILE RENTAL, REPAIR AND OTHER SERVICES AMUSEMENT AND RECREATION SERVICES HOSPITALS AND OTHER HEALTH SERVICES	5 9	5,248 28,933	3,090 28,124	166.07 1,511.70
8900 SERV	MISCELLANEOUS SERVICES TOT. SERVICES	10 31	28,877 150,699	28,253 138,523	1,518.63 7,445.62
тот-	TOTAL FOR ALL INDUSTRIES IN THIS LOCATION	112	1,603,738	1,311,828	70,510.83
TEL-	INTERSTATE TELECOMMUNICATIONS	11	2,862	2,860	121.55

PAGE 222 RUN DATE: 05/12/97 RUN NUMBER: 910.00

* MONTHLY * * EDITED *

LOCAT	ION : 15-116 ALAMOGORDO				
SIC CODE		NO. TAX RETURNS	TOTAL REPORTED GROSS RECEIPTS	TAXABLE GROSS RECEIPTS	REPORTED TAX DUE
1500 1610	GENERAL BUILDING CONTRACTORS HIGHWAY CONTRACTORS	51	1,274,371	801,576	49,597.55
1620 1700 CONS	NON-BUILDING HEAVY CONTRACTORS, EXCEPT HIGHWAY SPECIAL TRADE CONTRACTORS TOT. CONTRACT CONSTRUCTION	67 122	994,078 2,767,944	314,443 1,590,072	19,456.15 98,385.70
2000 2400 3200 3400 3600 3700 3800 3900 MFG-	FOOD AND KINDRED PRODUCTS, EXCEPT MEAT PRODUCTS LUMBER, WOOD AND PAPER PRODUCTS PRINTING AND PUBLISHING STONE, CLAY, GLASS, AND CONCRETE PRODUCTS PRIMARY METAL INDUST., FABRICATED METAL PRODUCTS ELECTRICAL MACHINERY,EQUIPMENT AND SUPPLIES TRANSPORTATION EQUIPMENT PROF., SCIENTIF., OPTIC., OTHER PRECIS. INSTRUMTS. MISCELLANEOUS MANUFACTURING TOT. MANUFACTURING	10 23	20,796 4,247,546	8,827 86,605	546.17 5,358.65
4 100 4 200 4 500	LOCAL AND HIGHWAY PASSENGER TRANSPORTATION MOTOR FREIGHT TRANS., WAREHOUSING, TRANS. SERVICES AIR TRANSPORTATION	16 3	280,862 6,283	88,288 6,178	5,462.81 382.24
4600 4810 4830 4900 4920 TCU-	PIPELINE TRANSPORTATION TELEPHONE AND TELEGRAPH COMMUNICATIONS RADIO AND TELEVISION BROADCASTING ELECTRIC WATER AND SANITARY SERVICE UTILITIES GAS UTILITIES TOT. TRANSPORTATION, COMMUNICATIONS AND UTILITIES	28 7 3 61	904,466 422,955 1,027,392 3,335,428	904,228 412,898 866,897 2,892,081	55,945.65 25,548.04 53,639.25 178,944.06
5010 5020 5040 5060 5070 5080	MOTOR VEHICLES AND AUTOMOTIVE EQUIPMENT DRUGS, CHEMICALS AND ALLIED PRODUCTS GROCERIES AND RELATED PRODUCTS ELECTRICAL GOODS AND HOUSEHOLD APPLIANCES HARDWARE, PLUMBING AND HEATING EQUIP. AND SUPPLIES MACHINERY, EQUIPMENT AND SUPPLIES	5 6 32	879,511 99,288 129,043	100,293 68,083 42,227	6,205.66 4,212.65 2,618.52
5090 5092 WHSL	MISCELLANEOUS WHOLESALERS PETROLEUM AND PETROLEUM PRODUCTS TOT. WHOLESALE TRADE	52	2,436,652	633,836	39,224.38
5200 5251 5300 5310 5400	BUILDING MATERIALS HARDWARE STORES GENERAL MERCHANDISE, EXCEPT DEPARTMENT STORES DEPARTMENT STORES RETAIL FOOD STORES	7 3 5 6 14	1,575,975 405,498 164,974 2,099,452 5,137,100	789,105 204,956 164,360 2,058,590 4,582,301	48,825.86 12,681.63 10,169.78 127,375.24 283,529.90



TAXATION AND REVENUE DEPARTMENT STATE OF NEW MEXICO COMBINED REVENUE SYSTEM ANALYSIS OF GROSS RECEIPTS TAX BY STANDARD INDUSTRIAL CLASSIFICATION

* MONTHLY * * EDITED *

APRIL, 1997 BUSINESS ACTIVITY REPORTED IN

LOCATION : 15-116 ALAMOGORDO

SIC CODE		NO. TAX RETURNS	TOTAL REPORTED GROSS RECEIPTS	TAXABLE GROSS RECEIPTS	REPORTED TAX DUE
5510 5540 5592	MOTOR VEHICLE DEALERS GASOLINE SERVICE STATIONS MOBILE HOME DEALERS	7 4	2,419,256 503,777	309,819 159,523	19,170.05 9,870.49
5599 5600	MISCELLANEOUS VEHICLE AND AUTO ACCESSORY DEALERS	9	579,771	425,580	26,332.77
	APPAREL AND ACCESSORY STORES	13	460,653	459,169	28,411.11
5700	FURNITURE, HOME FURNISHINGS AND APPLIANCE STORES	8	190,381	170,392	10,543.03
5800 5813	EATING AND DRINKING PLACES	44	1,379,330	1,309,784	81,042.81
5910 5920	LIQUOR DISPENSERS - BY THE DRINK DRUG AND PROPRIETARY STORES PACKAGE LIQUOR STORES	5	148,637	148,637	9,196.89
5990	MISCELLANEOUS RETAILERS	159	4,277,065	3,879,039	239,963.89
RETL	TOT. RETAIL TRADE	287	19,893,291	15,169,162	938,540.23
		207	13,835,231	15, 165, 162	938,540.23
6000	BANKS	3	146,679	100,989	6,248.72
6100	CREDIT AGENCIES, EXCEPT BANKS AND S-AND-L ASSOC.	4	23,345	23,345	1,444.49
6120	SAVINGS AND LOAN ASSOCIATIONS	3	28,002	2,636	163.11
6200	SECUTY. AND COMDTY. BROKERS, DELRS., EXCGS., SERV.		20,002	2,000	103.11
6300	INSURANCE AGENTS, CARRIERS, BROKERS AND SERVICES	5	20,642	20,642	1,277,20
6510	REAL EST. OPER-LESR-AGT., ETC., AND TITLE ABSTRACT	17	293,848	274,534	16,986,80
6550	REAL ESTATE SUBDIVIDERS AND DEVELOPERS		,		10,000.00
6700	HOLDING AND OTHER INVESTMENT COMPANIES				
FIRE	TOT. FINANCE, INSURANCE AND REAL ESTATE	37	99,425-	110,903	6,862.14
					•
7000	HOTELS, MOTELS, TRAILER PARKS AND OTHER LODGING	17	498,518	441,288	27,304.71
7200	PERSONAL SERVICES	70	707,436	682,516	42,230.61
7300	MISCELLANEOUS BUSINESS SERVICES	67	1,129,217	1,088,849	67,365.89
7391	COMMERCIAL RESEARCH AND DEVELOPMENT LABORATORIES				
7500 7600	AUTOMOBILE RENTAL, REPAIR AND OTHER SERVICES	26	360,640	285,411	17,659.76
7800	MISCELLANEOUS REPAIR SERVICES	20	116,896	97,708	6,045.68
7900	MOTION PICTURE THEATERS AND PRODUCTION	-			
8010	AMUSEMENT AND RECREATION SERVICES	5	18,955	17,680	1,093.93
8060	PHYSICIANS, DENTISTS AND OTHERS	38	988,954	985,061	60,950.65
8100	HOSPITALS AND OTHER HEALTH SERVICES LEGAL SERVICES	17	1,048,545	1,024,645	63,399.94
8200	EDUCATIONAL SERVICES	19	177,366	175,127	10,836.00
8600	NONPROFIT MEMBERSHIP ORGANIZATIONS	4	7,583	7,583	469.23
8900	MISCELLANEOUS SERVICES	110	070 110		
8910	ENGINEERING AND ARCHITECTURAL SERVICES	113	872,113	821,471	50,828.51
SERV	TOT. SERVICES	3 404	52,765	49,244	3,046.95
JENT		404	6,139,174	5,801,443	358,957.49
9999	NONCLASSIFIABLE ESTABLISHMENTS - (SERVICES)	4	33,456	32,182	1,991.28

PAGE 223 RUN DATE: 05/12/97

RUN NUMBER: 910.00

* MONTHLY * * EDITED *

LOCATION	:	15-116	ALAMOGORDO
----------	---	--------	------------

SIC CODE		NO. TAX Returns	TOTAL REPORTED GROSS RECEIPTS	TAXABLE GROSS RECEIPTS	REPORTED TAX DUE
тот-	TOTAL FOR ALL INDUSTRIES IN THIS LOCATION	990	38,754,065	26,316,284	1,628,263.93
TEL-	INTERSTATE TELECOMMUNICATIONS	25	353,656	353,481	15,022.94



TAXATION AND REVENUE DEPARTMENT STATE OF NEW MEXICO COMBINED REVENUE SYSTEM ANALYSIS OF GROSS RECEIPTS TAX BY STANDARD INDUSTRIAL CLASSIFICATION PAGE 225 RUN DATE: 05/12/97 RUN NUMBER: 910.00

* MONTHLY * * EDITED *

BUSINESS ACTIVITY REPORTED IN APRIL, 1997

LOCATION	:	15-153	SNOW	CANYON

SIC CODE

NO. TAX	TOTAL REPORTED	TAXABLE	REPORTED
RETURNS	GROSS RECEIPTS	GROSS RECEIPTS	TAX DUE

PAGE 226 RUN DATE: 05/12/97 RUN NUMBER: 910.00

* MONTHLY * * EDITED *

LOCATION	:	15-213	CLOUDCROFT	

SIC CODE		NO. TAX RETURNS	TOTAL REPORTED GROSS RECEIPTS	TAXABLE GROSS RECEIPTS	REPORTED TAX DUE
1500 1700 CONS	GENERAL BUILDING CONTRACTORS SPECIAL TRADE CONTRACTORS TOT. CONTRACT CONSTRUCTION	6 6 12	35,059 67,534 102,593	35,059 48,423 83,482	2,169.29 2,996.16 5,165.45
2700 3600 3900 MFG-	PRINTING AND PUBLISHING ELECTRICAL MACHINERY,EQUIPMENT AND SUPPLIES MISCELLANEOUS MANUFACTURING TOT. MANUFACTURING				
4200 4810 TCU-	MOTOR FREIGHT TRANS., WAREHOUSING, TRANS. SERVICES TELEPHONE AND TELEGRAPH COMMUNICATIONS TOT. TRANSPORTATION, COMMUNICATIONS AND UTILITIES	13	5,480	5,476	338.82
5040 5070 5090 WHSL	GROCERIES AND RELATED PRODUCTS HARDWARE, PLUMBING AND HEATING EQUIP. AND SUPPLIES MISCELLANEOUS WHOLESALERS TOT. WHOLESALE TRADE	6	7,794	7,794	482.24
5300 5310 5400	GENERAL MERCHANDISE, EXCEPT DEPARTMENT STORES DEPARTMENT STORES RETAIL FOOD STORES	4	4,646	4,646	287.47
5599 5600 5800	MISCELLANEOUS VEHICLE AND AUTO ACCESSORY DEALERS APPAREL AND ACCESSORY STORES EATING AND DRINKING PLACES	4 6	8,464 15,018	8,179 15,018	506.07 929.23
5813 5990 RETL	LIQUOR DISPENSERS - BY THE DRINK MISCELLANEOUS RETAILERS TOT. RETAIL TRADE	24 42	189,160 295,207	158,311 261,013	9,795.47 16,150.21
6300 FIRE	INSURANCE AGENTS, CARRIERS, BROKERS AND SERVICES TOT. FINANCE, INSURANCE AND REAL ESTATE				
7000 7300 7500 7900	HOTELS, MOTELS, TRAILER PARKS AND OTHER LODGING MISCELLANEOUS BUSINESS SERVICES AUTOMOBILE RENTAL, REPAIR AND OTHER SERVICES AMUSEMENT AND RECREATION SERVICES	з	22,151	18,941	1,172.00
8060 8900 SERV	HOSPITALS AND OTHER HEALTH SERVICES MISCELLANEOUS SERVICES TOT. SERVICES	18 26	33,135 62,565	25,628 51,828	1,585.72 3,206.84



TAXATION AND REVENUE DEPARTMENT STATE OF NEW MEXICO COMBINED REVENUE SYSTEM ANALYSIS OF GROSS RECEIPTS TAX BY STANDARD INDUSTRIAL CLASSIFICATION

PAGE 227 RUN DATE: 05/12/97 RUN NUMBER: 910.00

* MONTHLY * * EDITED *

LOCAT	ION : 15-213 CLOUDCROFT				
SIC CODE		NO. TAX RETURNS	TOTAL REPORTED GROSS RECEIPTS	TAXABLE GROSS RECEIPTS	REPORTED TAX DUE
тот-	TOTAL FOR ALL INDUSTRIES IN THIS LOCATION	103	474,302	410,257	25,384.68
TEL-	INTERSTATE TELECOMMUNICATIONS	10	12,259	12,257	520.93

TAXATION AND REVENUE DEPARTMENT STATE OF NEW MEXICO COMBINED REVENUE SYSTEM ANALYSIS OF GROSS RECEIPTS TAX BY STANDARD INDUSTRIAL CLASSIFICATION

* MONTHLY * * EDITED *

BUSINESS ACTIVITY REPORTED IN APRIL, 1997

LOCAT	ION : 15-308 TULAROSA				
SIC CODE		NO. TAX RETURNS	TOTAL REPORTED GROSS RECEIPTS	TAXABLE GROSS RECEIPTS	REPORTED TAX DUE
1500 1610 1700 CONS 2400 3600 MFG-	GENERAL BUILDING CONTRACTORS HIGHWAY CONTRACTORS SPECIAL TRADE CONTRACTORS TOT. CONTRACT CONSTRUCTION LUMBER, WOOD AND PAPER PRODUCTS ELECTRICAL MACHINERY,EQUIPMENT AND SUPPLIES TOT. MANUFACTURING	9	16,099	14,801	915.82
4200 4810 4830 4900 4920	MOTOR FREIGHT TRANS., WAREHOUSING, TRANS. SERVICES TELEPHONE AND TELEGRAPH COMMUNICATIONS RADIO AND TELEVISION BROADCASTING ELECTRIC WATER AND SANITARY SERVICE UTILITIES GAS UTILITIES	13	5,170	4,935	305.35
TCU- 5020	TOT. TRANSPORTATION, COMMUNICATIONS AND UTILITIES	18	146,502	127,365	7,880.71
5020 5040 5080 5090 WHSL	DRUGS, CHEMICALS AND ALLIED PRODUCTS GROCERIES AND RELATED PRODUCTS MACHINERY, EQUIPMENT AND SUPPLIES MISCELLANEOUS WHOLESALERS TOT. WHOLESALE TRADE	5 8	3,343 5,406	529 2,592	32.75 160.38
5251 5300 5400 5510 5540	HARDWARE STORES GENERAL MERCHANDISE, EXCEPT DEPARTMENT STORES RETAIL FOOD STORES MOTOR VEHICLE DEALERS GASOLINE SERVICE STATIONS				
5700 5800 5910 5920	FURNITURE, HOME FURNISHINGS AND APPLIANCE STORES EATING AND DRINKING PLACES DRUG AND PROPRIETARY STORES PACKAGE LIQUOR STORES	3 4 3	3,304 47,794 54,559	2,943 47,794 25,166	182.06 2,957.26 1,557.12
5990 RETL	MISCELLANEOUS RETAILERS TOT. RETAIL TRADE	16 34	76,011 746,374	62,028 578,992	3,837.86 35,825,04
6000 6300 6510 FIRE	BANKS INSURANCE AGENTS, CARRIERS, BROKERS AND SERVICES REAL EST. OPER-LESR-AGT., ETC., AND TITLE ABSTRACT TOT. FINANCE, INSURANCE AND REAL ESTATE			0.0,002	53,823.04
7000 7200	HOTELS, MOTELS, TRAILER PARKS AND OTHER LODGING PERSONAL SERVICES				

5

22,995

6,468

72 MISCELLANEOUS BUSINESS SERVICES 7300

400.17

TAXATION AND REVENUE DEPARTMENT STATE OF NEW MEXICO COMBINED REVENUE SYSTEM ANALYSIS OF GROSS RECEIPTS TAX BY STANDARD INDUSTRIAL CLASSIFICATION PAGE 229 RUN DATE: 05/12/97 RUN NUMBER: 910.00

_

* MONTHLY * * EDITED *

LOC	ATION : 15-308 TULAROSA				
SIC COD	E	ND. TAX RETURNS	TOTAL REPORTED GROSS RECEIPTS	TAXABLE GROSS RECEIPTS	REPORTED TAX DUE
750 890 SER	MISCELLANEOUS SERVICES	4 13 26	13,725 15,216 120,968	13,403 14,706 101,473	829.34 909.92 6,278.67
тот	- TOTAL FOR ALL INDUSTRIES IN THIS LOCATION	101	1,048,290	838,069	51,855.38
TEL	- INTERSTATE TELECOMMUNICATIONS	8	19,706	19,603	833.11

TAXATION AND REVENUE DEPARTMENT STATE OF NEW MEXICO COMBINED REVENUE SYSTEM ANALYSIS OF GROSS RECEIPTS TAX BY STANDARD INDUSTRIAL CLASSIFICATION

* MONTHLY * * EDITED *

BUSINESS ACTIVITY REPORTED IN APRIL, 1997

LOCATION : 15-015 RMDR OTERO CNTY

SIC CODE		NO. TAX RETURNS	TOTAL REPORTED GROSS RECEIPTS	TAXABLE GROSS RECEIPTS	REPORTED TAX DUE
0100 0700 AGRI	AGRICULTURAL PRODUCTION AGRICULTURAL SERVICES TOT. AGRICULTURE				
1500 1610 1700 CONS	GENERAL BUILDING CONTRACTORS HIGHWAY CONTRACTORS SPECIAL TRADE CONTRACTORS TOT. CONTRACT CONSTRUCTION	39 68	436,668 1,469,822	139,991 961,544	7,874.51 54,086.90
2400 2700 3400	LUMBER, WOOD AND PAPER PRODUCTS PRINTING AND PUBLISHING PRIMARY METAL INDUST., FABRICATED METAL PRODUCTS	3	33,752	12,345	694.42
3600 3900 MFG-	ELECTRICAL MACHINERY,EQUIPMENT AND SUPPLIES MISCELLANEOUS MANUFACTURING TOT. MANUFACTURING	6 12	57,659 97,490	52,829 65,823	2,971.61 3,702.55
4 100 4200 4500	LOCAL AND HIGHWAY PASSENGER TRANSPORTATION MOTOR FREIGHT TRANS., WAREHOUSING, TRANS. SERVICES AIR TRANSPORTATION	5	18,728	18,528	1,042.21
4810 4830	TELEPHONE AND TELEGRAPH COMMUNICATIONS RADIO AND TELEVISION BROADCASTING	22	344,296	323,705	18,208.38
4900	ELECTRIC WATER AND SANITARY SERVICE UTILITIES	6	1,086,906	522,225	29,375.18
4920 TCU-	GAS UTILITIES TOT. TRANSPORTATION, COMMUNICATIONS AND UTILITIES	39	1,885,974	961,028	54,057.78
5010 5020 5040	MOTOR VEHICLES AND AUTOMOTIVE EQUIPMENT DRUGS, CHEMICALS AND ALLIED PRODUCTS GROCERIES AND RELATED PRODUCTS				
5080	MACHINERY, EQUIPMENT AND SUPPLIES	3	17,151	17,151	964.73
5090 5092	MISCELLANEOUS WHOLESALERS PETROLEUM AND PETROLEUM PRODUCTS	12 3	20,703 174,704	16,635 156,282	935.73 8.790.84
WHSL	TOT. WHOLESALE TRADE	22	413,638	192,627	10,835.25
5300 5310	GENERAL MERCHANDISE, EXCEPT DEPARTMENT STORES DEPARTMENT STORES	4	25,544	25,544	1,436.84
5400	RETAIL FOOD STORES	4	128,648	108,732	6,116.18
5510 5540 5592	MOTOR VEHICLE DEALERS GASOLINE SERVICE STATIONS MOBILE HOME DEALERS	3	18,360	16,250	914.08
5599 5700	MISCELLANEOUS VEHICLE AND AUTO ACCESSORY DEALERS FURNITURE, HOME FURNISHINGS AND APPLIANCE STORES	4	12,582	11,270	633.94
5800 5813	EATING AND DRINKING PLACES LIQUOR DISPENSERS - BY THE DRINK	13	227,560	227,560	12,800.23

REF

	STAT	ND REVENUE DEP E OF NEW MEXIC ED REVENUE SYS X BY STANDARD	CO STEM	ICATION	PAGE 231 RUN DATE: 05/12/97 RUN NUMBER: 910.00
	BUSINESS ACTIVITY	REPORTED IN	APRIL, 1997		
LOCAT	ION : 15-015 RMDR OTERO CNTY				
SIC CODE		NO. TAX RETURNS	TOTAL REPORTED GROSS RECEIPTS	TAXABLE GROSS RECEIPTS	REPORTED TAX DUE
5920 5990 RETL	PACKAGE LIQUOR STORES MISCELLANEOUS RETAILERS TOT. RETAIL TRADE	59 95	223,071 736,019	202,575 673,937	11,393.89 37,908.00
6000 6200 6300 6510 FIRE	BANKS SECUTY. AND COMDTY. BROKERS, DELRS., EXCGS., SERV. INSURANCE AGENTS, CARRIERS, BROKERS AND SERVICES REAL EST. OPER-LESR-AGT., ETC., AND TITLE ABSTRACT TOT. FINANCE, INSURANCE AND REAL ESTATE				
7000 7200 7300 7391	HOTELS, MOTELS, TRAILER PARKS AND OTHER LODGING PERSONAL SERVICES MISCELLANEOUS BUSINESS SERVICES COMMERCIAL RESEARCH AND DEVELOPMENT LABORATORIES	4 18 22	27,048 76,048 482,091	27,048 74,957 472,495	1,521.44 4,216.30 26,577.85
7500 7600 7900	AUTOMOBILE RENTAL, REPAIR AND OTHER SERVICES MISCELLANEOUS REPAIR SERVICES AMUSEMENT AND RECREATION SERVICES	10 4	49,468 5,969	47,834 4,546	2,690.65 255.71
8010 8060 8200 8600	PHYSICIANS, DENTISTS AND OTHERS HOSPITALS AND OTHER HEALTH SERVICES EDUCATIONAL SERVICES NONPROFIT MEMBERSHIP ORGANIZATIONS	5	16,940	16,940	952.90
8900 8910 SERV	MISCELLANEOUS SERVICES ENGINEERING AND ARCHITECTURAL SERVICES TOT. SERVICES	65 7 142	2,918,884 3,178,576 6,860,632	2,614,479 3,123,828 6,487,732	147,064.48 175,715.32 364,934.98
9100 G O VT	FEDERAL GOVERNMENT - ALL OTHER TOT. GOVERNMENT				
TOT-	TOTAL FOR ALL INDUSTRIES IN THIS LOCATION	388	11,514,720	9,393,545	528,386.10
TEL-	INTERSTATE TELECOMMUNICATIONS	24	184,679	184,554	7,843.55

	NLF		110.	000	
--	-----	--	------	-----	--

ANALYSIS OF GROSS RECEIPTS TAX BY STANDARD INDUSTRIAL CLASSIFICATION

RUN DATE: 05/12/97 RUN NUMBER: 910.00

*	MONTHLY *	
*	EDITED *	

	BUSINESS ACTIVITY	REPORTED IN	APRIL, 1997		
LOCAT	ION : 10-117 TUCUMCARI				
SIC CODE		NO. TAX RETURNS	TOTAL REPORTED GROSS RECEIPTS	TAXABLE GROSS RECEIPTS	REPORTED TAX DUE
1500 1700 CONS	GENERAL BUILDING CONTRACTORS SPECIAL TRADE CONTRACTORS TOT. CONTRACT CONSTRUCTION	7 23 30	95,442 244,018 339,460	95,226 137,861 233,087	6,130.15 8,874.82 15,004.97
2700 3400 3600 3700 3900 MFG-	PRINTING AND PUBLISHING PRIMARY METAL INDUST., FABRICATED METAL PRODUCTS ELECTRICAL MACHINERY,EQUIPMENT AND SUPPLIES TRANSPORTATION EQUIPMENT MISCELLANEOUS MANUFACTURING TOT. MANUFACTURING				
4100 4200 4810 4830 4900 4920 TCU-	LOCAL AND HIGHWAY PASSENGER TRANSPORTATION MOTOR FREIGHT TRANS., WAREHOUSING, TRANS. SERVICES TELEPHONE AND TELEGRAPH COMMUNICATIONS RADIO AND TELEVISION BROADCASTING ELECTRIC WATER AND SANITARY SERVICE UTILITIES GAS UTILITIES TOT. TRANSPORTATION, COMMUNICATIONS AND UTILITIES	4 20 5 32	2,552 153,083 67,890 671,049	2,552 153,024 67,890	164.25 9,850.90 4,370.42
5020 5040 5080 5090 5092 WHSL	DRUGS, CHEMICALS AND ALLIED PRODUCTS GROCERIES AND RELATED PRODUCTS MACHINERY, EQUIPMENT AND SUPPLIES MISCELLANEOUS WHOLESALERS PETROLEUM AND PETROLEUM PRODUCTS TOT. WHOLESALE TRADE	32 15 4 24	52,020 387,074 442,797	603,086 6,065 378,441 386,621	38,823.65 396.71 24,362.16 24,895.01
5200 5252 5300 5310 5400 5510 5540 5540 5599	BUILDING MATERIALS FARM EQUIPMENT DEALERS GENERAL MERCHANDISE, EXCEPT DEPARTMENT STORES DEPARTMENT STORES RETAIL FOOD STORES MOTOR VEHICLE DEALERS GASOLINE SERVICE STATIONS MISCELLANEOUS VEHICLE AND AUTO ACCESSORY DEALERS	5 6 4 8 5	337,140 1,197,072 101,249 15,117 71,805	300,890 1,047,747 70,118 14,991 57,690	19,369.78 67,448.70 4,513.85 965.01 3,713.78
5600 5700 5800 5813 5910	APPAREL AND ACCESSORY STORES FURNITURE, HOME FURNISHINGS AND APPLIANCE STORES EATING AND DRINKING PLACES LIQUOR DISPENSERS - BY THE DRINK DRUG AND PROPRIETARY STORES	13	393,199	390,428	25,133.83
5990 RETL	MISCELLANEOUS RETAILERS TOT. RETAIL TRADE	33 86	168,849 2,838,073	137,800 2,543,969	8,867.36 163,764.48



TAXATION AND REVENUE DEPARTMENT STATE OF NEW MEXICO COMBINED REVENUE SYSTEM ANALYSIS OF GROSS RECEIPTS TAX BY STANDARD INDUSTRIAL CLASSIFICATION

PAGE 233 RUN DATE: 05/12/97 RUN NUMBER: 910.00

* MONTHLY * * EDITED *

BUSINESS ACTIVITY REPORTED IN APRIL, 1997

LOCATION : 10-117 TUCUMCARI

SIC CODE		NO. TAX RETURNS	TOTAL REPORTED GROSS RECEIPTS	TAXABLE GROSS RECEIPTS	REPORTED TAX DUE
6000 6120 6300	BANKS SAVINGS AND LOAN ASSOCIATIONS INSURANCE AGENTS, CARRIERS, BROKERS AND SERVICES	4	91,766	91,766	5,907.43
6510 6700	REAL EST. OPER-LESR-AGT., ETC., AND TITLE ABSTRACT HOLDING AND OTHER INVESTMENT COMPANIES	7	22,993	12,223	786.84
FIRE	TOT. FINANCE, INSURANCE AND REAL ESTATE	14	117,264	106,494	6,855.54
7000	HOTELS, MOTELS, TRAILER PARKS AND OTHER LODGING	10	154,642	146,412	9,425.27
7200	PERSONAL SERVICES	9	65,144	65,144	4, 193.65
7300	MISCELLANEOUS BUSINESS SERVICES	19	197,100	170,480	10,974.64
7500	AUTOMOBILE RENTAL, REPAIR AND OTHER SERVICES	7	76,377	64,964	4,182.06
7600 7800	MISCELLANEOUS REPAIR SERVICES MOTION PICTURE THEATERS AND PRODUCTION	6	83,312	78,168	5,032.05
7900	AMUSEMENT AND RECREATION SERVICES	4	29,599	28,264	1,819.48
8010 8060	PHYSICIANS, DENTISTS AND OTHERS HOSPITALS AND OTHER HEALTH SERVICES	14	218,006	216,471	13,935.33
8100 8200	LEGAL SERVICES EDUCATIONAL SERVICES	3	19,607	19,607	1,262.20
8900 8910	MISCELLANEOUS SERVICES ENGINEERING AND ARCHITECTURAL SERVICES	35	311,864	306,599	19,737.30
SERV	TOT. SERVICES	113	1,279,823	1,220,280	78,555.54
9999	NONCLASSIFIABLE ESTABLISHMENTS - (SERVICES)				
TOT-	TOTAL FOR ALL INDUSTRIES IN THIS LOCATION	312	6,063,709	5,376,304	346,102.33
TEL-	INTERSTATE TELECOMMUNICATIONS	19	59,313	59,241	2,517.76

SIC CODE

TAXATION AND REVENUE DEPARTMENT STATE OF NEW MEXICO COMBINED REVENUE SYSTEM ANALYSIS OF GROSS RECEIPTS TAX BY STANDARD INDUSTRIAL CLASSIFICATION

PAGE 234 RUN DATE: 05/12/97 RUN NUMBER: 910.00

* MONTHLY * * EDITED *

BUSINESS ACTIVITY REPORTED IN APRIL, 1997

LOCATION : 10-165 TUCUMCARI AIRPORT

TAXABLE	REPORTED
GROSS RECEIPTS	TAX DUE





PAGE 235 RUN DATE: 05/12/97 RUN NUMBER: 910.00

* MONTHLY * * EDITED * TAXATION AND REVENUE DEPARTMENT STATE OF NEW MEXICO COMBINED REVENUE SYSTEM ANALYSIS OF GROSS RECEIPTS TAX BY STANDARD INDUSTRIAL CLASSIFICATION

LOCAT	ION : 10-214 SAN JON				
SIC CODE		NO. TAX RETURNS	TOTAL REPORTED GROSS RECEIPTS	TAXABLE GROSS RECEIPTS	REPORTED TAX DUE
1700 CONS	SPECIAL TRADE CONTRACTORS TOT. CONTRACT CONSTRUCTION				
4200 4810 4830 4900	MOTOR FREIGHT TRANS., WAREHOUSING, TRANS. SERVICES TELEPHONE AND TELEGRAPH COMMUNICATIONS RADIO AND TELEVISION BROADCASTING ELECTRIC WATER AND SANITARY SERVICE UTILITIES	8	9,217	8,364	538.46
TCU- 5040 5090 WHSL	TOT. TRANSPORTATION, COMMUNICATIONS AND UTILITIES GROCERIES AND RELATED PRODUCTS MISCELLANEOUS WHOLESALERS TOT. WHOLESALE TRADE	11	34,241	27,542	1,773.04
5540 5700 5800 5990 RETL	GASOLINE SERVICE STATIONS FURNITURE, HOME FURNISHINGS AND APPLIANCE STORES EATING AND DRINKING PLACES MISCELLANEOUS RETAILERS TOT. RETAIL TRADE	6	880,904	210,847	13,573.29
6300 FIRE	INSURANCE AGENTS, CARRIERS, BROKERS AND SERVICES TOT. FINANCE, INSURANCE AND REAL ESTATE				
7300 7500 8900 8910 SERV	MISCELLANEOUS BUSINESS SERVICES AUTOMOBILE RENTAL, REPAIR AND OTHER SERVICES MISCELLANEOUS SERVICES ENGINEERING AND ARCHITECTURAL SERVICES TOT. SERVICES	4	25,151	25,083	. 1,614.70
TOT-	TOTAL FOR ALL INDUSTRIES IN THIS LOCATION	25	958,603	264,191	17,007.28
TEL-	INTERSTATE TELECOMMUNICATIONS	4	278	278	11.82

PAGE 236 RUN DATE: 05/12/97 RUN NUMBER: 910.00

* MONTHLY * * EDITED *

LOCATION : 10-309 LOGAN							
SIC C O DE		ND. TAX RETURNS	TOTAL REPORTED GROSS RECEIPTS	TAXABLE GROSS RECEIPTS	REPORTED TAX DUE		
1500 1700 CONS	GENERAL BUILDING CONTRACTORS SPECIAL TRADE CONTRACTORS TOT. CONTRACT CONSTRUCTION						
3900 MFG-	MISCELLANEOUS MANUFACTURING TOT. MANUFACTURING						
4200 4810 4830 4900	MOTOR FREIGHT TRANS., WAREHOUSING, TRANS. SERVICES TELEPHONE AND TELEGRAPH COMMUNICATIONS RADIO AND TELEVISION BROADCASTING ELECTRIC WATER AND SANITARY SERVICE UTILITIES	5 8	27,127 32,389	4,513 29,114	290.51 1,874.22		
4920 TCU-	GAS UTILITIES TOT. TRANSPORTATION, COMMUNICATIONS AND UTILITIES	16	149,543	115,065	7,407.29		
5040 5090 WHSL	GROCERIES AND RELATED PRODUCTS MISCELLANEOUS WHOLESALERS TOT. WHOLESALE TRADE	З	2,319	140	9.00		
5251 5300 5400 5510 5540 5599 5700 5800	HARDWARE STORES GENERAL MERCHANDISE, EXCEPT DEPARTMENT STORES RETAIL FOOD STORES MOTOR VEHICLE DEALERS GASOLINE SERVICE STATIONS MISCELLANEOUS VEHICLE AND AUTO ACCESSORY DEALERS FURNITURE, HOME FURNISHINGS AND APPLIANCE STORES EATING AND DRINKING PLACES	6	28,873	21,760	1,400.82		
5813 5990 RETL	LIQUOR DISPENSERS - BY THE DRINK MISCELLANEOUS RETAILERS TOT. RETAIL TRADE	13 31	8,843 216,980	6,007 194,840	386.72 12,542.85		
6510 FIRE	REAL EST. OPER-LESR-AGT., ETC., AND TITLE ABSTRACT TOT. FINANCE, INSURANCE AND REAL ESTATE	3 3	770 770	770 770	49.58 49.58		
7000 7200 7300 7600 8600	HOTELS, MOTELS, TRAILER PARKS AND OTHER LODGING PERSONAL SERVICES MISCELLANEOUS BUSINESS SERVICES MISCELLANEOUS REPAIR SERVICES NONPROFIT MEMBERSHIP ORGANIZATIONS	3 3 5	26,220 2,396 7,929	26,220 2,396 7,748	1,687.90 154.24 498.78		
8900 SERV	MISCELLANEOUS SERVICES TOT. SERVICES	4 18	6,479 59,668	5,029 58,037	323.74 3,736.17		



REPORT NO. 080	TAXATION AND REVENUE DEPARTMENT	
	STATE OF NEW MEXICO	RUN DA
	COMBINED REVENUE SYSTEM	RUN NU
* MONTHLY *	ANALYSIS OF GROSS RECEIPTS TAX BY STANDARD INDUSTRIAL CLASSIFICATION	

PAGE 237 RUN DATE: 05/12/97 RUN NUMBER: 910.00

* MONTHLY * * EDITED *

LOCATION : 10-309 LOGAN					
SIC CODE		NO. TAX RETURNS	TOTAL REPORTED GROSS RECEIPTS	TAXABLE GROSS RECEIPTS	REPORTED TAX DUE
тот-	TOTAL FOR ALL INDUSTRIES IN THIS LOCATION	75	453,049	387,143	24,922.36
TEL-	INTERSTATE TELECOMMUNICATIONS	6	575	572	24.31

		TAXATION AND REVENUE DEF STATE OF NEW MEXIC COMBINED REVENUE SYS ROSS RECEIPTS TAX BY STANDARD	CO STEM	ICATION	PAGE 238 RUN DATE: 05/12/97 RUN NUMBER: 910.00
	BL	JSINESS ACTIVITY REPORTED IN	APRIL, 1997		
LOCATI	ON : 10-407 HOUSE				
SIC CODE		NO. TAX Returns	TOTAL REPORTED GROSS RECEIPTS	TAXABLE GROSS RECEIPTS	REPORTED TAX DUE
4810 4900 TCU- 5300 5990 RETL 7300 8900 SERV	TELEPHONE AND TELEGRAPH COMMUNICATI ELECTRIC WATER AND SANITARY SERVICE TOT. TRANSPORTATION, COMMUNICATIONS GENERAL MERCHANDISE, EXCEPT DEPARTM MISCELLANEOUS RETAILERS TOT. RETAIL TRADE MISCELLANEOUS BUSINESS SERVICES MISCELLANEOUS SERVICES TOT. SERVICES	E UTILITIES S AND UTILITIES	2,485	2,359	151.82
TOT-	TOTAL FOR ALL INDUSTRIES IN THIS LO	DCATION 11	10,388	8,489	546.42
TEL-	INTERSTATE TELECOMMUNICATIONS	2	142	139	5.93

REPORT	NO .	080
--------	------	-----

PAGE 239 RUN DATE: 05/12/97 RUN NUMBER: 910.00

* MONTHLY *

* EDITED *

LOCATION : 10-010 RMDR QUAY CNTY				
SIC CODE	NO. TAX RETURNS	TOTAL REPORTED GROSS RECEIPTS	TAXABLE GROSS RECEIPTS	REPORTED TAX DUE
0700 AGRICULTURAL SERVICES AGRI TOT. AGRICULTURE				
1500 GENERAL BUILDING CONTRACTORS 1700 SPECIAL TRADE CONTRACTORS CONS TOT. CONTRACT CONSTRUCTION	12	322,965	322,868	18,157.53
2700 PRINTING AND PUBLISHING MFG- TOT. MANUFACTURING				
4200 MOTOR FREIGHT TRANS., WAREHOUSING, TRANS. SERVICE 4810 TELEPHONE AND TELEGRAPH COMMUNICATIONS 4900 ELECTRIC WATER AND SANITARY SERVICE UTILITIES 4920 GAS UTILITIES TCU- TOT. TRANSPORTATION, COMMUNICATIONS AND UTILITIES	12 4	63,087 128,395 230,119	58,759 116,949 213,682	3,305.22 6,578.38 11,807.77
5020 DRUGS, CHEMICALS AND ALLIED PRODUCTS 5040 GROCERIES AND RELATED PRODUCTS 5090 MISCELLANEOUS WHOLESALERS WHSL TOT. WHOLESALE TRADE				,
5200 BUILDING MATERIALS 5300 GENERAL MERCHANDISE, EXCEPT DEPARTMENT STORES 5700 FURNITURE, HOME FURNISHINGS AND APPLIANCE STORES 5800 EATING AND DRINKING PLACES	3	47,556	8,022	451.24
5990 MISCELLANEOUS RETAILERS RETL TOT. RETAIL TRADE	16 23	34,730 96,064	3,181- 18,619	179.92- 1,046.34
6200 SECUTY. AND COMDTY. BROKERS, DELRS., EXCGS., SERV 6300 INSURANCE AGENTS, CARRIERS, BROKERS AND SERVICES 6510 REAL EST. OPER-LESR-AGT., ETC., AND TITLE ABSTRAC FIRE TOT. FINANCE, INSURANCE AND REAL ESTATE		1,303	1,303	73.30
7300 MISCELLANEOUS BUSINESS SERVICES 7500 AUTOMOBILE RENTAL, REPAIR AND OTHER SERVICES	4	70,870	46,522	2,616.87
7600 MISCELLANEOUS REPAIR SERVICES 8900 MISCELLANEOUS SERVICES	7	50,570	50,567	2,844.37
8910 ENGINEERING AND ARCHITECTURAL SERVICES SERV TOT. SERVICES	16	141,808	103,764	5,836.73

* MONTHLY * * EDITED *

BUSINESS ACTIVITY REPORTED IN APRIL, 1997

LOCATION : 10-010 RMDR QUAY CNTY

SIC CODE		NO. TAX RETURNS	TOTAL REPORTED GROSS RECEIPTS	TAXABLE GROSS RECEIPTS	REPORTED TAX DUE
тот-	TOTAL FOR ALL INDUSTRIES IN THIS LOCATION	80	813,326	681,067	38,093.34
TEL-	INTERSTATE TELECOMMUNICATIONS	14	13,046	13,042	554.30

y

R	ΕP	ORT	NO.	080

PAGE 241 RUN DATE: 05/12/97 RUN NUMBER: 910.00

* MONTHLY * * EDITED *

LOCATION : 17-118 CHAMA					
SIC CODE		NO. TAX RETURNS	TOTAL REPORTED GROSS RECEIPTS	TAXABLE GROSS RECEIPTS	REPORTED TAX DUE
0100 AGRI	AGRICULTURAL PRODUCTION TOT. AGRICULTURE				
1500 1620 1700 CONS	GENERAL BUILDING CONTRACTORS NON-BUILDING HEAVY CONTRACTORS, EXCEPT HIGHWAY SPECIAL TRADE CDNTRACTORS TOT. CONTRACT CONSTRUCTION	4 8 ,	4,872 11,034	2,097 6,686	129.78 413.68
2000 2700 3600 3900 MFG-	FOOD AND KINDRED PRODUCTS, EXCEPT MEAT PRODUCTS PRINTING AND PUBLISHING ELECTRICAL MACHINERY,EQUIPMENT AND SUPPLIES MISCELLANEOUS MANUFACTURING TOT. MANUFACTURING	4	6,358	1,043	C4 54
4200 4810 4900 4920	MOTOR FREIGHT TRANS., WAREHOUSING, TRANS. SERVICES TELEPHONE AND TELEGRAPH COMMUNICATIONS ELECTRIC WATER AND SANITARY SERVICE UTILITIES GAS UTILITIES	13	6,544	6,230	64.54 382.43
TCU-	TDT. TRANSPORTATION, COMMUNICATIONS AND UTILITIES	17	126,482	115,256	7,128.39
5020 5080 5090 5092 WHSL	DRUGS, CHEMICALS AND ALLIED PRODUCTS MACHINERY, EQUIPMENT AND SUPPLIES MISCELLANEOUS WHOLESALERS PETROLEUM AND PETROLEUM PRODUCTS TOT. WHOLESALE TRADE	3 7	4,372 37,473	459 33,560	28.41 2,076.51
5252 5300 5400 5540 5599 5600	FARM EQUIPMENT DEALERS GENERAL MERCHANDISE, EXCEPT DEPARTMENT STORES RETAIL FOOD STORES GASOLINE SERVICE STATIONS MISCELLANEOUS VEHICLE AND AUTO ACCESSORY DEALERS APPAREL AND ACCESSORY STORES	3 4 19	4,359 26,264 24,656	4,359 26,264 24,656	269.71 1,625.05 1,524.70
5700 5800 5813	FURNITURE, HOME FURNISHINGS AND APPLIANCE STORES EATING AND DRINKING PLACES LIQUOR DISPENSERS - BY THE DRINK	4	25,233	25,233	1,561.29
5990 RETL	MISCELLANEOUS RETAILERS TOT. RETAIL TRADE	14 51	93,615 220,556	56,445 171,608	3,492.55 10,617.36
6300 FIRE	INSURANCE AGENTS, CARRIERS, BROKERS AND SERVICES TOT. FINANCE, INSURANCE AND REAL ESTATE				
7000 7200	HOTELS, MOTELS, TRAILER PARKS AND OTHER LODGING PERSONAL SERVICES	10 4	18,635 6,384	18,635 6,384	1,153.05 394.98

REPORTED

602.35

1,257.02

6,281.59

TAX DUE

TAXABLE

GROSS RECEIPTS

9,735

20,315

101,521

* MONTHLY * * EDITED *

LOCATI	ON : 17-118 CHAMA		
SIC CODE		NO. TAX RETURNS	TOTAL REPORTED GROSS RECEIPTS
7300 7900 8010	MISCELLANEOUS BUSINESS SERVICES AMUSEMENT AND RECREATION SERVICES PHYSICIANS, DENTISTS AND OTHERS	5	13,485
8900 8910	MISCELLANEOUS SERVICES ENGINEERING AND ARCHITECTURAL SERVICES	15	20,865
SERV	TOT. SERVICES	37	113,152

TOT-	TOTAL FOR ALL INDUSTRIES IN THIS LOCATION	127	526,598	441,215	27,296.30
TEL-	INTERSTATE TELECOMMUNICATIONS	9	1,837	1,819	77.31



TAXATION AND REVENUE DEPARTMENT STATE OF NEW MEXICO COMBINED REVENUE SYSTEM

PAGE 243 RUN DATE: 05/12/97 RUN NUMBER: 910.00

* MONTHLY * * EDITED *

ANALYSIS OF GROSS RECEIPTS TAX BY STANDARD INDUSTRIAL CLASSIFICATION

LOCAT	ION : 17-215 ESPANOLA (R.A.)				
SIC C od e		NO. TAX Returns	TOTAL REPORTED GROSS RECEIPTS	TAXABLE GROSS RECEIPTS	REPORTED
0700 AGR I	AGRICULTURAL SERVICES TOT. AGRICULTURE				TAX DUE
1500 1610 1620 1700 CONS	GENERAL BUILDING CONTRACTORS HIGHWAY CONTRACTORS NON-BUILDING HEAVY CONTRACTORS, EXCEPT HIGHWAY SPECIAL TRADE CONTRACTORS TOT. CONTRACT CONSTRUCTION	24 38	418,710 932,786	119,358 554,092	7,385.27 34,284.45
2000 2700 2900 3600 3700 3800	FOOD AND KINDRED PRODUCTS, EXCEPT MEAT PRODUCTS PRINTING AND PUBLISHING PETROLEUM REFINING AND RELATED INDUSTRIES ELECTRICAL MACHINERY,EQUIPMENT AND SUPPLIES TRANSPORTATION EQUIPMENT PROF., SCIENTIF., OPTIC., OTHER PRECIS. INSTRUMTS.				01,201.43
3900 MFG- 4100	TOT. MANUFACTURING	9	214,342	77,974	4,824.64
4810 4830 4900	LOCAL AND HIGHWAY PASSENGER TRANSPORTATION TELEPHONE AND TELEGRAPH COMMUNICATIONS RADIO AND TELEVISION BROADCASTING	16	99,839	93,221	5,711.10
4920	ELECTRIC WATER AND SANITARY SERVICE UTILITIES	З	301,064	225,305	13,940.76
TCU-	TOT. TRANSPORTATION, COMMUNICATIONS AND UTILITIES	23	630,219	493,502	30,478.49
5010 5040 5080 5090	MOTOR VEHICLES AND AUTOMOTIVE EQUIPMENT GROCERIES AND RELATED PRODUCTS MACHINERY, EQUIPMENT AND SUPPLIES				
5092	MISCELLANÉOUS WHOLESALERS PETROLEUM AND PETROLEUM PRODUCTS	14	80,683	6,996	432.90
WHSL	TOT. WHOLESALE TRADE	21	370,572	212,708	13,161.33
5200 5300 5310	BUILDING MATERIALS GENERAL MERCHANDISE, EXCEPT DEPARTMENT STORES DEPARTMENT STORES	. 11	835,490	570,798	35,318.13
5400 5510	RETAIL FOOD STORES MOTOR VEHICLE DEALERS	9	2,792,215	2,370,691	146,686.50
5540 5592 5599	GASOLINE SERVICE STATIONS MOBILE HOME DEALERS MISCELLANEOUS VEHICLE AND AUTO ACCESSORY DEALERS	4	92,236	30,546	1,890.03
5600 5700 5800	APPAREL AND ACCESSORY STORES FURNITURE, HOME FURNISHINGS AND APPLIANCE STORES EATING AND DRINKING PLACES	3 3 23	3,510 8,890 447,099	3,274 8,890 446,244	202.59 550.06 27,611.33

PAGE 244 RUN DATE: 05/12/97 RUN NUMBER: 910.00

* MONTHLY * * EDITED *

LOCATION	:	17-215	ESPANOLA	(R.A.)
----------	---	--------	----------	--------

SIC		NO. TAX RETURNS	TOTAL REPORTED GROSS RECEIPTS	TAXABLE GROSS RECEIPTS	REPORTED TAX DUE
5813 5910 5920	LIQUOR DISPENSERS - BY THE DRINK DRUG AND PROPRIETARY STORES PACKAGE LIQUOR STORES	3	1,311,210	1,056,279	65,357.24
5990 RETL	MISCELLANEOUS RETAILERS TOT. RETAIL TRADE	45 112	627,375 7,556,957	512,072 5,864,488	31,684.49 362,865.20
6000 6120 6300	BANKS SAVINGS AND LOAN ASSOCIATIONS INSURANCE AGENTS, CARRIERS, BROKERS AND SERVICES				
6510 6700	REAL EST. OPER-LESR-AGT., ETC., AND TITLE ABSTRACT HOLDING AND OTHER INVESTMENT COMPANIES	9	82,268	79,906	4,944.20
FIRE	TOT. FINANCE, INSURANCE AND REAL ESTATE	16	594,638	547,054	33,848.97
7000 7200 7500 7500 8010 8060 8100 8200 8900 8910 SERV	HOTELS, MOTELS, TRAILER PARKS AND OTHER LODGING PERSONAL SERVICES MISCELLANEOUS BUSINESS SERVICES AUTOMOBILE RENTAL, REPAIR AND OTHER SERVICES MISCELLANEOUS REPAIR SERVICES AMUSEMENT AND RECREATION SERVICES PHYSICIANS, DENTISTS AND OTHERS HOSPITALS AND OTHER HEALTH SERVICES LEGAL SERVICES EDUCATIONAL SERVICES MISCELLANEOUS SERVICES ENGINEERING AND ARCHITECTURAL SERVICES TOT. SERVICES	18 5 9 3 19 8 44 116	37,547 123,201 37,214 9,260 2,983 476,366 58,878 333,060 1,376,685	37,448 122,295 33,764 7,809 2,983 467,656 58,878 330,358 1,335,893	2,317.08 7,567.03 2,089.14 483.19 184.58 28,936.22 3,643.06 20,440.88 82,658.38
9999	NONCLASSIFIABLE ESTABLISHMENTS - (SERVICES)				
T OT-	TOTAL FOR ALL INDUSTRIES IN THIS LOCATION	339	11,735,730	9,133,484	565,077.36
TEL-	INTERSTATE TELECOMMUNICATIONS	12	23,135	20,776	921.09



TAXATION AND REVENUE DEPARTMENT STATE OF NEW MEXICO COMBINED REVENUE SYSTEM ANALYSIS OF GROSS RECEIPTS TAX BY STANDARD INDUSTRIAL CLASSIFICATION

PAGE 245 RUN DATE: 05/12/97 RUN NUMBER: 910.00

* MONTHLY * * EDITED *

BUSINESS ACTIVITY REPORTED IN APRIL, 1997

LOCATION : 17-931 SANTA CLARA-IN ESPL

SIC NO. TAX	TOTAL REPORTED	TAXABLE	REPORTED
CODE RETURNS	GROSS RECEIPTS	GROSS RECEIPTS	TAX DUE

PAGE 246 RUN DATE: 05/12/97 RUN NUMBER: 910.00

* MONTHLY * * EDITED *

BUSINESS ACTIVITY REPORTED IN APRIL, 1997

LOCATION : 17-941 SANTA CLARA-OUT ESPL

SIC	NO. TAX	TOTAL REPORTED	TAXABLE	REPORTED
CODE	Returns	GROSS RECEIPTS	GROSS RECEIPTS	TAX DUE



TAXATION AND REVENUE DEPARTMENT STATE OF NEW MEXICO COMBINED REVENUE SYSTEM

PAGE 247 RUN DATE: 05/12/97 RUN NUMBER: 910.00

* MONTHLY * * EDITED *

ANALYSIS OF GROSS RECEIPTS TAX BY STANDARD INDUSTRIAL CLASSIFICATION

LOCAT	ION : 17-017 RMDR RIO ARRIBA CNTY				
SIC CODE		NO. TAX RETURNS	TOTAL REPORTED GROSS RECEIPTS	TAXABLE GROSS RECEIPTS	REPORTED TAX DUE
0100 0800 AGRI	AGRICULTURAL PRODUCTION FORESTRY AND FISHERIES TOT. AGRICULTURE				
1381 1389 MINE	OIL AND GAS WELL DRILLING OIL AND GAS FIELD SERVICES, EXCEPT DRILLING TOT. MINING	16	2,811,188	0 770 000	
1500		10	2,011,100	2,773,336	156,000.16
1610 1620 1700 CONS	GENERAL BUILDING CONTRACTORS HIGHWAY CONTRACTORS NON-BUILDING HEAVY CONTRACTORS, EXCEPT HIGHWAY SPECIAL TRADE CONTRACTORS TOT. CONTRACT CONSTRUCTION	30 4 3 47 84	583,431 611,278 60,329 838,070 2,093,108	525,613 561,820 60,329 714,865 1,862,627	29,565.73 31,602.38 3,393.49 40,165.54 104,727.14
2000 2400 2700 3200 3600	FOOD AND KINDRED PRODUCTS, EXCEPT MEAT PRODUCTS LUMBER, WOOD AND PAPER PRODUCTS PRINTING AND PUBLISHING STONE, CLAY, GLASS, AND CONCRETE PRODUCTS ELECTRICAL MACHINERY,EQUIPMENT AND SUPPLIES	4 6	99,682 44,702	8,553 23,628	481.12 1,320.84
3900 MFG-	MISCELLANEOUS MANUFACTURING TOT. MANUFACTURING	13 28	86,256 232,618	16,370 50,456	911.38 2,820.52
4100 4200 4600	LOCAL AND HIGHWAY PASSENGER TRANSPORTATION MOTOR FREIGHT TRANS., WAREHOUSING, TRANS. SERVICES PIPELINE TRANSPORTATION	4 12	34,818 43,841	34,818 35,747	1,893.48 1,990.99
48 10 4900 4920	TELEPHONE AND TELEGRAPH COMMUNICATIONS ELECTRIC WATER AND SANITARY SERVICE UTILITIES GAS UTILITIES	1 1 7	63,081 1,080,941	57,576 869,513	3,182.66 48,910.08
TCU-	TOT. TRANSPORTATION, COMMUNICATIONS AND UTILITIES	37	1,622,652	1,306,341	73,340.92
5020 5040 5080 5090	DRUGS, CHEMICALS AND ALLIED PRODUCTS GROCERIES AND RELATED PRODUCTS MACHINERY, EQUIPMENT AND SUPPLIES MISCELLANEOUS WHOLESALERS	17	738,767	17.040	
WHSL	TOT. WHOLESALE TRADE	20	738,787	17,249 28,118	968.54 1,579.93
5200 5300 5310	BUILDING MATERIALS GENERAL MERCHANDISE, EXCEPT DEPARTMENT STORES DEPARTMENT STORES	5	61,790	59,062	3,322.25
5400	RETAIL FOOD STORES	22	117,510		
5540 5592 5599	GASOLINE SERVICE STATIONS MOBILE HOME DEALERS MISCELLANEOUS VEHICLE AND AUTO ACCESSORY DEALERS	4	109,539	104,416 109,539	5,784.28 6,161.58
5800	EATING AND DRINKING PLACES	13	125,116	111,443	6,268.69

* MONTHLY * * EDITED *

BUSINESS ACTIVITY REPORTED IN APRIL, 1997

LOCATION : 17-017 RMDR RIO ARRIBA CNTY

SIC Code		NO. TAX RETURNS	TOTAL REPORTED GROSS RECEIPTS	TAXABLE GROSS RECEIPTS	REPORTED TAX DUE
5813 5920 5990 RETL	LIQUOR DISPENSERS - BY THE DRINK PACKAGE LIQUOR STORES MISCELLANEOUS RETAILERS TOT, RETAIL TRADE	9 7 50 114	112,702 144,969 348,747 1,091,342	107,161 60,437 213,150 826,178	6,027.81 3,310.76 11,950.27 46,255.16
6000 6200 6300 6510	BANKS SECUTY. AND COMDTY. BROKERS, DELRS., EXCGS., SERV. INSURANCE AGENTS, CARRIERS, BROKERS AND SERVICES REAL EST. OPER-LESR-AGT., ETC., AND TITLE ABSTRACT	7	74,155	74,155	4,171.23
6550 6700 FIRE	REAL ESTATE SUBDIVIDERS AND DEVELOPERS Holding and other investment companies Tot. Finance, insurance and real estate	13	114,487	110,626	6,222.68
7000 7200	HOTELS, MOTELS, TRAILER PARKS AND OTHER LODGING PERSONAL SERVICES	6 6	36,463 8,807	36,463 8,807	2,041.56 487.68
7300 7500 7600	MISCELLANEOUS BUSINESS SERVICES AUTOMOBILE RENTAL, REPAIR AND OTHER SERVICES MISCELLANEOUS REPAIR SERVICES	16 6 3	56,791 11,093 2,542-	55,664 10,893 2,821-	3,065.94 612.75 149.21-
7900 8010 8060 8100	AMUSEMENT AND RECREATION SERVICES PHYSICIANS, DENTISTS AND OTHERS HOSPITALS AND OTHER HEALTH SERVICES LEGAL SERVICES	6 4	38,990 412,542	38,990 412,542	2,193.17 23,205.52
8200 8600 8900	EDUCATIONAL SERVICES NONPROFIT MEMBERSHIP ORGANIZATIONS MISCELLANEOUS SERVICES	70	717,170	675,875	37,830.16
8910 SERV	ENGINEERING AND ARCHITECTURAL SERVICES TOT. SERVICES	6 129	45,677 1,337,919	45,677 1,295,017	2,569.36 72,584.06
9393 GOVT	LOCAL GOVERNMENT - MUNICIPALITIES TOT. GOVERNMENT				
9999	NONCLASSIFIABLE ESTABLISHMENTS - (SERVICES)				
TOT-	TOTAL FOR ALL INDUSTRIES IN THIS LOCATION	446	10,124,402	8,282,976	465,233.59
TEL-	INTERSTATE TELECOMMUNICATIONS	15	24,342	23,339	991.91



REPORT N	ю.	080
----------	----	-----



PAGE 249 RUN DATE: 05/12/97

RUN NUMBER: 910.00

STATE OF NEW MEXICO COMBINED REVENUE SYSTEM ANALYSIS OF GROSS RECEIPTS TAX BY STANDARD INDUSTRIAL CLASSIFICATION

* MONTHLY *

* EDITED *

BUSINESS ACTIVITY REPORTED IN APRIL, 1997

TAXATION AND REVENUE DEPARTMENT

LOCAT	ION : 11-119 PORTALES				
SIC CODE		NO. TAX RETURNS	TOTAL REPORTED GROSS RECEIPTS	TAXABLE GROSS RECEIPTS	REPORTED TAX DUE
0700 AGRI	AGRICULTURAL SERVICES TOT. AGRICULTURE				
1500 1620 1700	GENERAL BUILDING CONTRACTORS NON-BUILDING HEAVY CONTRACTORS, EXCEPT HIGHWAY SPECIAL TRADE CONTRACTORS	35	470,211	225,134	13,930.13
CONS	TOT. CONTRACT CONSTRUCTION	59	1,185,121	878,183	54,337.55
2000 2700 3600 3700 3900 MFG-	FOOD AND KINDRED PRODUCTS, EXCEPT MEAT PRODUCTS PRINTING AND PUBLISHING ELECTRICAL MACHINERY,EQUIPMENT AND SUPPLIES TRANSPORTATION EQUIPMENT MISCELLANEOUS MANUFACTURING TOT. MANUFACTURING				
4100 4200	LOCAL AND HIGHWAY PASSENGER TRANSPORTATION MOTOR FREIGHT TRANS., WAREHOUSING, TRANS. SERVICES	5	110,000		
4810	TELEPHONE AND TELEGRAPH COMMUNICATIONS	27	146,899 247,996	753 247,897	46.59 15,338.59
4830 4900 4920	RADIO AND TELEVISION BROADCASTING ELECTRIC WATER AND SANITARY SERVICE UTILITIES GAS UTILITIES	5	114,355	114,355	7,075.69
TCU-	TOT. TRANSPORTATION, COMMUNICATIONS AND UTILITIES	42	1,367,952	1,013,126	62,687.14
5010 5020 5040	MOTOR VEHICLES AND AUTOMOTIVE EQUIPMENT DRUGS, CHEMICALS AND ALLIED PRODUCTS CROCEPIES AND RELATED PRODUCTS	-			
5070	GROCERIES AND RELATED PRODUCTS HARDWARE, PLUMBING AND HEATING EQUIP. AND SUPPLIES	5	1,731,602	9,308	575.96
5080	MACHINERY, EQUIPMENT AND SUPPLIES	4	3,785	3,785	234.20
5090 5092	MISCELLANEOUS WHOLESALERS PETROLEUM AND PETROLEUM PRODUCTS	16	1,126,187	18,779	1,174.22
WHSL	TOT. WHOLESALE TRADE	4 33	40,552	36,675	2,269.26
		33	2,923,447	82,339	5,107.03
5200 5252	BUILDING MATERIALS FARM EQUIPMENT DEALERS	3	163,128	90,488	5,598.96
5300	GENERAL MERCHANDISE, EXCEPT DEPARTMENT STORES	4	333,364	330,781	20,467.06
5310	DEPARTMENT STORES	3	104,891	104,064	6,438.95
5400 5510	RETAIL FOOD STORES MOTOR VEHICLE DEALERS	11	1,527,244	1,354,638	83,818.22
5540	GASOLINE SERVICE STATIONS	4	150,800-	312,607-	19,342.56-
5599 5600	MISCELLANEOUS VEHICLE AND AUTO ACCESSORY DEALERS	4	222,449	205,917	12,741.09
5600 5700	APPAREL AND ACCESSORY STORES	5	38,898	38,898	2,406.80
5800	FURNITURE, HOME FURNISHINGS AND APPLIANCE STORES EATING AND DRINKING PLACES	5 10	46,746	45,105	2,790.86
0000	CALING AND DATINATING FLAGES	10	409,753	309,703	19,162.89

PAGE 250 RUN DATE: 05/12/97 RUN NUMBER: 910.00

* MONTHLY * * EDITED *

BUSINESS ACTIVITY REPORTED IN

APRIL, 1997

LOCATION : 11-119PORTALES

SIC CODE		ND. TAX RETURNS	TOTAL REPORTED GROSS RECEIPTS	TAXABLE GROSS RECEIPTS	REPORTED TAX DUE
5813 5910 5920	LIQUOR DISPENSERS - BY THE DRINK DRUG AND PROPRIETARY STORES PACKAGE LIQUOR STORES	3	268,492	208,330	12,890.42
5990 RETL	MISCELLANEOUS RETAILERS TOT. RETAIL TRADE	66 123	849,083 4,154,468	270, 156 2,878,007	16,715.92 178,076.69
6000 6100 6200	BANKS CREDIT AGENCIES, EXCEPT BANKS AND S-AND-L ASSOC. SECUTY. AND COMDTY. BROKERS, DELRS., EXCGS., SERV.	3	42,643	42,556	2,633.18
6300 6510 6550 6700	INSURANCE AGENTS, CARRIERS, BROKERS AND SERVICES REAL EST. OPER-LESR-AGT., ETC., AND TITLE ABSTRACT REAL ESTATE SUBDIVIDERS AND DEVELOPERS	10	89,049	49,530	3,064.67
FIRE	HOLDING AND OTHER INVESTMENT COMPANIES TOT. FINANCE, INSURANCE AND REAL ESTATE	19	379,344	329,183	20,368.17
7000	HOTELS, MOTELS, TRAILER PARKS AND OTHER LODGING	5	84,826	84,826	5,248.59
7200	PERSONAL SERVICES	19	54,715	54,654	3,381.69
7300	MISCELLANEOUS BUSINESS SERVICES	19	147,725	146,170	9,044,23
7500	AUTOMOBILE RENTAL, REPAIR AND OTHER SERVICES	14	98,709	88,757	5,491.82
7600	MISCELLANEOUS REPAIR SERVICES	22	76,914	72,376	4,478.25
7800	MOTION PICTURE THEATERS AND PRODUCTION				
8010	PHYSICIANS, DENTISTS AND OTHERS	17	255,700	220,760	13,659.50
8060 8100	HOSPITALS AND OTHER HEALTH SERVICES LEGAL SERVICES	3	17,974	17,974	1,112.13
8200 8600	EDUCATIONAL SERVICES NONPROFIT MEMBERSHIP ORGANIZATIONS				
8900	MISCELLANEOUS SERVICES	35	161,800	133.091	8,235.03
SERV	TOT. SERVICES	139	973,617	893,861	55,307.67
тот-	TOTAL FOR ALL INDUSTRIES IN THIS LOCATION	426	15,017,909	6,182,357	382,545.60
TEL-	INTERSTATE TELECOMMUNICATIONS	18	90,350	90,253	3,835.74

REPORT ND. 080 TAXATION AND REVENUE DEPARTMENT STATE OF NEW MEXICO COMBINED REVENUE SYSTEM * MONTHLY * ANALYSIS OF GROSS RECEIPTS TAX BY STANDARD INDUSTRIAL CLASSIFICATION * EDITED *					PAGE 251 RUN DATE: 05/12/97 RUN NUMBER: 910.00	
		BUSINESS ACTIVITY	REPORTED IN	APRIL, 1997		
LOCATI	ON : 11-216	ELIDA				
SIC CODE			NO. TAX RETURNS	TOTAL REPORTED GROSS RECEIPTS	TAXABLE GROSS RECEIPTS	REPORTED TAX DUE
1500 1700 CONS	GENERAL BUILDING SPECIAL TRADE CO TOT. CONTRACT CO	INTRACTORS				
4 100 48 10 4900	TELEPHONE AND TH	AY PASSENGER TRANSPORTATION ELEGRAPH COMMUNICATIONS AND SANITARY SERVICE UTILITIES	5	4,836	3,228	195.70
TCU-	TOT. TRANSPORTA	ION, COMMUNICATIONS AND UTILITIES	10	20,770	16,790	1,017.88
5040 5090 WHSL	GROCERIES AND RI MISCELLANEOUS WH TOT. WHOLESALE	IOLESALERS				

з

8

4

3

7

30

з

265,915

324,884

5,406

1,498

6,904

356,346

177

9,770

5,406

1,498

6,904

95,096

176

68,250

592.33

327.76

418.56

5,765.21

7.47

90.80

4,137.66

GENERAL MERCHANDISE, EXCEPT DEPARTMENT STORES

TOTAL FOR ALL INDUSTRIES IN THIS LOCATION

FURNITURE, HOME FURNISHINGS AND APPLIANCE STORES

RETAIL FOOD STORES

TOT. RETAIL TRADE

TOT. SERVICES

GASOLINE SERVICE STATIONS

MISCELLANEOUS BUSINESS SERVICES

INTERSTATE TELECOMMUNICATIONS

MISCELLANEOUS RETAILERS

MISCELLANEOUS SERVICES

5300 5400

5540

5700 5990

RETL

7300

8900

SERV

TOT-

TEL-

	. 080 TAXA ONTHLY * ANALYSIS OF GROSS RECE: DITED *	ATION AND REVENUE DEP STATE OF NEW MEXIC COMBINED REVENUE SYS IPTS TAX BY STANDARD	O TEM	ICATION	PAGE 252 RUN DATE: 05/12/97 RUN NUMBER: 910.00
	BUSINESS AG	CTIVITY REPORTED IN	APRIL, 1997		
LOCATI	ON : 11-310 DORA				
SIC CODE		NO. TAX RETURNS	TOTAL REPORTED GROSS RECEIPTS	TAXABLE GROSS RECEIPTS	REPORTED TAX DUE
4100	LOCAL AND HIGHWAY PASSENGER TRANSPORTATION				
4810 4900	TELEPHONE AND TELEGRAPH COMMUNICATIONS ELECTRIC WATER AND SANITARY SERVICE UTILITIE	5 T	3,698	2,527	139.00
TCU-	TOT. TRANSPORTATION, COMMUNICATIONS AND UTIL	ITIES 10	26,885	22,303	1,226.69
5090 WHSL	MISCELLANEOUS WHOLESALERS TOT. WHOLESALE TRADE				
5300 5540 5800 5990 RETL	GENERAL MERCHANDISE, EXCEPT DEPARTMENT STORE GASOLINE SERVICE STATIONS EATING AND DRINKING PLACES MISCELLANEOUS RETAILERS TOT. RETAIL TRADE	5 4 9	2,893 13,987	2,468 10,589	135.74 582.37
6300 FIRE	INSURANCE AGENTS, CARRIERS, BROKERS AND SERV TOT. FINANCE, INSURANCE AND REAL ESTATE	/ICES			
7300 SERV	MISCELLANEOUS BUSINESS SERVICES TOT. SERVICES				
TOT-	TOTAL FOR ALL INDUSTRIES IN THIS LOCATION	22	41,034	33,054	1,817.97
TEL-	INTERSTATE TELECOMMUNICATIONS	3	367	367	15.59



PAGE 253 RUN DATE: 05/12/97 RUN NUMBER: 910.00

* MONTHLY * * EDITED *

080

BUSINESS ACTIVITY REPORTED IN APRIL, 1997

LOCATION : 11-408	CAUSEY				
SIC		NO. TAX	TOTAL REPORTED	TAXABLE	REPORTED
CODE		RETURNS	GROSS RECEIPTS	GROSS RECEIPTS	TAX DUE

4810 4900 TCU-	TELEPHONE AND TELEGRAPH COMMUNICATIONS ELECTRIC WATER AND SANITARY SERVICE UTILITIES TOT. TRANSPORTATION, COMMUNICATIONS AND UTILITIES	3	3,678	2,912	152.90
5092 WHSL	PETROLEUM AND PETROLEUM PRODUCTS TOT. WHOLESALE TRADE				
5251 5990 RETL	HARDWARE STORES MISCELLANEOUS RETAILERS TOT. RETAIL TRADE				

TOT-	TOTAL FOR ALL INDUSTRIES IN THIS LOCATION	6	24,755	23,989	1,259.44
TEL-	INTERSTATE TELECOMMUNICATIONS	1	77	77	3.29

* •	ORT NO. 080 TAXATION AND REVENUE DEPARTMENT STATE OF NEW MEXICO COMBINED REVENUE SYSTEM * MONTHLY * ANALYSIS OF GROSS RECEIPTS TAX BY STANDARD INDUSTRIAL CLASSIFICATION * EDITED *				PAGE 254 RUN DATE: 05/12/97 RUN NUMBER: 910.00
	BUSINESS ACTIVI	TY REPORTED IN	APRIL, 1997		
LOCATI	ION : 11-502 FLOYD				
SIC CODE		NO. TAX RETURNS	TOTAL REPORTED GROSS RECEIPTS	TAXABLE GROSS RECEIPTS	REPORTED TAX DUE
1700 CONS	SPECIAL TRADE CONTRACTORS TOT. CONTRACT CONSTRUCTION				
4100 4810 4900 4920	LOCAL AND HIGHWAY PASSENGER TRANSPORTATION TELEPHONE AND TELEGRAPH COMMUNICATIONS ELECTRIC WATER AND SANITARY SERVICE UTILITIES GAS UTILITIES	5	1,346	914	47.99
TCU-	TOT. TRANSPORTATION, COMMUNICATIONS AND UTILITIE	S 8	22,270	16,283	854.85
5700 5990 RETL	FURNITURE, HOME FURNISHINGS AND APPLIANCE STORES MISCELLANEOUS RETAILERS TOT. RETAIL TRADE	5	1,499	1,499	78.70
7300 8600 8900 SERV	MISCELLANEOUS BUSINESS SERVICES NONPROFIT MEMBERSHIP ORGANIZATIONS MISCELLANEOUS SERVICES TOT. SERVICES				
TOT-	TOTAL FOR ALL INDUSTRIES IN THIS LOCATION	19	24,753	18,620	977.53
TEL-	INTERSTATE TELECOMMUNICATIONS	1	120	118	5.02



REPORT N	10.	080
----------	-----	-----

TAXATION AND REVENUE DEPARTMENT PAGE 255 RUN DATE: 05/12/97

RUN NUMBER: 910.00

STATE OF NEW MEXICO

COMBINED REVENUE SYSTEM ANALYSIS OF GROSS RECEIPTS TAX BY STANDARD INDUSTRIAL CLASSIFICATION

* MONTHLY *

* EDITED *

LOCATION	:	11-011	RMDR	ROOSEVELT	CNTY	
----------	---	--------	------	-----------	------	--

SIC CODE		NO. TAX RETURNS	TOTAL REPORTED GROSS RECEIPTS	TAXABLE GROSS RECEIPTS	REPORTED TAX DUE
0100 0700 AGRI	AGRICULTURAL PRODUCTION AGRICULTURAL SERVICES TOT. AGRICULTURE	6	193,648	12,601	661.53
1389 MINE	OIL AND GAS FIELD SERVICES, EXCEPT DRILLING TOT. MINING				
1500 1620 1700 CONS	GENERAL BUILDING CONTRACTORS NON-BUILDING HEAVY CONTRACTORS, EXCEPT HIGHWAY SPECIAL TRADE CONTRACTORS TOT. CONTRACT CONSTRUCTION	12 21	149,977 213,943	112,504 157,787	5,906.44 8,283.82
2000 2010 3500 3600 3900	FOOD AND KINDRED PRODUCTS, EXCEPT MEAT PRODUCTS MEAT PACKING AND OTHER MEAT PRODUCTS MACHINERY, EXCEPT ELECTRICAL ELECTRICAL MACHINERY,EQUIPMENT AND SUPPLIES MISCELLANEOUS MANUFACTURING				
MFG-	TOT. MANUFACTURING	6	840,985	45,513	2,389.45
4 100 4200 48 10 48 30 4900	LOCAL AND HIGHWAY PASSENGER TRANSPORTATION MOTOR FREIGHT TRANS., WAREHOUSING, TRANS. SERVICES TELEPHONE AND TELEGRAPH COMMUNICATIONS RADIO AND TELEVISION BROADCASTING ELECTRIC WATER AND SANITARY SERVICE UTILITIES	7 20	404,161 108,640	10,638 91,767	552.41 4,817.75
4920 TCU-	GAS UTILITIES TOT. TRANSPORTATION, COMMUNICATIONS AND UTILITIES	3 35	53,784 1,410,634	49,570 684,140	2,602.41 35,911.28
5090 WHSL	MISCELLANEOUS WHOLESALERS TOT. WHOLESALE TRADE				
5252 5300 5310 5540 5592 5599 5700	FARM EQUIPMENT DEALERS GENERAL MERCHANDISE, EXCEPT DEPARTMENT STORES DEPARTMENT STORES GASOLINE SERVICE STATIONS MOBILE HOME DEALERS MISCELLANEOUS VEHICLE AND AUTO ACCESSORY DEALERS FURNITURE, HOME FURNISHINGS AND APPLIANCE STORES				
5990 RETL	MISCELLANEOUS RETAILERS TOT. RETAIL TRADE	17 26	58,829 769,318	58,317 718,887	3,061.65 37,741.56
7300 7500 7600	MISCELLANEOUS BUSINESS SERVICES AUTOMOBILE RENTAL, REPAIR AND OTHER SERVICES MISCELLANEOUS REPAIR SERVICES	7	473,131	59,147	3,105.20

REPURI	NU. 080
--------	---------

TAXATION AND REVENUE DEPARIMENT STATE OF NEW MEXICO COMBINED REVENUE SYSTEM

ANALYSIS OF GROSS RECEIPTS TAX BY STANDARD INDUSTRIAL CLASSIFICATION

* MONTHLY * * EDITED *

BUSINESS ACTIVITY REPORTED IN APRIL, 1997

LOCATION : 11-011 RMDR ROOSEVELT CNTY

SIC		NO. TAX	TOTAL REPORTED	TAXABLE	REPORTED
CODE		RETURNS	GROSS RECEIPTS	GROSS RECEIPTS	TAX DUE
8900	MISCELLANEOUS SERVICES	13	46,416	16,331	857.40
SERV	TOT. SERVICES	26	533,440	89,371	4,691.97
тот-	TOTAL FOR ALL INDUSTRIES IN THIS LOCATION	127	4,206,446	1,729,546	90,795.10
TEL-	INTERSTATE TELECOMMUNICATIONS	17	26,271	26,253	1,115.73



TAXATION AND REVENUE DEPARTMENT STATE OF NEW MEXICO COMBINED REVENUE SYSTEM ANALYSIS OF GROSS RECEIPTS TAX BY STANDARD INDUSTRIAL CLASSIFICATION

PAGE 257 RUN DATE: 05/12/97 RUN NUMBER: 910.00

* MONTHLY * * EDITED *

LOCATION : 29-120

BUSINESS ACTIVITY REPORTED IN APRIL, 1997

LUCAT	IUN 29-120 BERNALILLU				
SIC CODE		NO. TAX RETURNS	TOTAL REPORTED GROSS RECEIPTS	TAXABLE GROSS RECEIPTS	REPORTED TAX DUE
0700 AGR I	AGRICULTURAL SERVICES TOT. AGRICULTURE				
1500 1610 1700 CONS	GENERAL BUILDING CONTRACTORS HIGHWAY CONTRACTORS SPECIAL TRADE CONTRACTORS TOT. CONTRACT CONSTRUCTION	18 28	186,372 744,108	108,224 597,336	6,628.73 36,586.83
2400 2900 3600 3900	LUMBER, WOOD AND PAPER PRODUCTS PETROLEUM REFINING AND RELATED INDUSTRIES ELECTRICAL MACHINERY,EQUIPMENT AND SUPPLIES MISCELLANEOUS MANUFACTURING	12	65,769		
MFG- 4200	TOT. MANUFACTURING MOTOR FREIGHT TRANS., WAREHOUSING, TRANS. SERVICES	16	911,299	16,585 201,253	1,015.81 12,326.75
4810 4900 4920 TCU-	TELEPHONE AND TELEGRAPH COMMUNICATIONS ELECTRIC WATER AND SANITARY SERVICE UTILITIES GAS UTILITIES TOT. TRANSPORTATION, COMMUNICATIONS AND UTILITIES	17	158,465	158,253	9,693.01
5020 5040 5070	DRUGS, CHEMICALS AND ALLIED PRODUCTS GROCERIES AND RELATED PRODUCTS	20	599,139	509,875	31,229.81
5080 5090	HARDWARE, PLUMBING AND HEATING EQUIP. AND SUPPLIES MACHINERY, EQUIPMENT AND SUPPLIES MISCELLANEOUS WHOLESALERS	18	144,325	104,082	0.007.00
WHSL 5251	TOT. WHOLESALE TRADE HARDWARE STORES	23	159,225	105,167	6,387.26 6,453.72
5300 5400	GENERAL MERCHANDISE, EXCEPT DEPARTMENT STORES RETAIL FOOD STORES	4	180,442	123,769	7,580.87
5540 5599 5700 5800	GASOLINE SERVICE STATIONS MISCELLANEOUS VEHICLE AND AUTO ACCESSORY DEALERS FURNITURE, HOME FURNISHINGS AND APPLIANCE STORES	3	93,951	71,916	4,374.75
5800 5813 5990 RETL	EATING AND DRINKING PLACES LIQUOR DISPENSERS - BY THE DRINK MISCELLANEOUS RETAILERS TOT. RETAIL TRADE	8 3 27 51	501,695 125,539 103,607 1,185,923	501,261 120,035 77,796 1,053,122	30,702.25 7,352.14 4,764.99 64,473.58
6000	BANKS			.,,	04,473.38

6000 BANKS

6100 CREDIT AGENCIES, EXCEPT BANKS AND S-AND-L ASSOC.

BERNALTILO

6550 REAL ESTATE SUBDIVIDERS AND DEVELOPERS

FIRE TOT. FINANCE, INSURANCE AND REAL ESTATE

PAGE 258 RUN DATE: 05/12/97 RUN NUMBER: 910.00

* MONTHLY * * EDITED *

BUSINESS ACTIVITY REPORTED IN APRIL, 1997

LOCATION : 29-120 BERNALILLO

SIC CODE		NO. TAX RETURNS	TOTAL REPORTED GROSS RECEIPTS	TAXABLE GROSS RECEIPTS	REPORTED TAX DUE
7000 7200 7300 7500 7600 8060 8100 8900 SERV	HOTELS, MOTELS, TRAILER PARKS AND OTHER LODGING PERSONAL SERVICES MISCELLANEOUS BUSINESS SERVICES AUTOMOBILE RENTAL, REPAIR AND OTHER SERVICES MISCELLANEOUS REPAIR SERVICES HOSPITALS AND OTHER HEALTH SERVICES LEGAL SERVICES MISCELLANEOUS SERVICES TOT. SERVICES	7 10 10 24 56	69,635 206,064 43,031 146,626 489,075	69,635 176,264 39,927 58,367 364,085	4,265.17 10,796.15 2,445.54 3,574.99 22,300.27
TOT -	TOTAL FOR ALL INDUSTRIES IN THIS LOCATION	202	4,216,994	2,956,716	181,081.03
TEL-	INTERSTATE TELECOMMUNICATIONS	17	26,645	26,622	1,131.



TAXATION AND REVENUE DEPARTMENT STATE OF NEW MEXICO COMBINED REVENUE SYSTEM * MONTHLY * ANALYSIS OF GROSS RECEIPTS TAX BY STANDARD INDUSTRIAL CLASSIFICATION

PAGE 259 RUN DATE: 05/12/97 RUN NUMBER: 910.00

REPORTED

TAX DUE

* EDITED *

BUSINESS ACTIVITY REPORTED IN APRIL, 1997

NO. TAX

RETURNS

TOTAL REPORTED

GROSS RECEIPTS

TAXABLE

GROSS RECEIPTS

LOCATION :	29-217	JEMEZ	SPRINGS
SIC CODE			

1500 1700 CONS	GENERAL BUILDING CONTRACTORS SPECIAL TRADE CONTRACTORS TOT. CONTRACT CONSTRUCTION	8 7 15	126,614 165,209 291,823	67,317 9,243 76,560	4,165.25 571.91 4,737.16
3600 MFG-	ELECTRICAL MACHINERY,EQUIPMENT AND SUPPLIES Tot. Manufacturing				
48 10 4900 TCU-	TELEPHONE AND TELEGRAPH COMMUNICATIONS ELECTRIC WATER AND SANITARY SERVICE UTILITIES TOT. TRANSPORTATION, COMMUNICATIONS AND UTILITIES	13 3 16	3,305 22,004 25,309	3,064 16,859 19,923	189.59 1,043.12 1,232.71
5090 WHSL	MISCELLANEOUS WHOLESALERS TOT. WHOLESALE TRADE				
5300 5400 5700 5800 5990 RETL	GENERAL MERCHANDISE, EXCEPT DEPARTMENT STORES RETAIL FOOD STORES FURNITURE, HOME FURNISHINGS AND APPLIANCE STORES EATING AND DRINKING PLACES MISCELLANEOUS RETAILERS TOT. RETAIL TRADE	12 17	6,739 80,838	6,393 80,492	395.54 4,980.44
6200 F I RE	SECUTY. AND COMDTY. BROKERS, DELRS., EXCGS., SERV. TOT. FINANCE, INSURANCE AND REAL ESTATE				
7000 7200 7300 7500 8900 SERV	HOTELS, MOTELS, TRAILER PARKS AND OTHER LODGING PERSONAL SERVICES MISCELLANEOUS BUSINESS SERVICES AUTOMOBILE RENTAL, REPAIR AND OTHER SERVICES MISCELLANEOUS SERVICES TOT. SERVICES	6 11	4,986 23,074	1,985 19,631	122.81 1,214.70
тот-	TOTAL FOR ALL INDUSTRIES IN THIS LOCATION	62	422,720	197,652	12,229.75
TEL-	INTERSTATE TELECOMMUNICATIONS	8	1,874	1,862	79.15

PAGE 260 RUN DATE: 05/12/97 RUN NUMBER: 910.00

* MONTHLY * * EDITED *

LOCATI	CON : 29-311 CUBA				
SIC CODE		NO. TAX RETURNS	TOTAL REPORTED GROSS RECEIPTS	TAXABLE GROSS RECEIPTS	REPORTED TAX DUE
1500 1700 CONS	GENERAL BUILDING CONTRACTORS SPECIAL TRADE CONTRACTORS TOT. CONTRACT CONSTRUCTION	8	14,418	13,597	824.28
2900 MFG-	PETROLEUM REFINING AND RELATED INDUSTRIES TOT. MANUFACTURING				
4200 4810 4900	MOTOR FREIGHT TRANS., WAREHOUSING, TRANS. SERVICES TELEPHONE AND TELEGRAPH COMMUNICATIONS ELECTRIC WATER AND SANITARY SERVICE UTILITIES	4 11	28,175 6,539	28,175 5,806	1,708.14 352.00
4920 TCU-	GAS UTILITIES TOT. TRANSPORTATION, COMMUNICATIONS AND UTILITIES	18	112,668	89,381	5,418.75
5040 5090 WHSL	GROCERIES AND RELATED PRODUCTS MISCELLANEOUS WHOLESALERS TOT. WHOLESALE TRADE	4	18,181	82	4.97
5200 5251 5300	BUILDING MATERIALS HARDWARE STORES GENERAL MERCHANDISE, EXCEPT DEPARTMENT STORES	6	236,830	150,360	9,115.57
5310 5400 5540	DEPARTMENT STORES RETAIL FOOD STORES GASOLINE SERVICE STATIONS	З	100,539	79,156	4,798.86
5599 5800	MISCELLANEOUS VEHICLE AND AUTO ACCESSORY DEALERS EATING AND DRINKING PLACES	4	63,915	63,915	3,874.87
5813 5990 RETL	LIQUOR DISPENSERS - BY THE DRINK MISCELLANEOUS RETAILERS TOT. RETAIL TRADE	14 35	81,750 589,589	64,803 456,211	3,928.64 27,657.78
6000 FIRE	BANKS TOT. FINANCE, INSURANCE AND REAL ESTATE				
7000 7200	HOTELS, MOTELS, TRAILER PARKS AND OTHER LODGING PERSONAL SERVICES	3	9,701	9,701	588.11
7300 7500	MISCELLANEOUS BUSINESS SERVICES AUTOMOBILE RENTAL, REPAIR AND OTHER SERVICES HOSPITALS AND OTHER HEALTH SERVICES	7	21,743	21,636	1,311.66
8060 8900 SERV	MISCELLANEOUS SERVICES TOT. SERVICES	13 27	46,709 135,281	46,099 134,563	2,794.75 8,157.93



TAXATION AND REVENUE DEPARTMENT STATE OF NEW MEXICO COMBINED REVENUE SYSTEM ANALYSIS OF GROSS RECEIPTS TAX BY STANDARD INDUSTRIAL CLASSIFICATION

PAGE 261 RUN DATE: 05/12/97 RUN NUMBER: 910.00

* MONTHLY * * EDITED *

LOCATION : 29-311	CUBA				
SIC CODE		NO. TAX Returns	TOTAL REPORTED GROSS RECEIPTS	TAXABLE GROSS RECEIPTS	REPORTED TAX DUE
TOT- TOTAL FOR ALL INDUST	RIES IN THIS LOCATION	95	1,059,364	802,992	48,681.40
TEL- INTERSTATE TELECOMMU	NICATIONS	8	2,709	2,691	114.38

	0. 080 Monthly * Edited *	STA	AND REVENUE DEP TE OF NEW MEXIC NED REVENUE SYS AX BY STANDARD	D TF M	CATION	PAGE 262 RUN DATE: 05/12/97 RUN NUMBER: 910.00
		BUSINESS ACTIVIT	Y REPORTED IN	APRIL, 1997		
LOCATI	ION : 29-409	SAN YSIDRO				
SIC CODE			NO. TAX Returns	TOTAL REPORTED GROSS RECEIPTS	TAXABLE GROSS RECEIPTS	REPORTED TAX DUE
1620 1700 CONS	SPECIAL TRADE CON Tot. Contract con	STRUCTION	4	7,563	6,438	386.27
2900 MFG-	PETROLEUM REFININ TOT. MANUFACTURIN	G AND RELATED INDUSTRIES G				
48 10 4900 TCU-	ELECTRIC WATER AN	EGRAPH COMMUNICATIONS D SANITARY SERVICE UTILITIES ON, COMMUNICATIONS AND UTILITIES	8	16,057	13,925	835.52
5090 WHSL	MISCELLANEOUS WHO TOT. WHOLESALE TR	LESALERS ADE				
5300 5813 5990 RETL	GENERAL MERCHANDI: LIQUOR DISPENSERS MISCELLANEOUS RET TOT. RETAIL TRADE	SE, EXCEPT DEPARTMENT STORES - BY THE DRINK AILERS	5	171,958	74,850	4 404 00
6700	HOLDING AND OTHER	INVESTMENT COMPANIES	0	2,373-	942-	4,491.00
FIRE		JRANCE AND REAL ESTATE	õ	2,373-	942-	56.50- 56.50-
7800 8900 SERV	MOTION PICTURE THE MISCELLANEOUS SERV TOT. SERVICES	EATERS AND PRODUCTION VICES				
9393 GOVT	LOCAL GOVERNMENT - TOT. GOVERNMENT	- MUNICIPALITIES				
тот-	TOTAL FOR ALL INDU	JSTRIES IN THIS LOCATION	24	389,688	208,523	12,511.36
TEL-	INTERSTATE TELECOM	MUNICATIONS	5	619	608	25.85



TAXATION AND REVENUE DEPARTMENT STATE OF NEW MEXICO COMBINED REVENUE SYSTEM ANALYSIS OF GROSS RECEIPTS TAX BY STANDARD INDUSTRIAL CLASSIFICATION

PAGE 263 RUN DATE: 05/12/97 RUN NUMBER: 910.00

* MONTHLY * * EDITED *

LOCAT	ION : 29-504 CORRALES				
SIC CODE		NO. TAX RETURNS	TOTAL REPORTED GROSS RECEIPTS	TAXABLE GROSS RECEIPTS	REPORTED TAX DUE
0100 0700 AGRI	AGRICULTURAL PRODUCTION AGRICULTURAL SERVICES TOT. AGRICULTURE				
1500 1610 1700 CONS	GENERAL BUILDING CONTRACTORS HIGHWAY CONTRACTORS SPECIAL TRADE CONTRACTORS TOT. CONTRACT CONSTRUCTION	18 35	289,518 848,319	35,010 466,775	2,144.39 28,590.00
2400 2700 3200 3600 3900 MFG-	LUMBER, WOOD AND PAPER PRODUCTS PRINTING AND PUBLISHING STONE, CLAY, GLASS, AND CONCRETE PRODUCTS ELECTRICAL MACHINERY,EQUIPMENT AND SUPPLIES MISCELLANEOUS MANUFACTURING TOT. MANUFACTURING	10 16	55,984 73,495	26,693 33,034	1,634.95 2,023.36
4810 4900 4920 TCU-	TELEPHONE AND TELEGRAPH COMMUNICATIONS ELECTRIC WATER AND SANITARY SERVICE UTILITIES GAS UTILITIES TOT. TRANSPORTATION, COMMUNICATIONS AND UTILITIES	17	522,134	489,582	29,986.89
5090 5092 WHSL	MISCELLANEOUS WHOLESALERS PETROLEUM AND PETROLEUM PRODUCTS TOT. WHOLESALE TRADE				
5300 5400 5599	GENERAL MERCHANDISE, EXCEPT DEPARTMENT STORES RETAIL FOOD STORES	з	17,133	17,133	1,049.41
5600 5700	MISCELLANEOUS VEHICLE AND AUTO ACCESSORY DEALERS APPAREL AND ACCESSORY STORES FURNITURE, HOME FURNISHINGS AND APPLIANCE STORES	3	47,080	8,658	530.33
5800 5813	EATING AND DRINKING PLACES LIQUOR DISPENSERS - BY THE DRINK	3	149,695	146,291	8,960.34
5990 RETL	MISCELLANEOUS RETAILERS TOT. RETAIL TRADE	35 49	613,093 848,674	584,192 777,428	35,781.79 47,617.46
6000 6510 6700 FIRE	BANKS REAL EST. OPER-LESR-AGT., ETC., AND TITLE ABSTRACT HOLDING AND OTHER INVESTMENT COMPANIES TOT. FINANCE, INSURANCE AND REAL ESTATE	11	292,758	215,767	13,215.72
7000 7200 7300	HOTELS, MOTELS, TRAILER PARKS AND OTHER LODGING PERSONAL SERVICES MISCELLANEOUS BUSINESS SERVICES	5 21	8,982 249,565	8,982 139,574	550.12 8,548.92

* MONTHLY * * EDITED *

BUSINESS ACTIVITY REPORTED IN APRIL, 1997

LOCATION : 29-504 CORRALES

SIC CODE		NO. TAX RETURNS	TOTAL REPORTED GROSS RECEIPTS	TAXABLE GROSS RECEIPTS	REPORTED TAX DUE
7500 7600 7800 8010 8060	AUTOMOBILE RENTAL, REPAIR AND OTHER SERVICES MISCELLANEOUS REPAIR SERVICES MOTION PICTURE THEATERS AND PRODUCTION PHYSICIANS, DENTISTS AND OTHERS HOSPITALS AND OTHER HEALTH SERVICES	6 3 3 3 3	36,828 11,626 13,417 22,892	35,128 11,331 4,703 22,609	2,151.60 694.03 288.05 1,384.81
8100 8200 8900 8910 SERV	LEGAL SERVICES EDUCATIONAL SERVICES MISCELLANEOUS SERVICES ENGINEERING AND ARCHITECTURAL SERVICES TOT. SERVICES	3 25 76	11,793 109,972 541,412	11,519 64,253 361,263	705.52 3,935.51 22,127.34
тот-	TOTAL FOR ALL INDUSTRIES IN THIS LOCATION	216	3,233,968	2,402,414	147,147.93
TEL-	INTERSTATE TELECOMMUNICATIONS	14	42,134	42,081	1,788.43

TAXATION AND REVENUE DEPARTMENT STATE OF NEW MEXICO COMBINED REVENUE SYSTEM ANALYSIS OF GROSS RECEIPTS TAX BY STANDARD INDUSTRIAL CLASSIFICATION PAGE 265 RUN DATE: 05/12/97 RUN NUMBER: 910.00

* MONTHLY * * EDITED *

LOCAT	ION : 29-524 RIO RANCHO				
SIC CODE		NO. TAX RETURNS	TOTAL REPORTED GROSS RECEIPTS	TAXABLE GROSS RECEIPTS	REPORTED TAX DUE
0700 AGRI	AGRICULTURAL SERVICES Tot. Agriculture				
1500 1610 1620	GENERAL BUILDING CONTRACTORS HIGHWAY CONTRACTORS NON-BUILDING HEAVY CONTRACTORS, EXCEPT HIGHWAY	44	2,792,615	1,810,080	111,998.69
1700 CONS	SPECIAL TRADE CONTRACTORS TOT. CONTRACT CONSTRUCTION	62 109	1,838,774 4,801,804	439,836 2,352,540	27,214.92 145,563.44
2000 2400 2700 2900 3200	FOOD AND KINDRED PRODUCTS, EXCEPT MEAT PRODUCTS LUMBER, WOOD AND PAPER PRODUCTS PRINTING AND PUBLISHING PETROLEUM REFINING AND RELATED INDUSTRIES STONE, CLAY, GLASS, AND CONCRETE PRODUCTS	3 5	7,937 124,380	2,111 110,122	130.59 6,813.81
3500 3600 3670 3800	MACHINERY, EXCEPT ELECTRICAL ELECTRICAL MACHINERY, EQUIPMENT AND SUPPLIES ELECTRONIC COMPONENTS AND ACCESSORIES PROF., SCIENTIF., OPTIC., OTHER PRECIS. INSTRUMTS.	3	201,905	79,410-	4,913.51-
3900 MFG-	MISCELLANEOUS MANUFACTURING TOT. MANUFACTURING	16 35	1,820,549 3,265,873	329,442 1,083,314	20,384.24 67,030.04
4100 4200 4810 4900 4920 TCU-	LOCAL AND HIGHWAY PASSENGER TRANSPORTATION MOTOR FREIGHT TRANS., WAREHOUSING, TRANS. SERVICES TELEPHONE AND TELEGRAPH COMMUNICATIONS ELECTRIC WATER AND SANITARY SERVICE UTILITIES GAS UTILITIES TOT. TRANSPORTATION, COMMUNICATIONS AND UTILITIES				
5010 5020 5040	MOTOR VEHICLES AND AUTOMOTIVE EQUIPMENT DRUGS, CHEMICALS AND ALLIED PRODUCTS GROCERIES AND RELATED PRODUCTS	4	224,304	98,174	6,074.50
5070	HARDWARE, PLUMBING AND HEATING EQUIP. AND SUPPLIES	3	309,970	14,636	905.59
5080	MACHINERY, EQUIPMENT AND SUPPLIES	3	45,955	45,358	2,806.52
5090 5092	MISCELLANEOUS WHOLESALERS PETROLEUM AND PETROLEUM PRODUCTS	36	652,512	94,304	5,835.08
WHSL	TOT. WHOLESALE TRADE	51	1,306,451	307,098	19,001.67
5200 5251	BUILDING MATERIALS HARDWARE STORES	3	172,963	46,013	2,847.03
5300 5310	GENERAL MERCHANDISE, EXCEPT DEPARTMENT STORES DEPARTMENT STORES	4	72,347	72,256	4,470.82
5400 5540	RETAIL FOOD STORES GASOLINE SERVICE STATIONS	11 3	4,288,504 119,467	4,059,671 115,836	251,192.15 7,167.38

PAGE 266 RUN DATE: 05/12/97 RUN NUMBER: 910.00

- * MONTHLY *
- * EDITED *

BUSINESS ACTIVITY REPORTED IN APRIL, 1997

LOCATION : 29-524 RIO RANCHO

SIC CODE		NO. TAX RETURNS	TOTAL REPORTED GROSS RECEIPTS	TAXABLE GROSS RECEIPTS	REPORTED TAX DUE
5599 5600	MISCELLANEOUS VEHICLE AND AUTO ACCESSORY DEALERS APPAREL AND ACCESSORY STORES	4	337,641	300,811	18,612.69
5700	FURNITURE, HOME FURNISHINGS AND APPLIANCE STORES	3	59,027	57,851	3,579.55
5800	EATING AND DRINKING PLACES	24	1,170,710	1,162,992	71,960.11
5813	LIQUOR DISPENSERS - BY THE DRINK	24	383,490	381,635	23,613.69
5910	DRUG AND PROPRIETARY STORES	3	5,372,751		
5920	PACKAGE LIQUOR STORES	3	5,372,751	1,266,913	78,390.27
5920	MISCELLANEOUS RETAILERS	103	70 070 000	0.000.055	177 040 54
			70,978,222	2,866,255	177,349.51
RETL	TOT. RETAIL TRADE	171	84,240,085	11,566,776	715,694.20
6000 6200	BANKS SECUTY. AND COMDTY. BROKERS, DELRS., EXCGS., SERV.	7	165,617	123,754	7,657.29
6300	INSURANCE AGENTS, CARRIERS, BROKERS AND SERVICES	3	116,131	18,560	1,148.42
6510	REAL EST. OPER-LESR-AGT., ETC., AND TITLE ABSTRACT	24	398,593	342,571	21, 196.58
6550	REAL ESTATE SUBDIVIDERS AND DEVELOPERS		,		_,,
6700	HOLDING AND OTHER INVESTMENT COMPANIES				
FIRE	TOT. FINANCE, INSURANCE AND REAL ESTATE	38	3,866,487	3,655,765	226,200.48
7000	HOTELS, MOTELS, TRAILER PARKS AND OTHER LODGING	7	217.520	217,520	13,459.06
7200	PERSONAL SERVICES	99	392,912	381,501	23,605.45
7300	MISCELLANEOUS BUSINESS SERVICES	75	4,378,165	1,969,226	121,845.85
7391	COMMERCIAL RESEARCH AND DEVELOPMENT LABORATORIES	75	4,378,183	1, 363, 226	121,845.85
7500	AUTOMOBILE RENTAL, REPAIR AND OTHER SERVICES	16	118,749	98,366	6,086.44
7600	MISCELLANEOUS REPAIR SERVICES	17	183,387	70,692	4,374.08
7800	MOTION PICTURE THEATERS AND PRODUCTION		100,007	70,032	4,374.08
7900	AMUSEMENT AND RECREATION SERVICES	4	126,963	126,963	7,855.81
8010	PHYSICIANS, DENTISTS AND OTHERS	20	327,291		
8060	HOSPITALS AND OTHER HEALTH SERVICES	20		323,291	20,003.64
			133,242	83,157	5,145.33
8100	LEGAL SERVICES	7	93,094	93,094	5,760.20
8200	EDUCATIONAL SERVICES	10	52,453	52,453	3,245.56
8600	NONPROFIT MEMBERSHIP ORGANIZATIONS	5	81,693	11,860	733.82
8900	MISCELLANEOUS SERVICES	117	1,687,429	1,041,808	64,461.91
8910	ENGINEERING AND ARCHITECTURAL SERVICES	5	82,334	82,334	5,094.41
SERV	TOT. SERVICES	391	7,919,424	4,571,757	282,877.62
9999	NONCLASSIFIABLE ESTABLISHMENTS - (SERVICES)				
3333	MOMOLWOOTLINDLE ESTADITOLIMENTS - (SEKATCES)				
тот-	TOTAL FOR ALL INDUSTRIES IN THIS LOCATION	822	111,719,694	29,468,677	1,823,374.56
TEL-	INTERSTATE TELECOMMUNICATIONS	15	247,345	247,138	10,503.33



TAXATION AND REVENUE DEPARTMENT STATE OF NEW MEXICO COMBINED REVENUE SYSTEM ANALYSIS OF GROSS RECEIPTS TAX BY STANDARD INDUSTRIAL CLASSIFICATION

PAGE 267 RUN DATE: 05/12/97 RUN NUMBER: 910.00

* MONTHLY * * EDITED *

LOCATION		29-029	PMDP	SANDOVAL	CNITY	
LOCATION	•	23 023	RMUR	SANDUVAL	CINIT	

SIC CODE		ND. TAX RETURNS	TOTAL REPORTED GROSS RECEIPTS	TAXABLE GROSS RECEIPTS	REPORTED TAX DUE
0700 0800 AGRI	AGRICULTURAL SERVICES FORESTRY AND FISHERIES TOT. AGRICULTURE				
1389 MINE	OIL AND GAS FIELD SERVICES, EXCEPT DRILLING TOT. MINING	4 4	52- 52-	52- 52-	2.92- 2.92-
1500 1610 1620	GENERAL BUILDING CONTRACTORS HIGHWAY CONTRACTORS NON-BUILDING HEAVY CONTRACTORS, EXCEPT HIGHWAY	55	14,943,911	9,902,890	557,037.62
1700 CONS	SPECIAL TRADE CONTRACTORS TOT. CONTRACT CONSTRUCTION	53 112	4,186,269 19,713,113	2,152,245 12,638,068	121,063.82 710,891.37
2300 2400 2900	APPAREL AND TEXTILE MILL PRODUCTS LUMBER, WOOD AND PAPER PRODUCTS PETROLEUM REFINING AND RELATED INDUSTRIES				
3200 3400 3600	STONE, CLAY, GLASS, AND CONCRETE PRODUCTS PRIMARY METAL INDUST., FABRICATED METAL PRODUCTS ELECTRICAL MACHINERY,EQUIPMENT AND SUPPLIES	3	21,539	20,637	1,160.84
3900 MFG-	MISCELLANEOUS MANUFACTURING TOT. MANUFACTURING	6 16	2,154,397 2,300,073	101,652 185,617	5,717.93 10,440.93
4100 4810 4830	LOCAL AND HIGHWAY PASSENGER TRANSPORTATION TELEPHONE AND TELEGRAPH COMMUNICATIONS RADIO AND TELEVISION BROADCASTING	24	328,801	325,072	18,285.14
4900 4920	ELECTRIC WATER AND SANITARY SERVICE UTILITIES GAS UTILITIES	7	692,143	547,763	30,811.67
TCU-	TOT. TRANSPORTATION, COMMUNICATIONS AND UTILITIES	37	1,252,099	1,059,492	59,596.25
5020 5040	DRUGS, CHEMICALS AND ALLIED PRODUCTS GROCERIES AND RELATED PRODUCTS				
5090 5092	MISCELLANEOUS WHOLESALERS PETROLEUM AND PETROLEUM PRODUCTS	15	1,232,041	786,513	44,241.36
WHSL	TOT. WHOLESALE TRADE	21	1,295,545	819,927	46,120.90
5200 5300 5310	BUILDING MATERIALS GENERAL MERCHANDISE, EXCEPT DEPARTMENT STORES DEPARTMENT STORES	6	27,638	25,722	1,446.84
5400 5540	RETAIL FOOD STORES GASOLINE SERVICE STATIONS	3	84,127	69,040	3,883.48
5600 5700 5800 5813	APPAREL AND ACCESSORY STORES FURNITURE, HOME FURNISHINGS AND APPLIANCE STORES EATING AND DRINKING PLACES LIQUOR DISPENSERS - BY THE DRINK	9 3 5 3	494,174 261,223 115,383	493,496 64,677 115,383	27,759.15 3,638.10 6,490.27
		3	32,110	32,110	1,806.16

PAGE 268 RUN DATE: 05/12/97 RUN NUMBER: 910.00

- * MONTHLY * * EDITED *

BUSINESS ACTIVITY REPORTED IN APRIL, 1997

LOCATION : 29-029 RMDR SANDOVAL CNTY

SIC CODE		NO. TAX RETURNS	TOTAL REPORTED GROSS RECEIPTS	TAXABLE GROSS RECEIPTS	REPORTED TAX DUE
5990 RETL	MISCELLANEOUS RETAILERS TOT. RETAIL TRADE	47 79	656,547 1,676,365	636,217 1,440,060	35,787.25 81,003.40
6000 6100 6200 6510 6550 FIRE	BANKS CREDIT AGENCIES, EXCEPT BANKS AND S-AND-L ASSOC. SECUTY. AND COMDTY. BROKERS, DELRS., EXCGS., SERV. REAL EST. OPER-LESR-AGT., ETC., AND TITLE ABSTRACT REAL ESTATE SUBDIVIDERS AND DEVELOPERS TOT. FINANCE, INSURANCE AND REAL ESTATE	16 22	540,024 601,240	529,108 585,941	29,762.29 32,959.15
7000 7200 7500 7500 8010 8060 8100 8200 8900 8900 8910 SERV	HOTELS, MOTELS, TRAILER PARKS AND OTHER LODGING PERSONAL SERVICES MISCELLANEOUS BUSINESS SERVICES AUTOMOBILE RENTAL, REPAIR AND OTHER SERVICES MISCELLANEOUS REPAIR SERVICES PHYSICIANS, DENTISTS AND OTHERS HOSPITALS AND OTHER HEALTH SERVICES LEGAL SERVICES EDUCATIONAL SERVICES MISCELLANEOUS SERVICES ENGINEERING AND ARCHITECTURAL SERVICES TOT. SERVICES	15 32 7 4 3 51 3 120	24,022 605,683 21,263 72,361 14,131 1,750,926 17,947 2,539,179	22,868 546,430 13,995 39,339 3,284 931,106 17,947 1,590,182	1,286.35 30,736.69 787.24 2,212.81 184.71 52,374.74 1,009.49 89,447.79
9100 GOVT	FEDERAL GOVERNMENT - ALL OTHER TOT. GOVERNMENT				
9999	NONCLASSIFIABLE ESTABLISHMENTS - (SERVICES)				
тот-	TOTAL FOR ALL INDUSTRIES IN THIS LOCATION	416	29,410,234	18,337,096	1,031,461.56
TEL-	INTERSTATE TELECOMMUNICATIONS	22	80,331	80,272	3,411.56

* MONTHLY *

* EDITED *

BUSINESS ACTIVITY REPORTED IN APRIL, 1997

TAXATION AND REVENUE DEPARTMENT

STATE OF NEW MEXICO

COMBINED REVENUE SYSTEM

ANALYSIS OF GROSS RECEIPTS TAX BY STANDARD INDUSTRIAL CLASSIFICATION

LOCATION : 16-121 FARMINGTON

SIC CODE		NO. TAX RETURNS	TOTAL REPORTED GROSS RECEIPTS	TAXABLE GROSS RECEIPTS	REPORTED TAX DUE
0700 AGRI	AGRICULTURAL SERVICES TOT. AGRICULTURE				
1381 1389 MINE	OIL AND GAS WELL DRILLING OIL AND GAS FIELD SERVICES, EXCEPT DRILLING TOT. MINING	4 35 39	69,983 4,362,341 4,432,324	52,204 3,693,587 3,745,791	3,099.64 219,306.72 222,406.36
1500 1620 1700 CONS	GENERAL BUILDING CONTRACTORS NON-BUILDING HEAVY CONTRACTORS, EXCEPT HIGHWAY SPECIAL TRADE CONTRACTORS TOT. CONTRACT CONSTRUCTION	65 6 73 144	2,632,511 261,109 2,220,889 5,114,509	1,975,044 230,526 1,029,285 3,234,855	117,268.32 13,687.48 61,113.78 192,069.58
2000 2400 2700 2800	FOOD AND KINDRED PRODUCTS, EXCEPT MEAT PRODUCTS LUMBER, WOOD AND PAPER PRODUCTS PRINTING AND PUBLISHING CHEMICALS AND ALLIED PRODUCTS	4 5	32,478 503,283	19,905 400,975	1,181.84 23,807.87
2900 3200 3400 3500 3600 3700	PETROLEUM REFINING AND RELATED INDUSTRIES STONE, CLAY, GLASS, AND CONCRETE PRODUCTS PRIMARY METAL INDUST., FABRICATED METAL PRODUCTS MACHINERY, EXCEPT ELECTRICAL ELECTRICAL MACHINERY, EQUIPMENT AND SUPPLIES TRANSPORTATION EQUIPMENT	5 4 3	1,245,152 236,597 28,554	1,003,743 118,882 20,072	59,597.24 7,058.61 1,191.77
3900 MFG-	MISCELLANEOUS MANUFACTURING TOT. MANUFACTURING	17 46	500,142 3,657,322	78,237 2,003,835	4,645.34 118,977.70
4 100 4200 4500	LOCAL AND HIGHWAY PASSENGER TRANSPORTATION MOTOR FREIGHT TRANS., WAREHOUSING, TRANS. SERVICES AIR TRANSPORTATION	16	262,174	115,923	6,882.90
4810 4830 4900 4920	TELEPHONE AND TELEGRAPH COMMUNICATIONS RADIO AND TELEVISION BROADCASTING ELECTRIC WATER AND SANITARY SERVICE UTILITIES GAS UTILITIES	34	1,490,607	1,490,070	88,460.09
TCU-	TOT. TRANSPORTATION, COMMUNICATIONS AND UTILITIES	57	3,577,057	2,964,384	175,997.46
5010 5020 5040 5060 5070 5080 5090 5092 WHSL	MOTOR VEHICLES AND AUTOMOTIVE EQUIPMENT DRUGS, CHEMICALS AND ALLIED PRODUCTS GROCERIES AND RELATED PRODUCTS ELECTRICAL GOODS AND HOUSEHOLD APPLIANCES HARDWARE, PLUMBING AND HEATING EQUIP. AND SUPPLIES MACHINERY, EQUIPMENT AND SUPPLIES MISCELLANEOUS WHOLESALERS PETROLEUM AND PETROLEUM PRODUCTS TOT. WHOLESALE TRADE	5 6 11 3 8 24 62 4 123	500,821 174,700 526,008 1,548,175 946,156 4,069,786 1,885,218 1,603,341 11,254,206	264,303 128,000 59,722 284,000 333,829 2,933,847 965,973 525,234 5,494,908	15,692.99 7,600.01 3,546.00 16,862.49 19,821.08 174,197.18 57,630.58 31,185.74 326,536.07

٠



PAGE 269 RUN DATE: 05/12/97 RUN NUMBER: 910.00

* MONTHLY * * EDITED *

BUSINESS ACTIVITY REPORTED IN APRIL, 1997

LOCATION : 16-121 FARMINGTON

SIC CODE		NO. TAX RETURNS	TOTAL REPORTED GROSS RECEIPTS	TAXABLE GROSS RECEIPTS	REPORTED TAX DUE
5200	BUILDING MATERIALS	8	2,337,081	1,014,482	60,234.90
5251	HARDWARE STORES	7	536,828	301,248	17,886.61
5300	GENERAL MERCHANDISE, EXCEPT DEPARTMENT STORES	9	449,844	342,528	20,337.60
5310	DEPARTMENT STORES	7	4,611,488	4,509,371	267,743.93
5400	RETAIL FOOD STORES	24	7,953,865	6,815,130	404,648.37
5510	MOTOR VEHICLE DEALERS	9	1,421,984	688,592	40,885.15
5540	GASOLINE SERVICE STATIONS	6	222,354	132,262	7,853.05
5592	MOBILE HOME DEALERS	7	2,050,574	1,009,094	59,914.95
5599	MISCELLANEOUS VEHICLE AND AUTO ACCESSORY DEALERS	11	1,870,933	1,541,291	91,514.13
5600	APPAREL AND ACCESSORY STORES	38	1,550,447	1,527,573	90,699.66
5700	FURNITURE, HOME FURNISHINGS AND APPLIANCE STORES	19	779,861	719,552	42,723.40
5800	EATING AND DRINKING PLACES	41	2,572,528	2,503,602	148,651.41
5813	LIQUOR DISPENSERS - BY THE DRINK	6	645,210	645,210	38,309.36
5910	DRUG AND PROPRIETARY STORES	3	1,190,095	916,230	54,401.13
5990	MISCELLANEOUS RETAILERS	253	17,868,240	15,663,909	930,032.48
RETL	TOT. RETAIL TRADE	448	46,061,332	38,330,075	2,275,836.13
6000	BANKS	5	392,422	281,863	16,735.64
6100	CREDIT AGENCIES, EXCEPT BANKS AND S-AND-L ASSOC.				
6120	SAVINGS AND LOAN ASSOCIATIONS			54 405	4 400 40
6200	SECUTY. AND COMDTY. BROKERS, DELRS., EXCGS., SERV.	4		74,495	4,423.13
6300	INSURANCE AGENTS, CARRIERS, BROKERS AND SERVICES	3	20,389	20,389	1,210.57
6510 6550	REAL EST. OPER-LESR-AGT., ETC., AND TITLE ABSTRACT REAL ESTATE SUBDIVIDERS AND DEVELOPERS	33	2,689,889	321,323	19,078.54
6700	HOLDING AND OTHER INVESTMENT COMPANIES			4 007 500	70 404 60
FIRE	TOT. FINANCE, INSURANCE AND REAL ESTATE	49	3,752,081	1,237,586	73,481.69
7000	HOTELS, MOTELS, TRAILER PARKS AND OTHER LODGING	21	743,398	739,212	43,890.69
7200	PERSONAL SERVICES	96	627,535	621,541	36,902.30
7300	MISCELLANEOUS BUSINESS SERVICES	93	3,619,083	2,674,566	158,802.30
7500	AUTOMOBILE RENTAL, REPAIR AND OTHER SERVICES	31	2,683,586	544,301	32,317.84
7600	MISCELLANEOUS REPAIR SERVICES	42	2,202,105	944,164	56,059.72
7800	MOTION PICTURE THEATERS AND PRODUCTION				,
7900	AMUSEMENT AND RECREATION SERVICES	19	99,679	99,679	5,918.44
8010	PHYSICIANS, DENTISTS AND OTHERS	61	2,233,257	2,210,010	131,219.35
8060	HOSPITALS AND OTHER HEALTH SERVICES	20	1,803,344	1,670,752	99,200.87
8100	LEGAL SERVICES	26	515,922	509,562	30,255.24
8200	EDUCATIONAL SERVICES	12	270,748	269,716	16,014.40
8900	MISCELLANEOUS SERVICES	158	2,880,259	2,419,458	143,655.34
8910	ENGINEERING AND ARCHITECTURAL SERVICES				
SERV	TOT. SERVICES	590	18,126,651	13,150,693	780,820.70

9393 LOCAL GOVERNMENT - MUNICIPALITIES

GOVT TOT. GOVERNMENT

TAXATION AND REVENUE DEPARTMENT STATE OF NEW MEXICO COMBINED REVENUE SYSTEM ANALYSIS OF GROSS RECEIPTS TAX BY STANDARD INDUSTRIAL CLASSIFICATION

PAGE 271 RUN DATE: 05/12/97 RUN NUMBER: 910.00

* MONTHLY * * EDITED *

BUSINESS ACTIVITY REPORTED IN APRIL, 1997

LOCAT	ION : 16-121 FARMINGTON				
SIC CODE		NO. TAX RETURNS	TOTAL REPORTED GROSS RECEIPTS	TAXABLE GROSS RECEIPTS	REPORTED TAX DUE
9999	NONCLASSIFIABLE ESTABLISHMENTS - (SERVICES)	3	5,398	4,659	276.65
тот-	TOTAL FOR ALL INDUSTRIES IN THIS LOCATION	1,503	97,794,036	71,632,449	4,253,426.01
TEL-	INTERSTATE TELECOMMUNICATIONS	27	429,076	428,548	18,213.28

REPORT	NO.	080	

PAGE 272 RUN DATE: 05/12/97 RUN NUMBER: 910.00

* MONTHLY * * EDITED *

BUSINESS ACTIVITY REPORTED IN APRIL, 1997

AZTEC LOCATION : 16-218

SIC CODE		NO. TAX RETURNS	TOTAL REPORTED GROSS RECEIPTS	TAXABLE GROSS RECEIPTS	REPORTED TAX DUE
1389 MINE	OIL AND GAS FIELD SERVICES, EXCEPT DRILLING TOT. MINING				
1500 1700 CONS	GENERAL BUILDING CONTRACTORS SPECIAL TRADE CONTRACTORS TOT. CONTRACT CONSTRUCTION	11 15 26	124,990 210,957 335,946	105,254 194,584 299,838	6,446.83 11,918.27 18,365.10
2000 2700 2900 3400 3600 3700 3900 MFG-	FOOD AND KINDRED PRODUCTS, EXCEPT MEAT PRODUCTS PRINTING AND PUBLISHING PETROLEUM REFINING AND RELATED INDUSTRIES PRIMARY METAL INDUST., FABRICATED METAL PRODUCTS ELECTRICAL MACHINERY,EQUIPMENT AND SUPPLIES TRANSPORTATION EQUIPMENT MISCELLANEOUS MANUFACTURING TOT. MANUFACTURING	12	373,762	172,313	10,554.20
4200 4810 4920 TCU-	MOTOR FREIGHT TRANS., WAREHOUSING, TRANS. SERVICES TELEPHONE AND TELEGRAPH COMMUNICATIONS GAS UTILITIES TOT. TRANSPORTATION, COMMUNICATIONS AND UTILITIES	28 31	135,201 354,833	135,147 283,763	8,274.50 17,377.24
5020 5040 5060 5080	DRUGS, CHEMICALS AND ALLIED PRODUCTS GROCERIES AND RELATED PRODUCTS ELECTRICAL GOODS AND HOUSEHOLD APPLIANCES MACHINERY, EQUIPMENT AND SUPPLIES				
5090 5092 WHSL	MISCELLANEOUS WHOLESALERS PETROLEUM AND PETROLEUM PRODUCTS TOT. WHOLESALE TRADE	8 14	18,999 918,716	1,497 857,293	91.71 52,509.22
5200	BUILDING MATERIALS	14	316,716	657,295	52,505.22
5251 5300	HARDWARE STORES GENERAL MERCHANDISE, EXCEPT DEPARTMENT STORES	5	33,121	33,061	2,025.00
5310 5400 5599 5600	DEPARTMENT STORES RETAIL FOOD STORES MISCELLANEOUS VEHICLE AND AUTO ACCESSORY DEALERS APPAREL AND ACCESSORY STORES	Э	1,295,139	1,278,893	78,332.16
5700	FURNITURE, HOME FURNISHINGS AND APPLIANCE STORES	6	32,989	32,989	2,020.60
5800 5813 5910	EATING AND DRINKING PLACES LIQUOR DISPENSERS - BY THE DRINK DRUG AND PROPRIETARY STORES	8 7	291,217 50,496	227,901 50,496	13,958.95 3,092.88
5990	MISCELLANEOUS RETAILERS	38	257,782	165,970	10,165.64
RETL	TOT. RETAIL TRADE	75	2,337,854	2,010,141	123,121.10

REPORT NO. 080	STAT	AND REVENUE DEP TE OF NEW MEXIC JED REVENUE SYS	0		PAGE 273 RUN DATE: 05/12/97 RUN NUMBER: 910.00
* MONTHLY * * EDITED *	ANALYSIS OF GROSS RECEIPTS TA			ICATION	KON NOMBER. 310.00
	BUSINESS ACTIVITY	REPORTED IN	APRIL, 1997		
LOCATION : 16-	218 AZTEC				
SIC CODE		NO. TAX Returns	TOTAL REPORTED GROSS RECEIPTS	TAXABLE GROSS RECEIPTS	REPORTED TAX DUE
6200 SECUTY. 6300 INSURAN 6510 REAL ES	AGENCIES, EXCEPT BANKS AND S-AND-L ASSOC. AND COMDTY. BROKERS, DELRS., EXCGS., SERV. ICE AGENTS, CARRIERS, BROKERS AND SERVICES IT. OPER-LESR-AGT., ETC., AND TITLE ABSTRACT NANCE, INSURANCE AND REAL ESTATE				
7200 PERSONA 7300 MISCELL	MOTELS, TRAILER PARKS AND OTHER LODGING L SERVICES ANEOUS BUSINESS SERVICES ILE RENTAL REPAID AND OTHER SERVICES	3 14 11	24,056 58,796 30,796	24,056 58,796 30,690	1,473.43 3,601.27 1,879.74

7300 7500 7600 7900 8010 8060 8600 8900 SERV	MISCELLANEOUS BUSINESS SERVICES AUTOMOBILE RENTAL, REPAIR AND OTHER SERVICES MISCELLANEOUS REPAIR SERVICES AMUSEMENT AND RECREATION SERVICES PHYSICIANS, DENTISTS AND OTHERS HOSPITALS AND OTHER HEALTH SERVICES NONPROFIT MEMBERSHIP ORGANIZATIONS MISCELLANEOUS SERVICES TOT. SERVICES	14 11 5 8 3 5 24 76	58,796 30,796 146,858 45,253 11,734 94,244 178,338 599,472	58,796 30,690 128,188 36,236 11,734 94,244 151,608 544,950	3,601.27 1,879.74 7,851.51 2,219.46 718.71 5,772.42 9,286.00 33,378.20
тот-	TOTAL FOR ALL INDUSTRIES IN THIS LOCATION	243	5,061,744	4,225,750	258,823.92
TEL-	INTERSTATE TELECOMMUNICATIONS	21	132,715	132,651	5,637.69

REPORT	NO.	080

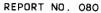
PAGE 274 RUN DATE: 05/12/97 RUN NUMBER: 910.00

* MONTHLY * * EDITED *

BUSINESS ACTIVITY REPORTED IN APRIL, 1997

LOCATION : 16-312 BLOOMFIELD

SIC CODE		NO. TAX RETURNS	TOTAL REPORTED GROSS RECEIPTS	TAXABLE GROSS RECEIPTS	REPORTED TAX DUE
1389 MINE	OIL AND GAS FIELD SERVICES, EXCEPT DRILLING TOT. MINING				
1500 1700 CDNS	GENERAL BUILDING CONTRACTORS SPECIAL TRADE CONTRACTORS TOT. CONTRACT CONSTRUCTION	8 13 21	24,439 115,614 140,053	15,445 106,985 122,430	926.70 6,419.13 7,345.83
2000 2300 2700 2900 3600 3900 MFG-	FOOD AND KINDRED PRODUCTS, EXCEPT MEAT PRODUCTS APPAREL AND TEXTILE MILL PRODUCTS PRINTING AND PUBLISHING PETROLEUM REFINING AND RELATED INDUSTRIES ELECTRICAL MACHINERY,EQUIPMENT AND SUPPLIES MISCELLANEOUS MANUFACTURING TOT. MANUFACTURING	5 13	54,976 257,510	54,341 132,042	3,260.43 7,922.54
4200 4810 4920 TCU-	MOTOR FREIGHT TRANS., WAREHOUSING, TRANS. SERVICES TELEPHONE AND TELEGRAPH COMMUNICATIONS GAS UTILITIES TOT. TRANSPORTATION, COMMUNICATIONS AND UTILITIES	13 18	100,766 238,522	100,699 211,194	6,041.93 12,568.83
5020 5040 5080 5090	DRUGS, CHEMICALS AND ALLIED PRODUCTS GROCERIES AND RELATED PRODUCTS MACHINERY, EQUIPMENT AND SUPPLIES MISCELLANEOUS WHOLESALERS	0 15	150,613- 14,436	0 2,514	0.00 150.83
5092 WHSL	PETROLEUM AND PETROLEUM PRODUCTS TOT. WHOLESALE TRADE	18	44,021-	94,670	5,680.20
5200 5300	BUILDING MATERIALS GENERAL MERCHANDISE, EXCEPT DEPARTMENT STORES	5	227,891	227,377	13,642.60
5310 5400	DEPARTMENT STORES RETAIL FOOD STORES	7	958,158	886,768	53,206.08
5592 5599	MOBILE HOME DEALERS MISCELLANEOUS VEHICLE AND AUTO ACCESSORY DEALERS	3	96,072	91,544	5,492.66
5600 5800 5910	APPAREL AND ACCESSORY STORES EATING AND DRINKING PLACES DRUG AND PROPRIETARY STORES	8	258,763	258,763	15,525.78
5990 RETL	MISCELLANEOUS RETAILERS TOT. RETAIL TRADE	30 59	266,604 2,411,681	199,605 2,187,918	11,976.30 131,275.06
6000 6300 6510 FIRE	BANKS INSURANCE AGENTS, CARRIERS, BROKERS AND SERVICES REAL EST. OPER-LESR-AGT., ETC., AND TITLE ABSTRACT TOT. FINANCE, INSURANCE AND REAL ESTATE	4	18,825	13,349	800.95



PAGE 275 RUN DATE: 05/12/97 RUN NUMBER: 910.00

* EDITED *

BUSINESS ACTIVITY REPORTED IN APRIL, 1997

LOCATION : 16-312 BLOOMFIELD

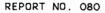
SIC CODE		NO. TAX RETURNS	TOTAL REPORTED GROSS RECEIPTS	TAXABLE GROSS RECEIPTS	REPORTED TAX DUE
7000 7200 7500 7500 7600 7900 8010 8060 8900 8910 SERV	HOTELS, MOTELS, TRAILER PARKS AND OTHER LODGING PERSONAL SERVICES MISCELLANEOUS BUSINESS SERVICES AUTOMOBILE RENTAL, REPAIR AND OTHER SERVICES MISCELLANEOUS REPAIR SERVICES AMUSEMENT AND RECREATION SERVICES PHYSICIANS, DENTISTS AND OTHERS HOSPITALS AND OTHER HEALTH SERVICES MISCELLANEOUS SERVICES ENGINEERING AND ARCHITECTURAL SERVICES TOT. SERVICES	12 7 4 6 4 3 22 3 64	27,556 18,947 60,494 162,167 88,228 388,664 369,600 24,044 1,167,641	27,556 18,947 58,740 32,056 88,156 362,302 368,808 22,285 1,006,791	1,653.35 1,136.82 3,524.42 1,923.34 5,289.36 21,738.11 22,128.53 1,337.07 60,407.51
9393 GOVT	LOCAL GOVERNMENT - MUNICIPALITIES TOT. GOVERNMENT				
тот-	TOTAL FOR ALL INDUSTRIES IN THIS LOCATION	201	4,395,542	3,925,909	235,451.81
TEL-	INTERSTATE TELECOMMUNICATIONS	15	45,377	45,341	1,927.00

PAGE 276 RUN DATE: 05/12/97 RUN NUMBER: 910.00

* MONTHLY * * EDITED *

LOCATION		16-016	RMDR	SAN	JUAN	CNTY	
LOCATION	•	10 010	RINDR	JAN	UUAN		

SIC CODE		NO. TAX RETURNS	TOTAL REPORTED GROSS RECEIPTS	TAXABLE GROSS RECEIPTS	REPORTED TAX DUE
0100 0700 AGRI	AGRICULTURAL PRODUCTION AGRICULTURAL SERVICES TOT. AGRICULTURE	3	35,700	31,440	1,768.48
1200 1310	COAL CRUDE PETROL., NATURAL GAS, NATURAL GAS LIQUIDS				
1381 1389 MINE	OIL AND GAS WELL DRILLING OIL AND GAS FIELD SERVICES, EXCEPT DRILLING TOT. MINING	34 38	6,389,061 40,705,674	5,652,634 39,374,717	317,960.68 2,214,827.86
1500 1610 1620	GENERAL BUILDING CONTRACTORS HIGHWAY CONTRACTORS NON-BUILDING HEAVY CONTRACTORS, EXCEPT HIGHWAY	38	2,426,799	1,882,122	105,869.33
1700 CONS	SPECIAL TRADE CONTRACTORS TOT. CONTRACT CONSTRUCTION	57 102	5,347,974 8,334,917	4,288,108 6,665,880	241,206.10 374,955.71
2000 2400 2700 2800	FOOD AND KINDRED PRODUCTS, EXCEPT MEAT PRODUCTS LUMBER, WOOD AND PAPER PRODUCTS PRINTING AND PUBLISHING CHEMICALS AND ALLIED PRODUCTS				
2900 3200	PETROLEUM REFINING AND RELATED INDUSTRIES STONE, CLAY, GLASS, AND CONCRETE PRODUCTS	3	1,696,975	770,448	43,337.69
3400 3670	PRIMARY METAL INDUST., FABRICATED METAL PRODUCTS ELECTRONIC COMPONENTS AND ACCESSORIES	4	12,986	12,951	728.50
3900	MISCELLANEOUS MANUFACTURING	7	192,864	133,106	7,487.21
MFG-	TOT. MANUFACTURING	22	2,257,047	1,047,607	58,927.91
4100 4200 4500	LOCAL AND HIGHWAY PASSENGER TRANSPORTATION MOTOR FREIGHT TRANS., WAREHOUSING, TRANS. SERVICES AIR TRANSPORTATION	19	1,688,508	859,576	48,351.14
4600	PIPELINE TRANSPORTATION				
4810	TELEPHONE AND TELEGRAPH COMMUNICATIONS	20	623,185	622,657	35,024.49
4900 4920	ELECTRIC WATER AND SANITARY SERVICE UTILITIES GAS UTILITIES	12	745,512	708,548	39,855.82
TCU-	TOT. TRANSPORTATION, COMMUNICATIONS AND UTILITIES	56	4,210,333	3,089,590	173,789.42
5020 5070	DRUGS, CHEMICALS AND ALLIED PRODUCTS HARDWARE, PLUMBING AND HEATING EQUIP. AND SUPPLIES	4	266,560	140,245	7,888.78
5080	MACHINERY, EQUIPMENT AND SUPPLIES	5	437,417	289,749	16,298.36
5090 5092	MISCELLANEOUS WHOLESALERS PETROLEUM AND PETROLEUM PRODUCTS	29	35,856,999	87,527	4,923.41
WHSL	TOT. WHOLESALE TRADE	43	36,648,173	604,512	34,003.80
5200	BUILDING MATERIALS	5	16,974-	85,436-	4,805.80-



PAGE 277 RUN DATE: 05/12/97 RUN NUMBER: 910.00

* EDITED *

BUSINESS ACTIVITY REPORTED IN APRIL, 1997

LOCATION : 16-016 RMDR SAN JUAN CNTY

SIC CODE		NO. TAX RETURNS	TOTAL REPORTED GROSS RECEIPTS	TAXABLE GROSS RECEIPTS	REPORTED TAX DUE
5251	HARDWARE STORES				
5300 5310	GENERAL MERCHANDISE, EXCEPT DEPARTMENT STORES DEPARTMENT STORES	6	212,438	129,531	7,286.14
5400	RETAIL FOOD STORES	19	1,312,847	274,824	15,458.87
5510 5540	MOTOR VEHICLE DEALERS GASOLINE SERVICE STATIONS	4	72,132	50,267	2,827.53
5592	MOBILE HOME DEALERS	4	77,524	71,303	4,010.81
5599	MISCELLANEOUS VEHICLE AND AUTO ACCESSORY DEALERS	3	196,466	148,074	8,329.18
5600 5700	APPAREL AND ACCESSORY STORES FURNITURE, HOME FURNISHINGS AND APPLIANCE STORES				
5800	EATING AND DRINKING PLACES	12	145,600	145,600	8,190.02
5813	LIQUOR DISPENSERS - BY THE DRINK	4	100, 128	100, 128	5,632.19
5990	MISCELLANEOUS RETAILERS	75	1,570,869	1,151,337	64.762.70
RETL	TOT. RETAIL TRADE	137	3,929,615	2,231,662	125,531.00
6000	BANKS				
6200	SECUTY. AND COMDTY. BROKERS, DELRS., EXCGS., SERV.				
6300	INSURANCE AGENTS, CARRIERS, BROKERS AND SERVICES				
6510	REAL EST. OPER-LESR-AGT., ETC., AND TITLE ABSTRACT	10	93,287	82,593	4,645.88
6550 FIRE	REAL ESTATE SUBDIVIDERS AND DEVELOPERS	4	3,818-	60,163-	3,384.14-
FIRE	TOT. FINANCE, INSURANCE AND REAL ESTATE	18	113,566	40,578	2,282.50
7000	HOTELS, MOTELS, TRAILER PARKS AND OTHER LODGING				
7200	PERSONAL SERVICES	14	78,436	67,209	3,780.52
7300	MISCELLANEOUS BUSINESS SERVICES	30	873,502	625, 102	35,161.98
7500 7600	AUTOMOBILE RENTAL, REPAIR AND OTHER SERVICES	17	217,062	98,791	5,557.02
7900	MISCELLANEOUS REPAIR SERVICES	34	588,516	459,967	25,873.14
8010	AMUSEMENT AND RECREATION SERVICES PHYSICIANS, DENTISTS AND OTHERS	11	38,863	38,051	2,140.38
8060	HOSPITALS AND OTHER HEALTH SERVICES	3	343,101	100.005	7 777 00
8600	NONPROFIT MEMBERSHIP ORGANIZATIONS	3	343,101	138,265	7,777.39
8900	MISCELLANEOUS SERVICES	89	3,040,914	2,273,760	127,899.06
8910	ENGINEERING AND ARCHITECTURAL SERVICES	7	186,927	166,357	9,357.61
SERV	TOT. SERVICES	210	5,417,139	3,916,052	220,278.05
9282	STATE GOVERNMENT - EDUCATIONAL INSTITUTIONS				
9393	LOCAL GOVERNMENT - MUNICIPALITIES				
GOVT	TOT. GOVERNMENT	14	1,985,210	1,633,267	91,871,22
					,
TOT					
TOT-	TOTAL FOR ALL INDUSTRIES IN THIS LOCATION	643	103,637,374	58,635,303	3,298,235.95
TEL-	INTERSTATE TELECOMMUNICATIONS	0.4	000 500	074 004	
	INTERSTATE TELECOMMUNICATIONS	24	283,533	271,384	11,533.83

PAGE 278 RUN DATE: 05/12/97 RUN NUMBER: 910.00

* MONTHLY * * EDITED *

	LOCATION	: 12-1:	22 LAS	VEGAS	CITY
--	----------	---------	--------	-------	------

SIC CODE		NO. TAX RETURNS	TOTAL REPORTED GROSS RECEIPTS	TAXABLE GROSS RECEIPTS	REPORTED TAX DUE
0700 0800 AGRI	AGRICULTURAL SERVICES FORESTRY AND FISHERIES TOT. AGRICULTURE				
1500 1610 1620	GENERAL BUILDING CONTRACTORS HIGHWAY CONTRACTORS NON-BUILDING HEAVY CONTRACTORS, EXCEPT HIGHWAY	19	255,991	248,998	15,873.64
1700 CONS	SPECIAL TRADE CONTRACTORS TOT. CONTRACT CONSTRUCTION	54 76	575,484 996,199	446,826 860,548	28,485.18 54,859.97
2000 2400 2800 3400 3600 3700 3900 MFG-	FOOD AND KINDRED PRODUCTS, EXCEPT MEAT PRODUCTS LUMBER, WOOD AND PAPER PRODUCTS PRINTING AND PUBLISHING CHEMICALS AND ALLIED PRODUCTS PRIMARY METAL INDUST., FABRICATED METAL PRODUCTS ELECTRICAL MACHINERY, EQUIPMENT AND SUPPLIES TRANSPORTATION EQUIPMENT MISCELLANEOUS MANUFACTURING TOT. MANUFACTURING	13 22	801,377 1,247,032	17,583 125,971	1,120.92 8,030.68
4100	LOCAL AND HIGHWAY PASSENGER TRANSPORTATION	3	15,888	15,888	1,012.84
4200 4810 4830 4900 TCU-	MOTOR FREIGHT TRANS., WAREHOUSING, TRANS. SERVICES TELEPHONE AND TELEGRAPH COMMUNICATIONS RADIO AND TELEVISION BROADCASTING ELECTRIC WATER AND SANITARY SERVICE UTILITIES TOT. TRANSPORTATION, COMMUNICATIONS AND UTILITIES	29 9 45	397,562 192,027	395,613 188,986	25,220.33 12,047.85
5020	DRUGS, CHEMICALS AND ALLIED PRODUCTS	45	1,675,977	1,354,846	86,371.39
5040 5070	GROCERIES AND RELATED PRODUCTS HARDWARE, PLUMBING AND HEATING EQUIP. AND SUPPLIES	12	809,923	24,809	1,581.59
5080 5090	MACHINERÝ, EQUIPMENT AND SUPPLIES MISCELLANEOUS WHOLESALERS	3 23	62,562 228,547	30,229 28,196	1,927.08 1,819.56
5092 WHSL	PETROLEUM AND PETROLEUM PRODUCTS Tot. Wholesale trade	44	1,274,433	178,458	11,398.80
5200 5251	BUILDING MATERIALS HARDWARE STORES				
5300 5310	GENERAL MERCHANDISE, EXCEPT DEPARTMENT STORES DEPARTMENT STORES	5	54,915	54,781	3,492.32
5400	RETAIL FOOD STORES	17	165,991 2,766,863	158,097 2,160,155	10,078.71 137,709.91
5510 5540 5592	MOTOR VEHICLE DEALERS GASOLINE SERVICE STATIONS MOBILE HOME DEALERS	9	334,269	177,814	11,335.65

TAXATION AND REVENUE DEPARTMENT STATE OF NEW MEXICO COMBINED REVENUE SYSTEM

PAGE 279 RUN DATE: 05/12/97 RUN NUMBER: 910.00

* MONTHLY *

ANALYSIS OF GROSS RECEIPTS TAX BY STANDARD INDUSTRIAL CLASSIFICATION

* EDITED *

BUSINESS ACTIVITY REPORTED IN APRIL, 1997

LOCATION : 12-122 LAS VEGAS CITY

SIC CODE		NO. TAX RETURNS	TOTAL REPORTED GROSS RECEIPTS	TAXABLE GROSS RECEIPTS	REPORTED TAX DUE
5599 5600 5700	MISCELLANEOUS VEHICLE AND AUTO ACCESSORY DEALERS APPAREL AND ACCESSORY STORES FURNITURE, HOME FURNISHINGS AND APPLIANCE STORES	54	151,379 57,691	116,407 57,691	7,420.94 3,677.83
5800	EATING AND DRINKING PLACES	8	217,726	213,399	13,604.21
5813	LIQUOR DISPENSERS - BY THE DRINK	31 8	677,964	561,043	35,766.51
5910 5920	DRUG AND PROPRIETARY STORES PACKAGE LIQUOR STORES	8	266,779	266,779	17,007.18
5990	MISCELLANEOUS RETAILERS	75	3,013,329	2,679,401	170,811.82
RETL	TOT. RETAIL TRADE	176	9,074,289	7,496,475	477,900.35
			0,011,200	1,400,475	477,300.33
6000	BANKS	3	121,850	76,428	4,872.26
6100 6200	CREDIT AGENCIES, EXCEPT BANKS AND S-AND-L ASSOC. SECUTY. AND COMDTY. BROKERS, DELRS., EXCGS., SERV.		,	,	4,072.20
6300	INSURANCE AGENTS, CARRIERS, BROKERS AND SERVICES	4	43,311	9,369	597.28
6510 6700	REAL EST. OPER-LESR-AGT., ÉTC., AND TITLE ABSTRACT HOLDING AND OTHER INVESTMENT COMPANIES	6	28,646	13,546	863.60
FIRE	TOT. FINANCE, INSURANCE AND REAL ESTATE	17	515,245	375,860	23,961.13
7000	HOTELS, MOTELS, TRAILER PARKS AND OTHER LODGING	15	192,952	190,145	12,121.79
7200	PERSONAL SERVICES	36	177,459	162,674	10,370.48
7300	MISCELLANEOUS BUSINESS SERVICES	30	615,566	303,159	19,326.37
7500	AUTOMOBILE RENTAL, REPAIR AND OTHER SERVICES	12	143,863	132,414	8,441.39
7600 7800	MISCELLANEOUS REPAIR SERVICES MOTION PICTURE THEATERS AND PRODUCTION	4	16,960	13,292	847.35
7900	AMUSEMENT AND RECREATION SERVICES	4	45,870	45,870	2,924.19
8010	PHYSICIANS, DENTISTS AND OTHERS	19	415,175	415,087	26,461.81
8060	HOSPITALS AND OTHER HEALTH SERVICES	9	472,921	428,572	27,321.45
8100	LEGAL SERVICES	12	99,477	99,477	6,341.69
8200 8600	EDUCATIONAL SERVICES NONPROFIT MEMBERSHIP ORGANIZATIONS	6	47,113	28,625	1,824.81
8900 8910	MISCELLANEOUS SERVICES ENGINEERING AND ARCHITECTURAL SERVICES	82	736,429	481,838	30,717.16
SERV	TOT. SERVICES	233	3,057,721	2,365,934	150,828.28
9999	NONCLASSIFIABLE ESTABLISHMENTS - (SERVICES)				
тот-	TOTAL FOR ALL INDUSTRIES IN THIS LOCATION	616	17,850,993	12,765,932	813,850.42
TEL-	INTERSTATE TELECOMMUNICATIONS	19	86,646	86,542	3,678.03

PAGE 280 RUN DATE: 05/12/97 RUN NUMBER: 910.00

* MONTHLY * * EDITED *

BUSINESS ACTIVITY REPORTED IN APRIL, 1997

LOCATION : 12-219 LAS VEGAS TOWN

SIC	ND. TAX	TOTAL REPORTED	TAXABLE	REPORTED
CODE	RETURNS	GROSS RECEIPTS	GROSS RECEIPTS	TAX DUE

TAXATION AND REVENUE DEPARTMENT STATE OF NEW MEXICO COMBINED REVENUE SYSTEM ANALYSIS OF GROSS RECEIPTS TAX BY STANDARD INDUSTRIAL CLASSIFICATION

PAGE 281 RUN DATE: 05/12/97 RUN NUMBER: 910.00

* MONTHLY * * EDITED *

BUSINESS ACTIVITY REPORTED IN APRIL, 1997

LOCAT	TON : 12-313 PECOS				
SIC CODE		NO. TAX RETURNS	TOTAL REPORTED GROSS RECEIPTS	TAXABLE GROSS RECEIPTS	REPORTED TAX DUE
1500 1700 CONS	GENERAL BUILDING CONTRACTORS SPECIAL TRADE CONTRACTORS TOT. CONTRACT CONSTRUCTION	7	416,109	411,423	25,713.96
3600 3900 MFG-	ELECTRICAL MACHINERY,EQUIPMENT AND SUPPLIES MISCELLANEOUS MANUFACTURING TOT. MANUFACTURING				
48 10 4900 TCU-	TELEPHONE AND TELEGRAPH COMMUNICATIONS ELECTRIC WATER AND SANITARY SERVICE UTILITIES TOT. TRANSPORTATION, COMMUNICATIONS AND UTILITIES	12	49,678	37,672	2,354.53
5090 5092 WHSL	MISCELLANEOUS WHOLESALERS PETROLEUM AND PETROLEUM PRODUCTS TOT. WHOLESALE TRADE	6	172,402	92,967	5,810.43
5300 5400 5540 5813	GENERAL MERCHANDISE, EXCEPT DEPARTMENT STORES RETAIL FOOD STORES GASOLINE SERVICE STATIONS LIQUOR DISPENSERS - BY THE DRINK	3	8,283	8,283	517.69
5990 RETL	MISCELLANEOUS RETAILERS TOT. RETAIL TRADE	7 14	45,940 100,178	45,259 99,498	2,827.93 6,217.81
6510 6700 FIRE	REAL EST. OPER-LESR-AGT., ETC., AND TITLE ABSTRACT HOLDING AND OTHER INVESTMENT COMPANIES TOT. FINANCE, INSURANCE AND REAL ESTATE				
7200 7500 8100 8900 SERV	PERSONAL SERVICES AUTOMOBILE RENTAL, REPAIR AND OTHER SERVICES LEGAL SERVICES MISCELLANEOUS SERVICES TOT. SERVICES	3 10 16	21,920 44,271 79,514	21,920 11,524 43,417	1,370.01 720.26 2,713.56
TOT-	TOTAL FOR ALL INDUSTRIES IN THIS LOCATION	59	825,892	692,638	43,289.12
TEL -					

8

1,019

1,019

43.29

TEL- INTERSTATE TELECOMMUNICATIONS

REPORT NO. 080 * MONTHLY * * EDITED *	ANALYSIS OF	TAXATION AND REVENUE DEI STATE OF NEW MEXIG COMBINED REVENUE SY GROSS RECEIPTS TAX BY STANDARD	CO STEM	ICATION	PAGE 282 RUN DATE: 05/12/97 RUN NUMBER: 910.00
		BUSINESS ACTIVITY REPORTED IN	APRIL, 1997		
LOCATION : 12-418	MOSQUERO				
SIC CODE		ND. TAX Returns	TOTAL REPORTED GROSS RECEIPTS	TAXABLE GROSS RECEIPTS	REPORTED TAX DUE
5990 MISCELLANEOUS RE					
RETL TOT. RETAIL TRAD	E				
8900 MISCELLANEOUS SE SERV TOT. SERVICES	RVICES				

TOT-	TOTAL FOR ALL INDUSTRIES IN THIS LOCATION	2	41,442	4,809	276.51

REPORT NO	0. 080
-----------	--------

TAXATION AND REVENUE DEPARTMENT STATE OF NEW MEXICO COMBINED REVENUE SYSTEM

PAGE 283 RUN DATE: 05/12/97 RUN NUMBER: 910.00

* MONTHLY * * EDITED *

ANALYSIS OF GROSS RECEIPTS TAX BY STANDARD INDUSTRIAL CLASSIFICATION

SIC CODE		NO. TAX RETURNS	TOTAL REPORTED GROSS RECEIPTS	TAXABLE GROSS RECEIPTS	REPORTED TAX DUE
1500 1620 1700 CONS	GENERAL BUILDING CONTRACTORS NON-BUILDING HEAVY CONTRACTORS, EXCEPT HIGHWAY SPECIAL TRADE CONTRACTORS TOT. CONTRACT CONSTRUCTION	18 34	115,758 544,056	98,555 496,779	5,728.51 28,875.27
2000 2400 2700 3900	FOOD AND KINDRED PRODUCTS, EXCEPT MEAT PRODUCTS LUMBER, WOOD AND PAPER PRODUCTS PRINTING AND PUBLISHING MISCELLANEOUS MANUFACTURING	З	64,044	10,012	581.94
MFG-	TOT. MANUFACTURING	7	75,424	17,595	1,022.72
4100 4200 4810 4900 TCU-	LOCAL AND HIGHWAY PASSENGER TRANSPORTATION MOTOR FREIGHT TRANS., WAREHOUSING, TRANS. SERVICES TELEPHONE AND TELEGRAPH COMMUNICATIONS ELECTRIC WATER AND SANITARY SERVICE UTILITIES TOT. TRANSPORTATION, COMMUNICATIONS AND UTILITIES	4 5 18 9 36	22,504 15,576 237,964 464,300 740,345	22,504 15,576 230,483 370,254 638,818	1,308.05 905.39 13,396.82 21,521.03 37,131.29
5020 5040 5080 5090	DRUGS, CHEMICALS AND ALLIED PRODUCTS GROCERIES AND RELATED PRODUCTS MACHINERY, EQUIPMENT AND SUPPLIES MISCELLANEOUS WHOLESALERS	3	88,751 3,139	71,531	4,157.73
WHSL	TOT. WHOLESALE TRADE	12	92,210	74,231	4,314.65
5300 5400 5700 5813	GENERAL MERCHANDISE, EXCEPT DEPARTMENT STORES RETAIL FOOD STORES FURNITURE, HOME FURNISHINGS AND APPLIANCE STORES LIQUOR DISPENSERS - BY THE DRINK	14 7	26,116 64,579	24,709 58,125	1,436.25 3,378.54
5990 RETL	MISCELLANEOUS RETAILERS TOT. RETAIL TRADE	17 41	50,582 149,854	38,136 129,547	2,216.65 7,529.93
6200 6300 6510 6550 FIRE	SECUTY. AND COMDTY. BROKERS, DELRS., EXCGS., SERV. INSURANCE AGENTS, CARRIERS, BROKERS AND SERVICES REAL EST. OPER-LESR-AGT., ETC., AND TITLE ABSTRACT REAL ESTATE SUBDIVIDERS AND DEVELOPERS TOT. FINANCE, INSURANCE AND REAL ESTATE				.,
7000 7200	HOTELS, MOTELS, TRAILER PARKS AND OTHER LODGING PERSONAL SERVICES				
7300 7500 7600	MISCELLANEOUS BUSINESS SERVICES AUTOMOBILE RENTAL, REPAIR AND OTHER SERVICES MISCELLANEOUS REPAIR SERVICES	12 10	53,386 42,484	29,681 40,937	1,725.18 2,379.47
8900	MISCELLANEOUS SERVICES	29	114,792	59,153	3,438.26

REPORT N	0.0	80
----------	-----	----

* MONTHLY * * EDITED *

BUSINESS ACTIVITY REPORTED IN APRIL, 1997

LOCATION : 12-012 RMDR SAN MIGUEL CNTY

SIC CODE		NO. TAX Returns	TOTAL REPORTED GROSS RECEIPTS	TAXABLE GROSS RECEIPTS	REPORTED TAX DUE
SERV	TOT. SERVICES	56	257,655	173,858	10,105.54
9999	NONCLASSIFIABLE ESTABLISHMENTS - (SERVICES)				
тот-	TOTAL FOR ALL INDUSTRIES IN THIS LOCATION	193	1,931,696	1,552,329	90,229.15
TEL-	INTERSTATE TELECOMMUNICATIONS	21	50,617	50,603	2,150.62

TAXATION AND REVENUE DEPARTMENT STATE OF NEW MEXICO COMBINED REVENUE SYSTEM ANALYSIS OF GROSS RECEIPTS TAX BY STANDARD INDUSTRIAL CLASSIFICATION

PAGE 285 RUN DATE: 05/12/97 RUN NUMBER: 910.00

* MONTHLY * * EDITED *

LOCATION	:	01-123	SANTA	FΕ

SIC CODE		NO. TAX RETURNS	TOTAL REPORTED GROSS RECEIPTS	TAXABLE GROSS RECEIPTS	REPORTED TAX DUE
0700 AGR I	AGRICULTURAL SERVICES TOT. AGRICULTURE	15 15	300,494 300,494	298,946 298,946	18,684.14 18,684.14
1500 1610 1620	GENERAL BUILDING CONTRACTORS HIGHWAY CONTRACTORS NON-BUILDING HEAVY CONTRACTORS, EXCEPT HIGHWAY	157	6,792,975	5,864,733	366,545.86
1700 CONS	SPECIAL TRADE CONTRACTORS TOT. CONTRACT CONSTRUCTION	242 411	6,812,168 14,862,126	2,296,360 9,281,605	143,522.64 580,100.54
2000 2300 2400 2700 2800 2900	FOOD AND KINDRED PRODUCTS, EXCEPT MEAT PRODUCTS APPAREL AND TEXTILE MILL PRODUCTS LUMBER, WOOD AND PAPER PRODUCTS PRINTING AND PUBLISHING CHEMICALS AND ALLIED PRODUCTS PETROLEUM REFINING AND RELATED INDUSTRIES	3 5 15 18	1,716,714 515,076 175,290 1,180,485	132,006 33,201- 33,220- 960,136	8,250.37 2,075.04- 2,076.27- 60,008.53
3200 3400 3600 3700	STONE, CLAY, GLASS, AND CONCRETE PRODUCTS PRIMARY METAL INDUST., FABRICATED METAL PRODUCTS ELECTRICAL MACHINERY,EQUIPMENT AND SUPPLIES TRANSPORTATION EQUIPMENT	5 5	433,992 58,085	53,528 614	3,345.49 38.35
3800 3900 MFG-	PROF., SCIENTIF., OPTIC., OTHER PRECIS. INSTRUMTS. MISCELLANEOUS MANUFACTURING TOT. MANUFACTURING	4 79 140	16,854 1,550,430 6,123,159	12,578 574,496 2,139,806	786.15 35,906.04 133,737.97
4000 4100 4200 4500	RAILROAD TRANSPORTATION LOCAL AND HIGHWAY PASSENGER TRANSPORTATION MOTOR FREIGHT TRANS., WAREHOUSING, TRANS. SERVICES AIR TRANSPORTATION	3 9	8,715 109,782	3,740 91,497	233.74 5,718.56
4810 4830 4900 4920	TELEPHONE AND TELEGRAPH COMMUNICATIONS RADIO AND TELEVISION BROADCASTING ELECTRIC WATER AND SANITARY SERVICE UTILITIES GAS UTILITIES	43 5	4,476,841 596,741	4,301,940 568,331	268,837.38 35,520.70
TCU- 5010	TOT. TRANSPORTATION, COMMUNICATIONS AND UTILITIES MOTOR VEHICLES AND AUTOMOTIVE EQUIPMENT	64	11,412,049	10,300,386	643,740.26
5020 5040 5060 5070 5080 5090 5092 WHSL	DRUGS, CHEMICALS AND ALLIED PRODUCTS GROCERIES AND RELATED PRODUCTS ELECTRICAL GOODS AND HOUSEHOLD APPLIANCES HARDWARE, PLUMBING AND HEATING EQUIP. AND SUPPLIES MACHINERY, EQUIPMENT AND SUPPLIES MISCELLANEOUS WHOLESALERS PETROLEUM AND PETROLEUM PRODUCTS TOT. WHOLESALE TRADE	17 6 11 125 3 169	897,048 658,031 1,883,204 1,651,036 17,165,431 504,723 22,952,472	233,355 203,167 274,067 882,388 714,889 297,510 2,655,169	14,584.71 12,697.95 17,129.22 55,149.23 44,719.20 18,594.35 165,986.69

PAGE 286 RUN DATE: 05/12/97 RUN NUMBER: 910.00

* MONTHLY * * EDITED *

BUSINESS ACTIVITY REPORTED IN APRIL, 1997

LOCATION : 01-123 SANTA FE

SIC CODE		ND. TAX RETURNS	TOTAL REPORTED GROSS RECEIPTS	TAXABLE GROSS RECEIPTS	REPORTED TAX DUE
5200	BUILDING MATERIALS	5	3,426,525	0 000 707	107 404 00
		5		2,038,787	127,424.20
5251	HARDWARE STORES		592,887	255,048	15,940.49
5300	GENERAL MERCHANDISE, EXCEPT DEPARTMENT STORES	19	1,144,498 5,160,284	1,053,270	65,829.44
5310	DEPARTMENT STORES	9	5,160,284	5,024,833	314,052.05
5400	RETAIL FOOD STORES	23	10,656,470	10,102,791	631,424.41
5510	MOTOR VEHICLE DEALERS	12	2.115.229	1,472,149	92,009.30
5540	GASOLINE SERVICE STATIONS	8	2,115,229 135,276	1,472,149 121,823	7,613.94
5592	MOBILE HOME DEALERS	•		,	,,,,,,,,,,,,,,,,,,,,,,,,,,,,,,,,,,,,,,,
5599	MISCELLANEOUS VEHICLE AND AUTO ACCESSORY DEALERS	12	1,521,106	1,367,302	85,456.39
5600	APPAREL AND ACCESSORY STORES	83	1,521,100	4 045 540	
			4,600,253 2,229,877 14,238,004 1,179,052	4,215,510	263,469.42
5700	FURNITURE, HOME FURNISHINGS AND APPLIANCE STORES	25	2,229,877	1,907,496	119,218.53
5800	EATING AND DRINKING PLACES	157	14,238,004	13,802,914	
5813	LIQUOR DISPENSERS - BY THE DRINK	11	1,179,052	1,173,046	73,315.40
5910	DRUG AND PROPRIETARY STORES				
5920	PACKAGE LIQUOR STORES	4	406,742	399,829	24,989.32
5990	MISCELLANEOUS RETAILERS	638	406,742 31,535,596	22 691 216	1,417,798.90
RETL	LIQUOR DISPENSERS - BY THE DRINK DRUG AND PROPRIETARY STORES PACKAGE LIQUOR STORES MISCELLANEOUS RETAILERS TOT. RETAIL TRADE	1,018	81,786,079	68,323,588	4,262,159.32
RETE	TOT. RETAIL TRADE	1,010	81,788,075	08, 525, 500	4,202,139.32
6000	BANKS	9	841,518	644 827	40,301.68
6100	CREDIT AGENCIES, EXCEPT BANKS AND S-AND-L ASSOC.	9	178,827	644,827 5,587	349.18
	CREDIT AGENCIES, EACEFT BANKS AND S-AND-L ASSOC.	3	178,827	5,587	349.10
6120	SAVINGS AND LOAN ASSOCIATIONS	-	501 005	171 000	
6200	SECUTY. AND COMDTY. BROKERS, DELRS., EXCGS., SERV.	8	794,665	474,698	29,668.63
6300	INSURANCE AGENTS, CARRIERS, BROKERS AND SERVICES	10	142,456	127,666	7,979.16
6510	REAL EST. OPER-LESR-AGT., ETC., AND TITLE ABSTRACT	88	4,720,068	1,782,260	111,391.25
6550	REAL ESTATE SUBDIVIDERS AND DEVELOPERS	7	968,517	1,782,260 939,713	58,732.06
6700	HOLDING AND OTHER INVESTMENT COMPANIES		-	-	-
FIRE	TOT. FINANCE, INSURANCE AND REAL ESTATE	138	7,725,568	4,011,440	250,715.02
			,,,,,,,,,,,,,,,,,,,,,,,,,,,,,,,,,,,,,,,		200, 710102
7000	HOTELS, MOTELS, TRAILER PARKS AND OTHER LODGING	65	7,974,520	7,844,521	490,282.66
7200	PERSONAL SERVICES	311	2,212,985	1,948,734	121,796.14
7300	MISCELLANEOUS BUSINESS SERVICES	263	8,238,649	6,632,348	414,521.96
7391	COMMERCIAL RESEARCH AND DEVELOPMENT LABORATORIES	200	0,200,040	0,002,040	414,521.50
		~ ~	4 995 999	4 700 005	
7500	AUTOMOBILE RENTAL, REPAIR AND OTHER SERVICES	64	1,885,998	1,708,065	
7600	MISCELLANEOUS REPAIR SERVICES	25	97,208-	148,966-	9,310.35-
7800	MOTION PICTURE THEATERS AND PRODUCTION				
7900	AMUSEMENT AND RECREATION SERVICES	11	294,106	289,968	18,118.29
8010	PHYSICIANS, DENTISTS AND OTHERS	159	5,106,605	4,993,809	312, 113.16
8060	HOSPITALS AND OTHER HEALTH SERVICES	45	3,096,831	3,012,646	188,290.40
8100	LEGAL SERVICES	137	5 363 018	5,138,348	321,146.83
8200	EDUCATIONAL SERVICES	34	167 867	151 780	9,486.27
			107,007 E00,400	151,780 525,453	
8600	NONPROFIT MEMBERSHIP ORGANIZATIONS	12	583,460	525,453	32,840.81
8900	MISCELLANEOUS SERVICES	581	10,253,346	5,736,566	358,535.61
8910	ENGINEERING AND ARCHITECTURAL SERVICES	47	3,096,831 5,363,018 167,867 583,460 10,253,346 1,069,957	814,047	50,877.93
SERV	TOT. SERVICES	1,759	46,182,781	5,736,566 814,047 38,666,764	2,416,668.98

REPORT ND. 080		ND REVENUE DEP			PAGE 287 RUN DATE: 05/12/97
* MONTHLY *	COMBIN	STATE OF NEW MEXICO COMBINED REVENUE SYSTEM			
* EDITED *	ANALYSIS OF GROSS RECEIPTS TA	X BY STANDARD	INDUSTRIAL CLASSIF	CATION	
	BUSINESS ACTIVITY	REPORTED IN	APRIL, 1997		
LOCATION : 01-123	SANTA FE				
SIC CODE		NO. TAX RETURNS	TOTAL REPORTED GROSS RECEIPTS	TAXABLE GROSS RECEIPTS	REPORTED TAX DUE
9100 FEDERAL GOVER	MENT - ALL OTHER ENT - MUNICIPALITIES NT	RETORNS	GROSS RECEIPTS	GRUSS RECEIPTS	TAX DUE
9999 NONCLASSIFIABL	E ESTABLISHMENTS - (SERVICES)				
TOT- TOTAL FOR ALL	INDUSTRIES IN THIS LOCATION	3,727	191,450,591	135,742,124	8,475,819.14

TEL- INTERSTATE TELECOMMUNICATIONS 28 971,318 969,966 41,223.54

	STATE	D REVENUE DEP OF NEW MEXIC D REVENUE SYS BY STANDARD	O TEM	CATION	PAGE 288 RUN DATE: 05/12/97 RUN NUMBER: 910.00
	BUSINESS ACTIVITY	REPORTED IN	APRIL, 1997		
LOCATI	ON : O1-161 SANTA FE AIRPORT				
SIC CODE		NO. TAX RETURNS	TOTAL REPORTED GROSS RECEIPTS	TAXABLE GROSS RECEIPTS	REPORTED TAX DUE
1500 1700 CONS	GENERAL BUILDING CONTRACTORS SPECIAL TRADE CONTRACTORS TOT. CONTRACT CONSTRUCTION				
4200 4500 TCU-	MOTOR FREIGHT TRANS., WAREHOUSING, TRANS. SERVICES AIR TRANSPORTATION TOT. TRANSPORTATION, COMMUNICATIONS AND UTILITIES	5	58,634	41,652	2,394.96
5090 WHSL	MISCELLANEOUS WHOLESALERS TOT. WHOLESALE TRADE				
5990 RETL	MISCELLANEOUS RETAILERS TOT. RETAIL TRADE	7 7	29,531 29,531	22,912 22,912	1,317.44 1,317.44
7300 8900 SERV	MISCELLANEOUS BUSINESS SERVICES MISCELLANEOUS SERVICES TOT. SERVICES	4 5 9	39,099 30,018 69,116	39,099 30,018 69,116	2,248.18 1,726.02 3,974.20
тот-	TOTAL FOR ALL INDUSTRIES IN THIS LOCATION	25	215,122	173,755	9,990.94

REPORT NO. 080	STATE	D REVENUE DEP OF NEW MEXIC D REVENUE SYS BY STANDARD	O TEM	ICATION	PAGE 289 RUN DATE: 05/12/97 RUN NUMBER: 910.00
* EDITED *					
	BUSINESS ACTIVITY	REPORTED IN	APRIL, 1997		
LOCATION : 01-22	6 ESPANOLA (S.F.)				
SIC CODE		NO. TAX RETURNS	TOTAL REPORTED GROSS RECEIPTS	TAXABLE GROSS RECEIPTS	REPORTED TAX DUE
1700 SPECIAL T	UILDING CONTRACTORS RADE CONTRACTORS RACT CONSTRUCTION	7	880,013	870,764	54,966.96
3600 ELECTRÍCA 3900 MISCELLAN	OOD AND PAPER PRODUCTS L MACHINERY,EQUIPMENT AND SUPPLIES EOUS MANUFACTURING FACTURING	5	8,603	8,594	542.47
4810 TELEPHONE	IGHT TRANS., WAREHOUSING, TRANS. SERVICES AND TELEGRAPH COMMUNICATIONS WATER AND SANITARY SERVICE UTILITIES TIES	12	3,427	3,426	216.30
	SPORTATION, COMMUNICATIONS AND UTILITIES	17	142,302	123,909	7,821.76
5090 MISCELLAN	, EQUIPMENT AND SUPPLIES EOUS WHOLESALERS ESALE TRADE	13	66,441	46,414	2,937.85
5300 GENERAL M 5400 RETAIL FO 5592 MOBILE HO 5599 MISCELLAN	MATERIALS IERCHANDISE, EXCEPT DEPARTMENT STORES OD STORES ME DEALERS IEOUS VEHICLE AND AUTO ACCESSORY DEALERS ND ACCESSORY STORES	4 3	92,979 181,311	25,404 181,208	1,603.65 11,438.73
5800 EATING AN 5813 LIQUOR DI	, HOME FURNISHINGS AND APPLIANCE STORES D DRINKING PLACES SPENSERS - BY THE DRINK	3	51,733	50,140	3,165.08
5990 MISCELLAN RETL TOT. RETA	EOUS RETAILERS IL TRADE	25 43	799,015 1,404,611	399,922 851,090	25,245.06 53,725.07

5

4

20,435

14,629

108,102

35,266

15,827

14,629

35,266

107,640

999.07

923.44

6,794.80

2,226.17

6000 BANKS 6510 REAL EST. OPER-LESR-AGT., ETC., AND TITLE ABSTRACT FIRE TOT. FINANCE, INSURANCE AND REAL ESTATE 7000 HOTELS, MOTELS, TRAILER PARKS AND OTHER LODGING 7200 PERSONAL SERVICES 12 7300 MISCELLANEOUS BUSINESS SERVICES 12 7500 AUTOMOBILE RENTAL, REPAIR AND OTHER SERVICES

7600 MISCELLANEOUS REPAIR SERVICES 8010 PHYSICIANS, DENTISTS AND OTHERS 8200 EDUCATIONAL SERVICES

*

* MONTHLY * * EDITED *

BUSINESS ACTIVITY REPORTED IN APRIL, 1997

LOCATION : 01-226 ESPANOLA (S.F.)

SIC CODE		ND. TAX RETURNS	TOTAL REPORTED GROSS RECEIPTS	TAXABLE GROSS RECEIPTS	REPORTED TAX DUE
8600 8900 SERV	NONPROFIT MEMBERSHIP ORGANIZATIONS MISCELLANEOUS SERVICES TOT. SERVICES	21 56	280,839 514,583	280,776 497,906	17,601.34 31,307.70
TOT-	TOTAL FOR ALL INDUSTRIES IN THIS LOCATION	146	3,036,987	2,414,503	152,300.88
TEL-	INTERSTATE TELECOMMUNICATIONS	4	972	972	41.31

REPORT NO. 080

TAXATION AND REVENUE DEPARTMENT STATE OF NEW MEXICO COMBINED REVENUE SYSTEM ANALYSIS OF GROSS RECEIPTS TAX BY STANDARD INDUSTRIAL CLASSIFICATION

PAGE 291 RUN DATE: 05/12/97 RUN NUMBER: 910.00

* MONTHLY * * EDITED *

BUSINESS ACTIVITY REPORTED IN APRIL, 1997

LOCATION	:	01-911	POJOAQUE	PUEBLO	
----------	---	--------	----------	--------	--

SIC CDDE

NO. TAX	TOTAL REPORTED	TAXABLE	REPORTED
RETURNS	GROSS RECEIPTS	GROSS RECEIPTS	TAX DUE

PAGE 292 RUN DATE: 05/12/97 RUN NUMBER: 910.00

* MONTHLY * * EDITED *

BUSINESS ACTIVITY REPORTED IN APRIL, 1997

LOCATION : 01-921 SANTA CLARA PUEBLO

SIC	NO. TAX	TOTAL REPORTED	TAXABLE	REPORTED
CODE	Returns	GROSS RECEIPTS	GROSS RECEIPTS	TAX DUE
3 32 2	RETORNO	GROODS RECEIPTS	GRUSS RECEIPIS	TAA DUE

PAGE 293 RUN DATE: 05/12/97 RUN NUMBER: 910.00

* MONTHLY * * EDITED *

BUSINESS ACTIVITY REPORTED IN APRIL, 1997

LOCATION : 01-001 RMDR SANTA FE CNTY

SIC CODE		NO. TAX RETURNS	TOTAL REPORTED GROSS RECEIPTS	TAXABLE GROSS RECEIPTS	REPORTED TAX DUE
0100 0700 AGRI	AGRICULTURAL PRODUCTION AGRICULTURAL SERVICES TOT. AGRICULTURE	8	136,048	133,320	7,665.88
		0	100,040	155,520	7,005.00
1500 1610 1620	GENERAL BUILDING CONTRACTORS HIGHWAY CONTRACTORS NON-BUILDING HEAVY CONTRACTORS, EXCEPT HIGHWAY	127	7,200,281	6,241,547	358,888.96
1700	SPECIAL TRADE CONTRACTORS	128	3,290,197	2,392,967	137,595.66
CONS	TOT. CONTRACT CONSTRUCTION	270	11,601,099	9,638,797	554,230.91
2000	FOOD AND KINDRED PRODUCTS, EXCEPT MEAT PRODUCTS				
2300	APPAREL AND TEXTILE MILL PRODUCTS	5	7,097	1,867	107.37
2400 2700	LUMBER, WOOD AND PAPER PRODUCTS PRINTING AND PUBLISHING	8	44,189	38,349	2,205.07
2900	PETROLEUM REFINING AND RELATED INDUSTRIES				
3200 3400	STONE, CLAY, GLASS, AND CONCRETE PRODUCTS PRIMARY METAL INDUST., FABRICATED METAL PRODUCTS	7	1,014,912	183,002	10,522.62
3600	ELECTRICAL MACHINERY, EQUIPMENT AND SUPPLIES				
3900 MFG-	MISCELLANEOUS MANUFACTURING TOT. MANUFACTURING	21 48	553,651	210,214	12,087.30
an u	TOT: MANOTACTORING	48	1,902,713	472,197	27,151.30
4200 4500	MOTOR FREIGHT TRANS., WAREHOUSING, TRANS. SERVICES	3	18,158	2,388	137.29
4810	TELEPHONE AND TELEGRAPH COMMUNICATIONS	26	1,039,859	1,038,936	59,738.79
4830	RADIO AND TELEVISION BROADCASTING				-
4900 4920	ELECTRIC WATER AND SANITARY SERVICE UTILITIES GAS UTILITIES	11	2,276,554	1,940,147	111,558.42
TCU-	TOT. TRANSPORTATION, COMMUNICATIONS AND UTILITIES	45	4,205,147	3,685,267	211,902.85
5020	DRUGS, CHEMICALS AND ALLIED PRODUCTS				
5040	GROCERIES AND RELATED PRODUCTS	5	84,796	3,439	197.75
5070	HARDWARE, PLUMBING AND HEATING EQUIP. AND SUPPLIES	3	2,476,882	56,022	3,221.25
5080	MACHINERY, EQUIPMENT AND SUPPLIES				
5090 5092	MISCELLANEOUS WHOLESALERS PETROLEUM AND PETROLEUM PRODUCTS	35	350,198	108,215	6,222.38
WHSL	TOT. WHOLESALE TRADE	46	2,969,229	211,870	12,182.51
			2,000,220	211,070	12, 102.51
5200	BUILDING MATERIALS	3	550,379	195,317	11,230.74
5300	GENERAL MERCHANDISE, EXCEPT DEPARTMENT STORES	6	849,855	840,394	48,322.63
5310 5400	DEPARTMENT STORES RETAIL FOOD STORES	9	E00.000	454 000	
5510	MOTOR VEHICLE DEALERS	9	520,988	454,663	26,143.15
5540	GASOLINE SERVICE STATIONS	3	47,751	47,751	2,745.67

STATE OF NEW MEXICO COMBINED REVENUE SYSTEM RUN DATE: 05/12/97 RUN NUMBER: 910.00

ANALYSIS OF GROSS RECEIPTS TAX BY STANDARD INDUSTRIAL CLASSIFICATION

* MONTHLY * * EDITED *

BUSINESS ACTIVITY REPORTED IN APRIL, 1997

LOCATION : 01-001 RMDR SANTA FE CNTY

SIC		NO. TAX RETURNS	TOTAL REPORTED GROSS RECEIPTS	TAXABLE GROSS RECEIPTS	REPORTED TAX DUE
5592 5599 5600 5700 5800 5813 5920	MOBILE HOME DEALERS MISCELLANEOUS VEHICLE AND AUTO ACCESSORY DEALERS APPAREL AND ACCESSORY STORES FURNITURE, HOME FURNISHINGS AND APPLIANCE STORES EATING AND DRINKING PLACES LIQUOR DISPENSERS - BY THE DRINK PACKAGE LIQUOR STORES	17 5 26 3	622,754 47,386 1,155,796 6,539	582,034 29,155 1,152,866 6,539	33,466.94 1,676.42 66,289.77 376.02
5990 RETL	MISCELLANEOUS RETAILERS TOT. RETAIL TRADE	136 215	1,035,136 5,252,053	774,156 4,493,238	44,435.04 258,282.26
6100 6200 6300	CREDIT AGENCIES, EXCEPT BANKS AND S-AND-L ASSOC. SECUTY. AND COMDTY. BROKERS, DELRS., EXCGS., SERV. INSURANCE AGENTS, CARRIERS, BROKERS AND SERVICES				
6510 6550	REAL EST. OPER-LESR-AGT., ETC., AND TITLE ABSTRACT REAL ESTATE SUBDIVIDERS AND DEVELOPERS	33	339,072	297,345	17,097.37
6700 FIRE	HOLDING AND OTHER INVESTMENT COMPANIES TOT. FINANCE, INSURANCE AND REAL ESTATE	3 43	209,753 1,696,710	3,909 540,114	224.77 31,056.64
7000 7200 7300 7500	HOTELS, MOTELS, TRAILER PARKS AND OTHER LODGING PERSONAL SERVICES MISCELLANEOUS BUSINESS SERVICES AUTOMOBILE RENTAL, REPAIR AND OTHER SERVICES	9 48 75 27	463,999 315,925 1,195,645 342,986	415,818 175,322 488,594 283,752	23,909.53 10,081.03 28,094.17 16,315.74
7600 7900 8010	MISCELLANEOUS REPAIR SERVICES AMUSEMENT AND RECREATION SERVICES PHYSICIANS. DENTISTS AND OTHERS	13 10	100,499 191,568	74,960 176,999	4,310.23 10,177.44
8060 8100 8200	HOSPITALS AND OTHER HEALTH SERVICES LEGAL SERVICES EDUCATIONAL SERVICES	5 14 24	385,744 87,694 18,255	385,744 87,168 18,255	22,180.30 5,012.15 1,049.67
8600 8900 8910 SERV	NONPROFIT MEMBERSHIP ORGANIZATIONS MISCELLANEOUS SERVICES ENGINEERING AND ARCHITECTURAL SERVICES TOT. SERVICES	222 10 462	2,130,491 71,838 7,223,863	1,545,766 71,838 5,640,741	88,881.66 4,130.70 324,342.83
9999	NONCLASSIFIABLE ESTABLISHMENTS - (SERVICES)	4	77,384	58,239	3,348.75
TOT-	TOTAL FOR ALL INDUSTRIES IN THIS LOCATION	1,141	35,064,246	24,873,784	1,430,163.93
TEL-	INTERSTATE TELECOMMUNICATIONS	31	512,594	512,324	21,773.76

REPORT	NO.	080
--------	-----	-----

* MONTHLY * * EDITED *

RIAL CLASSIFICATION

BUSINESS ACTIVITY REPORTED IN APRIL, 1997

SIC CODE		NO. TAX RETURNS	TOTAL REPORTED GROSS RECEIPTS	TAXABLE GROSS RECEIPTS	REPORTED TAX DUE
1500 1700 CONS	GENERAL BUILDING CONTRACTORS SPECIAL TRADE CONTRACTORS TOT. CONTRACT CONSTRUCTION	11 23 34	88,362 270,537 358,899	65,281 135,788 201,069	4,284.08 8,838.72 13,122.80
2700 3400 3600 3700 MFG-	PRINTING AND PUBLISHING PRIMARY METAL INDUST., FABRICATED METAL PRODUCTS ELECTRICAL MACHINERY,EQUIPMENT AND SUPPLIES TRANSPORTATION EQUIPMENT TOT. MANUFACTURING				13,122.80
4200 4810 4830	MOTOR FREIGHT TRANS., WAREHOUSING, TRANS. SERVICES TELEPHONE AND TELEGRAPH COMMUNICATIONS	16	14,134	12,608	827.42
4920 TCU-	RADIO AND TELEVISION BROADCASTING GAS UTILITIES TOT. TRANSPORTATION, COMMUNICATIONS AND UTILITIES	19			027.42
5040 5070	GROCERIES AND RELATED PRODUCTS HARDWARE, PLUMBING AND HEATING FOULTP AND SUDDITES	19	205,892	192,202	12,613.29
5090	MISCELLANEOUS WHOLESALERS	8	13,982		
5092	PETROLEUM AND PETROLEUM PRODUCTS	3	93,800	1,654 60,757	119.31
WHSL	TOT. WHOLESALE TRADE	14	108,483	62,472	3,987.21 4,110.49
5200	BUILDING MATERIALS		-	,	4,110.49
5300 5310 5400	GENERAL MERCHANDISE, EXCEPT DEPARTMENT STORES DEPARTMENT STORES	8	368,542	218,019	14,307.54
5510	RETAIL FOOD STORES MOTOR VEHICLE DEALERS	7	1,423,686	1,282,072	84,135,99
5540 5592	GASOLINE SERVICE STATIONS MOBILE HOME DEALERS				
5599 5600	MISCELLANEOUS VEHICLE AND AUTO ACCESSORY DEALERS APPAREL AND ACCESSORY STORES	10	251,895	173,537	10,763.68
5700	FURNITURE, HOME FURNISHINGS AND APPLIANCE STORES				
5800	EATING AND DRINKING PLACES	8	127,506	107 500	
5813	LIQUOR DISPENSERS - BY THE DRINK	5	131,724	127,506 130,809	8,367.61
5990 RETL	MISCELLANEOUS RETAILERS	63	370,428	339,650	8,584.35 22,220.64
KLIL	TOT. RETAIL TRADE	112	3,103,916	2,563,902	167,562.51
6000	BANKS				,
6100 6200	CREDIT AGENCIES, EXCEPT BANKS AND S-AND-L ASSOC.				
6300	SECUTY. AND COMDTY. BROKERS, DELRS., EXCGS., SERV. INSURANCE AGENTS, CARRIERS, BROKERS AND SERVICES				
6510	REAL EST. OPER-LESR-AGT., ETC., AND TITLE ABSTRACT	6			
	and a second sec	6	11,511	11,511	755.40

PAGE 295 RUN DATE: 05/12/97 RUN NUMBER: 910.00

PAGE 296 RUN DATE: 05/12/97 RUN NUMBER: 910.00

* MONTHLY * * EDITED *

BUSINESS ACTIVITY REPORTED IN APRIL, 1997

LOCATION : 21-124 T OR C

SIC CODE		NO. TAX RETURNS	TOTAL REPORTED GROSS RECEIPTS	TAXABLE GROSS RECEIPTS	REPORTED TAX DUE
6550 FIRE	REAL ESTATE SUBDIVIDERS AND DEVELOPERS TOT. FINANCE, INSURANCE AND REAL ESTATE	14	83,816	83,816	5,500.41
7000 7200 7500 7500 7600 7900 8010 8060 8100 8200 8900 SERV	HOTELS, MOTELS, TRAILER PARKS AND OTHER LODGING PERSONAL SERVICES MISCELLANEOUS BUSINESS SERVICES AUTOMOBILE RENTAL, REPAIR AND OTHER SERVICES MISCELLANEOUS REPAIR SERVICES AMUSEMENT AND RECREATION SERVICES PHYSICIANS, DENTISTS AND OTHERS HOSPITALS AND OTHER HEALTH SERVICES LEGAL SERVICES EDUCATIONAL SERVICES MISCELLANEOUS SERVICES TOT. SERVICES	14 22 11 9 10 12 6 4 34 127	128,462 92,730 105,297 66,854 55,372 74,067 155,757 111,292 117,866 934,984	122,948 92,730 105,289 25,256 51,491 74,067 155,757 111,292 101,584 841,829	8,068.48 6,085.40 6,909.56 1,657.40 3,379.14 4,860.62 10,221.51 7,303.50 6,666.43 55,244.99
9393 GOVT	LOCAL GOVERNMENT - MUNICIPALITIES TOT. GOVERNMENT				
TOT-	TOTAL FOR ALL INDUSTRIES IN THIS LOCATION	325	5,079,435	4,171,377	27 2, 991.45
TEL-	INTERSTATE TELECOMMUNICATIONS	11	13, 101	12,620	536.33

REPORT NO.

* MONTHLY * * EDITED *

BUSINESS ACTIVITY REPORTED IN APRIL, 1997

LOCATION : 21-164 T OR C AIRPORT

CODE RETURNS GROSS RECEIPTS GROSS RECEIPTS		TAXABLE SS RECEIPTS	REPORTED TAX DUE
--	--	------------------------	---------------------

- 4500 AIR TRANSPORTATION
- TELEPHONE AND TELEGRAPH COMMUNICATIONS 4810
- TOT. TRANSPORTATION, COMMUNICATIONS AND UTILITIES TCU-
- 5300 GENERAL MERCHANDISE, EXCEPT DEPARTMENT STORES RETL
- TOT. RETAIL TRADE

TOT- TOTAL FOR ALL INDUSTRIES IN THIS LOCATION	3	12,963	2,471	142.09
--	---	--------	-------	--------

۰

REPORT N	10. (080
----------	-------	-----

PAGE 298 RUN DATE: 05/12/97 RUN NUMBER: 910.00

* MONTHLY * * EDITED *

LOCATION	:	21-220	WILLIAMSBURG

SIC CODE		ND. TAX RETURNS	TOTAL REPORTED GROSS RECEIPTS	TAXABLE GROSS RECEIPTS	REPORTED TAX DUE
1500 1610 1700 CONS	GENERAL BUILDING CONTRACTORS HIGHWAY CONTRACTORS SPECIAL TRADE CONTRACTORS TOT. CONTRACT CONSTRUCTION	5 8	4,225 30,707	4,225 30,707	274.61 1,995.96
4810 4830 4920 TCU-	TELEPHONE AND TELEGRAPH COMMUNICATIONS RADIO AND TELEVISION BROADCASTING GAS UTILITIES TOT. TRANSPORTATION, COMMUNICATIONS AND UTILITIES				
5092 WHSL	PETROLEUM AND PETROLEUM PRODUCTS TOT. WHOLESALE TRADE				
5300 5990 RETL	GENERAL MERCHANDISE, EXCEPT DEPARTMENT STORES MISCELLANEOUS RETAILERS TOT. RETAIL TRADE	11	10,636	10,085	654.25
7000 7300 7600 8900 SERV	HOTELS, MOTELS, TRAILER PARKS AND OTHER LODGING MISCELLANEOUS BUSINESS SERVICES MISCELLANEOUS REPAIR SERVICES MISCELLANEOUS SERVICES TOT. SERVICES	6 10	58,009 69,591	58,009 69,591	3,770.59 4,523.40
TOT-	TOTAL FOR ALL INDUSTRIES IN THIS LOCATION	38	160,349	155,028	10,075.60
TEL-	INTERSTATE TELECOMMUNICATIONS	4	384	384	17.52

PAGE 299 RUN DATE: 05/12/97 RUN NUMBER: 910.00

* MONTHLY * * EDITED *

BUSINESS ACTIVITY REPORTED IN APRIL, 1997

LOCATION : 21-021 RMDR SIERRA CNTY

SIC CODE		NO. TAX RETURNS	TOTAL REPORTED GROSS RECEIPTS	TAXABLE GROSS RECEIPTS	REPORTED TAX DUE
1500 1610 1620	GENERAL BUILDING CONTRACTORS HIGHWAY CONTRACTORS NON-BUILDING HEAVY CONTRACTORS, EXCEPT HIGHWAY	10	92,159	69,046	3,970.13
1700 CONS	SPECIAL TRADE CONTRACTORS TOT. CONTRACT CONSTRUCTION	21 34	185,512 935,640	172,359 899,374	9,896.72 51,700.05
2700 3600 3900	PRINTING AND PUBLISHING ELECTRICAL MACHINERY,EQUIPMENT AND SUPPLIES MISCELLANEOUS MANUFACTURING				
MFG-	TOT. MANUFACTURING	6	6,524	5,010	288.05
4200 4810 4900	MOTOR FREIGHT TRANS., WAREHOUSING, TRANS. SERVICES TELEPHONE AND TELEGRAPH COMMUNICATIONS ELECTRIC WATER AND SANITARY SERVICE UTILITIES	16	19,613	19,422	1,116.76
4920	GAS UTILITIES	3	238,719	224,487	12,908.00
TCU-	TOT. TRANSPORTATION, COMMUNICATIONS AND UTILITIES	23	342,476	313,598	18,031.90
5080 5090	MACHINERY, EQUIPMENT AND SUPPLIES MISCELLANEOUS WHOLESALERS				
WHSL	TOT. WHOLESALE TRADE	9	169,500	59,677	3,431.45
5300 5310	GENERAL MERCHANDISE, EXCEPT DEPARTMENT STORES DEPARTMENT STORES	3	3,937	3,937	226.38
5400 5540 5600	RETAIL FOOD STORES GASOLINE SERVICE STATIONS APPAREL AND ACCESSORY STORES	З	58,868	38,795	2,230.72
5700	FURNITURE, HOME FURNISHINGS AND APPLIANCE STORES				
5800 5813	EATING AND DRINKING PLACES LIQUOR DISPENSERS - BY THE DRINK	3	53,702	53,702	3,087.86
5920	PACKAGE LIQUOR STORES	8	104,398	98,128	5,642.38
5990	MISCELLANEOUS RETAILERS	33	187,665	171,128	9,835.61
RETL	TOT. RETAIL TRADE	57	432,460	389,580	22,396.61
6300 6510 6550 FIRE	INSURANCE AGENTS, CARRIERS, BROKERS AND SERVICES REAL EST. OPER-LESR-AGT., ETC., AND TITLE ABSTRACT REAL ESTATE SUBDIVIDERS AND DEVELOPERS TOT. FINANCE, INSURANCE AND REAL ESTATE				
7000 7200	HOTELS, MOTELS, TRAILER PARKS AND OTHER LODGING PERSONAL SERVICES	5	95,696	95,376	5,484.09
7300	MISCELLANEOUS BUSINESS SERVICES	9	27,959	27,959	1,607.66
7500	AUTOMOBILE RENTAL, REPAIR AND OTHER SERVICES	4	40,399	39,815	2,289.36

* MONTHLY * * EDITED *

BUSINESS ACTIVITY REPORTED IN APRIL, 1997

LOCATION : 21-021 RMDR SIERRA CNTY

SIC CODE		NO. TAX RETURNS	TOTAL REPORTED GROSS RECEIPTS	TAXABLE GROSS RECEIPTS	REPORTED TAX DUE
7600 7900	MISCELLANEOUS REPAIR SERVICES AMUSEMENT AND RECREATION SERVICES	7	73,280	61,634	3,543.97
8010 8060	PHYSICIANS, DENTISTS AND OTHERS HOSPITALS AND OTHER HEALTH SERVICES	6	12,484	12,484	717.86
8600 8900 SERV	NONPROFIT MEMBERSHIP ORGANIZATIONS MISCELLANEOUS SERVICES TOT. SERVICES	3 21 60	7,833 99,330 426,855	7,833 90,769 400,893	450.40 5,219.25 23,051.39
9100 GOVT	FEDERAL GOVERNMENT - ALL OTHER TOT. GOVERNMENT				
TOT-	TOTAL FOR ALL INDUSTRIES IN THIS LOCATION	196	2,354,808	2,109,479	121,276.97
TEL-	INTERSTATE TELECOMMUNICATIONS	19	12,863	12,839	545.65

REPORT NO. 080

TAXATION AND REVENUE DEPARTMENT STATE OF NEW MEXICO COMBINED REVENUE SYSTEM ANALYSIS OF GROSS RECEIPTS TAX BY STANDARD INDUSTRIAL CLASSIFICATION

PAGE 301

RUN DATE: 05/12/97

RUN NUMBER: 910.00

* MONTHLY * * EDITED *

BUSINESS ACTIVITY REPORTED IN APRIL, 1997

LOCATION : 25-125 SOCORRO

SIC CODE		NO. TAX RETURNS	TOTAL REPORTED GROSS RECEIPTS	TAXABLE GROSS RECEIPTS	REPORTED TAX DUE
1500	GENERAL BUILDING CONTRACTORS				
1620	NON-BUILDING HEAVY CONTRACTORS, EXCEPT HIGHWAY	10	100 100	0.40 0.07	00 077 00
1700	SPECIAL TRADE CONTRACTORS	16	488,466	349,627	20,977.60
CONS	TOT. CONTRACT CONSTRUCTION	29	705,063	558,216	33,492.99
2400	LUMBER, WOOD AND PAPER PRODUCTS				
2700	PRINTING AND PUBLISHING	3	32,397	24,238	1,454.28
3400	PRIMARY METAL INDUST., FABRICATED METAL PRODUCTS	-			.,
3600	ELECTRICAL MACHINERY, EQUIPMENT AND SUPPLIES				
3700	TRANSPORTATION EQUIPMENT				
3900	MISCELLANEOUS MANUFACTURING	11	706,267	58,287	3,497.23
MFG-	TOT. MANUFACTURING	19	776,538	120,400	7,223.98
4100	LOCAL AND HIGHWAY PASSENGER TRANSPORTATION				
4100	MOTOR FREIGHT TRANS., WAREHOUSING, TRANS. SERVICES				
4810	TELEPHONE AND TELEGRAPH COMMUNICATIONS	29	217,254	214,963	12,897.69
4900	ELECTRIC WATER AND SANITARY SERVICE UTILITIES	20	211,204	214,000	12,001.00
TCU-	TOT. TRANSPORTATION, COMMUNICATIONS AND UTILITIES	34	711,167	518,909	31,134.45
5010	MOTOR VEHICLES AND AUTOMOTIVE EQUIPMENT				
5020	DRUGS, CHEMICALS AND ALLIED PRODUCTS	3	1,252	1,252	75.10
5040	GROCERIES AND RELATED PRODUCTS				
5080	MACHINERY, EQUIPMENT AND SUPPLIES	17	221 281	185,758	11,145.60
5090 5092	MISCELLANEOUS WHOLESALERS PETROLEUM AND PETROLEUM PRODUCTS	17	321,281	185,758	11,145.60
WHSL	TOT. WHOLESALE TRADE	25	435,109	228,197	13,691.93
WIIJE	TOT. WHOLESALE TRADE	20	400,100	220, 101	10,001100
5200	BUILDING MATERIALS				
5251	HARDWARE STORES	3	115,663	85,822	5,149.32
5300	GENERAL MERCHANDISE, EXCEPT DEPARTMENT STORES	7	596,767	420,704	25,242.23
5310	DEPARTMENT STORES	_			
5400	RETAIL FOOD STORES	5	1,154,902	980,270	58,816.16
5510	MOTOR VEHICLE DEALERS	-	70 045	E0.0E0	2 5 4 2 0 2
5540 5599	GASOLINE SERVICE STATIONS MISCELLANEOUS VEHICLE AND AUTO ACCESSORY DEALERS	5	72,345	59,050	3,543.02
5600	APPAREL AND ACCESSORY STORES	3	1,044	1,044	62.65
5700	FURNITURE, HOME FURNISHINGS AND APPLIANCE STORES	5	1,044	1,044	02.05
5800	EATING AND DRINKING PLACES	13	216,215	216,032	12,961.96
5813	LIQUOR DISPENSERS - BY THE DRINK	7	165,262	165, 130	9,907.83
5910	DRUG AND PROPRIETARY STORES		-		
5990	MISCELLANEOUS RETAILERS	32	234,676	202,233	12,130.93
RETL	TOT. RETAIL TRADE	84	2,899,771	2,356,566	141,390.92

* MONTHLY * * EDITED *

BUSINESS ACTIVITY REPORTED IN APRIL, 1997

LOCATION : 25-125 SOCORRO

SIC CODE		NO. TAX RETURNS	TOTAL REPORTED GROSS RECEIPTS	TAXABLE GROSS RECEIPTS	REPORTED TAX DUE
6000 6100 6200 6300	BANKS CREDIT AGENCIES, EXCEPT BANKS AND S-AND-L ASSOC. SECUTY. AND COMDTY. BROKERS, DELRS., EXCGS., SERV. INSURANCE AGENTS, CARRIERS, BROKERS AND SERVICES	3	64,739	61,900	3,714.00
6510 6550	REAL EST. OPER-LESR-AGT., ETC., AND TITLE ABSTRACT REAL ESTATE SUBDIVIDERS AND DEVELOPERS	3	17,158	17,158	1,029.47
FIRE	TOT. FINANCE, INSURANCE AND REAL ESTATE	10	88,203	85,364	5,121.81
7000 7200	HOTELS, MOTELS, TRAILER PARKS AND OTHER LODGING PERSONAL SERVICES	9 12	260,096 11,321	259,416	15,564.95
7300	MISCELLANEOUS BUSINESS SERVICES	19		11,321	679.25
7500			240,323	133,301	7,998.06
7600	AUTOMOBILE RENTAL, REPAIR AND OTHER SERVICES	12	89,522	84,175	5,050.52
7900	MISCELLANEOUS REPAIR SERVICES AMUSEMENT AND RECREATION SERVICES	4	37,111	33,644	2,018.63
8010	PHYSICIANS, DENTISTS AND OTHERS	5	138,982	138,647	8,318.80
8060	HOSPITALS AND OTHER HEALTH SERVICES	4	36,460	36,448	2,186.88
8100	LEGAL SERVICES	4	28,601	28,601	1,716.09
8200	EDUCATIONAL SERVICES	-	20,001	20,001	1,718.09
8600	NONPROFIT MEMBERSHIP ORGANIZATIONS				
8900	MISCELLANEOUS SERVICES	47	309,303	280,958	16.857.53
8910	ENGINEERING AND ARCHITECTURAL SERVICES	3	35,853	35,853	2,151.16
SERV	TOT. SERVICES	124	1,275,993	1, 130, 784	67,847.12
9393	LOCAL GOVERNMENT - MUNICIPALITIES				
GOVT	TOT. GOVERNMENT				
9999	NONCLASSIFIABLE ESTABLISHMENTS - (SERVICES)				
тот-	TOTAL FOR ALL INDUSTRIES IN THIS LOCATION	328	7,210,337	E 393 850	017 000 40
		320	7,210,337	5,283,856	317,028.40
TEL-	INTERSTATE TELECOMMUNICATIONS	24	75,270	74,294	3,157.52
				· · , _ - ·	5, 10, 102

REPORT	NO.	080
--------	-----	-----

* MONTHLY * * EDITED *

BUSINESS ACTIVITY REPORTED IN APRIL, 1997

LOCATION : 25-162 SOCORRO INDUSTR PK

SIC	NO. TAX	TOTAL REPORTED	TAXABLE	REPORTED
CODE	RETURNS	GROSS RECEIPTS	GROSS RECEIPTS	TAX DUE

1500 GENERAL BUILDING CONTRACTORS CONS TOT. CONTRACT CONSTRUCTION

4810 TELEPHONE AND TELEGRAPH COMMUNICATIONS TCU-TOT. TRANSPORTATION, COMMUNICATIONS AND UTILITIES

8010 PHYSICIANS, DENTISTS AND OTHERS SERV TOT. SERVIĆES

TOT- TOTAL FOR ALL INDUSTRIES IN THIS LOCATION 4	12,	,229 12.	. 229 680	0.25
--	-----	----------	-----------	------

REPORT	NO.	080
--------	-----	-----

PAGE 304 RUN DATE: 05/12/97 RUN NUMBER: 910.00

* MONTHLY * * EDITED *

BUSINESS ACTIVITY REPORTED IN APRIL, 1997

LDCATION : 25-221 MAGDALENA

SIC CODE		NO. TAX RETURNS	TOTAL REPORTED GROSS RECEIPTS	TAXABLE GROSS RECEIPTS	REPORTED TAX DUE
1500 1700 CONS	GENERAL BUILDING CONTRACTORS SPECIAL TRADE CONTRACTORS TOT. CONTRACT CONSTRUCTION	3 3 6	50 2,342 2,392	50 2,121 2,171	3.00 127.24 130.24
3600 3900 MFG-	ELECTRICAL MACHINERY,EQUIPMENT AND SUPPLIES MISCELLANEOUS MANUFACTURING TOT. MANUFACTURING				
48 10 4900 TCU-	TELEPHONE AND TELEGRAPH COMMUNICATIONS ELECTRIC WATER AND SANITARY SERVICE UTILITIES TOT. TRANSPDRTATION, COMMUNICATIONS AND UTILITIES	9	35,553	27,977	1,678.63
5090 5092 WHSL	MISCELLANEOUS WHOLESALERS PETROLEUM AND PETROLEUM PRODUCTS TOT. WHOLESALE TRADE				1,010100
5300 5400 5540 5600 5700 5800 5813 5990	GENERAL MERCHANDISE, EXCEPT DEPARTMENT STORES RETAIL FOOD STORES GASOLINE SERVICE STATIONS APPAREL AND ACCESSORY STORES FURNITURE, HOME FURNISHINGS AND APPLIANCE STORES EATING AND DRINKING PLACES LIQUOR DISPENSERS - BY THE DRINK MISCELLANEOUS RETAILERS	9	7.638	5,397	202.82
RETL	TOT. RETAIL TRADE	20	179,416	145,060	323.83 8,703.61
6000 6510 6700 FIRE	BANKS REAL EST. OPER-LESR-AGT., ETC., AND TITLE ABSTRACT HOLDING AND OTHER INVESTMENT COMPANIES TOT. FINANCE, INSURANCE AND REAL ESTATE	_			
		3	10,059	6,078	364.68
7000 7200 7300 7500	HOTELS, MOTELS, TRAILER PARKS AND OTHER LODGING PERSONAL SERVICES MISCELLANEOUS BUSINESS SERVICES AUTOMOBILE RENTAL, REPAIR AND OTHER SERVICES	3	6,862	6,578	394.68
8900 SERV	MISCELLANEOUS SERVICES TOT. SERVICES	10 17	24,009 35,259	11,555 22,521	693.32 1,351.27
тот-	TOTAL FOR ALL INDUSTRIES IN THIS LOCATION	58	199,706	213,156	12,789.35
TEL-	INTERSTATE TELECOMMUNICATIONS	6	3,742	3,741	158.98

* MONTHLY * * EDITED *

BUSINESS ACTIVITY REPORTED IN APRIL, 1997

LOCATION : 25-025 RMDR SOCORRO CNTY

SIC CODE		NO. TAX RETURNS	TOTAL REPORTED GROSS RECEIPTS	TAXABLE GROSS RECEIPTS	REPORTED TAX DUE
0100 0700 AGRI	AGRICULTURAL PRODUCTION AGRICULTURAL SERVICES TOT. AGRICULTURE	3	179,414	179,414	9,979.90
1389 MINE	OIL AND GAS FIELD SERVICES, EXCEPT DRILLING TOT. MINING				
1500 1610 1620	GENERAL BUILDING CONTRACTORS HIGHWAY CONTRACTORS NON-BUILDING HEAVY CONTRACTORS, EXCEPT HIGHWAY	7	161,991	161,991	9,010.76
1700 CONS	SPECIAL TRADE CONTRACTORS Tot. Contract construction	10 21	356,075 1,121,005	349,485 1,114,415	19,440.11 61,989.35
2700 3400 3600 3700	PRINTING AND PUBLISHING PRIMARY METAL INDUST., FABRICATED METAL PRODUCTS ELECTRICAL MACHINERY,EQUIPMENT AND SUPPLIES TRANSPORTATION EQUIPMENT				
3900 MFG-	MISCELLANEOUS MANUFACTURING TOT. MANUFACTURING	4 9	25,934 298,334	81 269,861	4.48 15,011.01
4 100 48 10 4900	LOCAL AND HIGHWAY PASSENGER TRANSPORTATION TELEPHONE AND TELEGRAPH COMMUNICATIONS ELECTRIC WATER AND SANITARY SERVICE UTILITIES	16	75,220	74,774	4,159.31
TCU-	TOT. TRANSPORTATION, COMMUNICATIONS AND UTILITIES	22	611,305	444,921	24,748.74
5090 WHSL	MISCELLANEOUS WHOLESALERS TOT. WHOLESALE TRADE				
5200 5300	BUILDING MATERIALS GENERAL MERCHANDISE, EXCEPT DEPARTMENT STORES				
5400 5540 5700	RETAIL FOOD STORES GASOLINE SERVICE STATIONS FURNITURE, HOME FURNISHINGS AND APPLIANCE STORES	4	52,327	49,352	2,745.19
5800 5920	EATING AND DRINKING PLACES PACKAGE LIQUOR STORES	5	377,598	100,089	5,567.44
5990	MISCELLANEOUS RETAILERS	17	66.221	40,000	
RETL	TOT. RETAIL TRADE	31		40,869	2,273.35
		31	520,528	214,509	11,932.09
6510	REAL EST. OPER-LESR-AGT., ETC., AND TITLE ABSTRACT	5	24,000	04 407	
FIRE	TOT. FINANCE, INSURANCE AND REAL ESTATE	5	34,203	34,187	1,901.67
	TOTT TELENOL, THOURANDE AND REAL EDIATE	5	34,203	34,187	1,901.67
7000 7200	HOTELS, MOTELS, TRAILER PARKS AND OTHER LODGING PERSONAL SERVICES				
7300	MISCELLANEOUS BUSINESS SERVICES	6	39,712	35,786	1,990.62

PAGE 306 RUN DATE: 05/12/97 RUN NUMBER: 910.00

* MONTHLY * * EDITED *

BUSINESS ACTIVITY REPORTED IN APRIL, 1997

LOCATION : 25-025 RMDR SOCORRO CNTY

SIC		NO. TAX RETURNS	TOTAL REPORTED GROSS RECEIPTS	TAXABLE GROSS RECEIPTS	REPORTED TAX DUE
7500 7600 8010 8900 SERV	AUTOMOBILE RENTAL, REPAIR AND OTHER SERVICES MISCELLANEOUS REPAIR SERVICES PHYSICIANS, DENTISTS AND OTHERS MISCELLANEOUS SERVICES TOT. SERVICES	3 3 19 35	20,587 76,191 318,273 457,641	19,745 72,978 303,722 435,109	1,098.30 4,059.42 16,894.55 24,202.92
TOT-	TOTAL FOR ALL INDUSTRIES IN THIS LOCATION	130	3,218,893	2,688,878	149,568.87
TEL-	INTERSTATE TELECOMMUNICATIONS	16	25,520	25,504	1,083.92

REPORT NO. 080

TAXATION AND REVENUE DEPARTMENT STATE OF NEW MEXICO COMBINED REVENUE SYSTEM ANALYSIS OF GROSS RECEIPTS TAX BY STANDARD INDUSTRIAL CLASSIFICATION

* MONTHLY * * EDITED *

> BUSINESS ACTIVITY REPORTED IN APRIL, 1997

LOCATION : 20-126 TAOS

SIC CODE 0700 AGRI	AGRICULTURAL SERVICES Tot. Agriculture	NO. TAX RETURNS	TOTAL REPORTED GROSS RECEIPTS	TAXABLE GROSS RECEIPTS	REPORTED TAX DUE
1500 1610 1620	GENERAL BUILDING CONTRACTORS HIGHWAY CONTRACTORS NON-BUILDING HEAVY CONTRACTORS, EXCEPT HIGHWAY	36	548,304	325,667	22,389.60
1700 CONS	SPECIAL TRADE CONTRACTORS TOT. CONTRACT CONSTRUCTION	45 85	437,727 1,115,584	173,595 619,253	11,934.68 42,573.72
2000 2300 2400	FOOD AND KINDRED PRODUCTS, EXCEPT MEAT PRODUCTS APPAREL AND TEXTILE MILL PRODUCTS LUMBER, WOOD AND PAPER PRODUCTS	5 9	132,490 110,512	27,122 6,736	1,864.68 463.09
2700 3200 3400 3600	PRINTING AND PUBLISHING STONE, CLAY, GLASS, AND CONCRETE PRODUCTS PRIMARY METAL INDUST., FABRICATED METAL PRODUCTS ELECTRICAL MACHINERY,EQUIPMENT AND SUPPLIES	0	245-	245-	16.83-
3700 3900 MFG-	TRANSPORTATION EQUIPMENT MISCELLANEOUS MANUFACTURING TOT. MANUFACTURING	25 47	233,453 656,818	89,370 268,675	6,144.23 18,471.42
4100 4200 4810 4830 4900	LOCAL AND HIGHWAY PASSENGER TRANSPORTATION MOTOR FREIGHT TRANS., WAREHOUSING, TRANS. SERVICES TELEPHONE AND TELEGRAPH COMMUNICATIONS RADIO AND TELEVISION BROADCASTING ELECTRIC WATER AND SANITARY SERVICE UTILITIES	3 30 5	13,580 376,853 101,280	13,580 375,734 101,280	933.63 25,831.36 6,962.98
4920 TCU-	GAS UTILITIES TOT. TRANSPORTATION, COMMUNICATIONS AND UTILITIES	42	748,019	689,460	47,400.03
5010 5040 5070 5080 5090	MOTOR VEHICLES AND AUTOMOTIVE EQUIPMENT GROCERIES AND RELATED PRODUCTS HARDWARE, PLUMBING AND HEATING EQUIP. AND SUPPLIES MACHINERY, EQUIPMENT AND SUPPLIES MISCELLANEOUS WHOLESALERS	28	361,753	24.795-	1 007 54
5092 WHSL	PETROLEUM AND PETROLEUM PRODUCTS TOT. WHOLESALE TRADE	36	442,566	24,755-	1,697.51- 1,805.74
5200 5251	BUILDING MATERIALS HARDWARE STORES	10	582,836	367,906	25,293.55
5300 5310 5400 5510 5540	GENERAL MERCHANDISE, EXCEPT DEPARTMENT STORES DEPARTMENT STORES RETAIL FOOD STORES MOTOR VEHICLE DEALERS GASOLINE SERVICE STATIONS	8 4 11 3 3	102,375 290,464 3,352,292 200,108 370,626	72,401 267,254 2,990,489 128,743 84,718	4,977.57 18,373.70 205,596.10 8,851.08 5,824.35

PAGE 307 RUN DATE: 05/12/97 RUN NUMBER: 910.00

PAGE 308 RUN DATE: 05/12/97 RUN NUMBER: 910.00

* MONTHLY * * EDITED *

BUSINESS ACTIVITY REPORTED IN APRIL, 1997

TAOS LOCATION : 20-126

SIC CODE		NO. TAX RETURNS	TOTAL REPORTED GROSS RECEIPTS	TAXABLE GROSS RECEIPTS	REPORTED TAX DUE
5599 5600 5700 5800 5813 5990 RETL	MISCELLANEOUS VEHICLE AND AUTO ACCESSORY DEALERS APPAREL AND ACCESSORY STORES FURNITURE, HOME FURNISHINGS AND APPLIANCE STORES EATING AND DRINKING PLACES LIQUOR DISPENSERS - BY THE DRINK MISCELLANEOUS RETAILERS TOT. RETAIL TRADE	16 6 27 3 168 263	460,480 47,199 881,758 92,492 4,672,834 11,241,693	458,654 35,966 868,933 90,572 3,741,325 9,248,986	31,532.47 2,472.68 59,736.67 6,226.82 257,202.07 635,851.28
6000 6300 6510 FIRE	BANKS INSURANCE AGENTS, CARRIERS, BROKERS AND SERVICES REAL EST. OPER-LESR-AGT., ETC., AND TITLE ABSTRACT TOT. FINANCE, INSURANCE AND REAL ESTATE	3 6 9 18	255,963 152,365 49,900 458,228	120,346 33,468 23,003 176,817	8,273.81 2,300.92 1,581.44 12,156.17
7000 7200 7300 7500 7600	HOTELS, MOTELS, TRAILER PARKS AND OTHER LODGING PERSONAL SERVICES MISCELLANEOUS BUSINESS SERVICES AUTOMOBILE RENTAL, REPAIR AND OTHER SERVICES MISCELLANEOUS REPAIR SERVICES	20 36 20 17 7	653,435 164,886 327,246 229,683 49,226	630,935 164,878 315,990 202,336 42,804	43,376.79 11,335.27 21,724.32 13,910.57 2,942.77
7900 8010 8060 8100 8200 8600	AMUSEMENT AND RECREATION SERVICES PHYSICIANS, DENTISTS AND OTHERS HOSPITALS AND OTHER HEALTH SERVICES LEGAL SERVICES EDUCATIONAL SERVICES NONPROFIT MEMBERSHIP ORGANIZATIONS	20 11 18 6	289,460 388,488 176,988 73,538	289,433 388,488 171,287 30,421	19,898.55 26,708.57 11,775.97 2,091.45
8900 8910 SERV	MISCELLANEOUS SERVICES ENGINEERING AND ARCHITECTURAL SERVICES TOT. SERVICES	124 283	1,357,604 3,733,345	1,045,064 3,304,428	71,848.17 227,179.32
9396 GOVT	LOCAL GOVERNMENT - SPECIAL DISTRICTS AND OTHER TOT. GOVERNMENT				
9999	NONCLASSIFIABLE ESTABLISHMENTS - (SERVICES)	3	16,900	1,054	72.46
T 0T -	TOTAL FOR ALL INDUSTRIES IN THIS LOCATION	780	18,412,221	14,333,903	985,446.02
TEL-	INTERSTATE TELECOMMUNICATIONS	23	80,219	80,130	3,405.51

	REP	ORT	NO.	080
--	-----	-----	-----	-----

PAGE 309 RUN DATE: 05/12/97 RUN NUMBER: 910.00

* MONTHLY * * EDITED *

BUSINESS ACTIVITY REPORTED IN APRIL, 1997

LOCATION : 20-160 QUESTA AIRPORT

SIC	NO. TAX	TOTAL REPORTED	TAXABLE	REPORTED
CODE	RETURNS	GROSS RECEIPTS	GROSS RECEIPTS	TAX DUE

- 4810 TELEPHONE AND TELEGRAPH COMMUNICATIONS TCU- TOT. TRANSPORTATION, COMMUNICATIONS AND UTILITIES
- 5592 MOBILE HOME DEALERS RETL TOT. RETAIL TRADE

TOT- TOTAL FOR ALL INDUSTRIES IN THIS LOCATION 2 75,481 75,481 4,764.75

REPORT	NO	080

PAGE 310 RUN DATE: 05/12/97 RUN NUMBER: 910.00

*	MONTHLY *
*	EDITED *

BUSINESS ACTIVITY REPORTED IN APRIL, 1997

LOCATION : 20-163 TAOS AIRPORT

SIC	NO. TAX	TOTAL REPORTED	TAXABLE	REPORTED
CODE	RETURNS	GROSS RECEIPTS	GROSS RECEIPTS	
			GROSS RECEIPIS	TAX DUE

1500 GENERAL BUILDING CONTRACTORS CONS TOT. CONTRACT CONSTRUCTION

- 2400 LUMBER, WOOD AND PAPER PRODUCTS MFG- TOT. MANUFACTURING
- 4810 TELEPHONE AND TELEGRAPH COMMUNICATIONS TCU- TOT. TRANSPORTATION, COMMUNICATIONS AND UTILITIES

5990 MISCELLANEOUS RETAILERS RETL TOT, RETAIL TRADE

7500	AUTOMOBILE RENTAL, REPAIR AND OTHER SERVICES
8010	PHYSICIANS, DENTISTS AND OTHERS
8900	MISCELLANEOUS SERVICES
SERV	TOT. SERVICES

SERV	TOT. SERVICES	3	14,886	14,886	939.68
TOT-	TOTAL FOR ALL INDUSTRIES IN THIS LOCATION	7	109,479	79,013	4,987.68
TEL-	INTERSTATE TELECOMMUNICATIONS	1	202	202	8.60

REPORT	NO.	080
--------	-----	-----

- - -

TAXATION AND REVENUE DEPARTMENT STATE OF NEW MEXICO COMBINED REVENUE SYSTEM ANALYSIS OF GROSS RECEIPTS TAX BY STANDARD INDUSTRIAL CLASSIFICATION

PAGE 311 RUN DATE: 05/12/97 RUN NUMBER: 910.00

* MONTHLY * * EDITED *

LOCATION	:	20-222	QUESTA
----------	---	--------	--------

SIC CODE		NO. TAX RETURNS	TOTAL REPORTED GROSS RECEIPTS	TAXABLE GROSS RECEIPTS	REPORTED TAX DUE
1500 1700 CONS	GENERAL BUILDING CONTRACTORS SPECIAL TRADE CONTRACTORS TOT. CONTRACT CONSTRUCTION	3 8 11	17,197 30,832 48,029	12,613 18,523 31,137	867.17 1,273.47 2,140.64
2400 3600 3900 MFG-	LUMBER, WOOD AND PAPER PRODUCTS ELECTRICAL MACHINERY,EQUIPMENT AND SUPPLIES MISCELLANEOUS MANUFACTURING TOT. MANUFACTURING				2, 140.04
4810 4900 4920 TCU-	TELEPHONE AND TELEGRAPH COMMUNICATIONS ELECTRIC WATER AND SANITARY SERVICE UTILITIES GAS UTILITIES TOT. TRANSPORTATION, COMMUNICATIONS AND UTILITIES	19	124,784		
5040 5070 5080 5090	GROCERIES AND RELATED PRODUCTS HARDWARE, PLUMBING AND HEATING EQUIP. AND SUPPLIES MACHINERY, EQUIPMENT AND SUPPLIES MISCELLANEOUS WHOLESALERS		124,764	102,140	7,022.12
WHSL	TOT. WHOLESALE TRADE	6 10	12,377 15,098	7,128 9,509	490.03 653.72
5200 5300 5310 5400	BUILDING MATERIALS GENERAL MERCHANDISE, EXCEPT DEPARTMENT STORES DEPARTMENT STORES	4	8,869	7,961	547.31
5540 5600 5813	RETAIL FOOD STORES GASOLINE SERVICE STATIONS APPAREL AND ACCESSORY STORES LIQUOR DISPENSERS - BY THE DRINK	4 3	145,637 7,290	129,093 7,290	8,875.11 501.21
5990 RETL	MISCELLANEOUS RETAILERS TOT. RETAIL TRADE	13 29	65,780 350,530	62,745 298,264	4,313.72 20,505.65
6000 F I R E	BANKS TOT. FINANCE, INSURANCE AND REAL ESTATE				
7200 7300 7500 7600	PERSONAL SERVICES MISCELLANEOUS BUSINESS SERVICES AUTOMOBILE RENTAL, REPAIR AND OTHER SERVICES MISCELLANEOUS REPAIR SERVICES	З	2,653	2,386	164.02
8010 8900 SERV	PHYSICIANS, DENTISTS AND OTHERS MISCELLANEOUS SERVICES TOT. SERVICES	3 8 19	15,431 23,809 164,646	15,431 20,604 161,174	1,060.91 1,416.55 11,080.70

REPORT NO. 080 * MONTHLY * * EDITED *	STAT	ND REVENUE DEP E OF NEW MEXIC IED REVENUE SYS X BY STANDARD	O TEM	ICATION	PAGE 312 RUN DATE: 05/12/97 RUN NUMBER: 910.00
	BUSINESS ACTIVITY	REPORTED IN	APRIL, 1997		
LOCATION : 20-222	QUESTA				
SIC CODE		NO. TAX RETURNS	TOTAL REPORTED GROSS RECEIPTS	TAXABLE GROSS RECEIPTS	REPORTED TAX DUE
TOT- TOTAL FOR ALL I	NDUSTRIES IN THIS LOCATION	92	710,349	605,947	41,658.81
TEL- INTERSTATE TELE	COMMUNICATIONS	13	8,221	8,213	349.03

PAGE 313 RUN DATE: 05/12/97 RUN NUMBER: 910.00

* MONTHLY * * EDITED *

BUSINESS ACTIVITY REPORTED IN APRIL, 1997

LOCATION : 20-317 RED RIVER

SIC CODE		NO. TAX RETURNS	TOTAL REPORTED GROSS RECEIPTS	TAXABLE GROSS RECEIPTS	REPORTED TAX DUE
1500 1620 1700 CONS	GENERAL BUILDING CONTRACTORS NON-BUILDING HEAVY CONTRACTORS, EXCEPT HIGHWAY SPECIAL TRADE CONTRACTORS TOT. CONTRACT CONSTRUCTION	8 12	31,692 47,117	9,378 24,804	644.75 1,705.28
2400 3600 MFG-	LUMBER, WOOD AND PAPER PRODUCTS ELECTRICAL MACHINERY,EQUIPMENT AND SUPPLIES TOT. MANUFACTURING				
4500 4810 4900 4920	AIR TRANSPORTATION TELEPHONE AND TELEGRAPH COMMUNICATIONS ELECTRIC WATER AND SANITARY SERVICE UTILITIES GAS UTILITIES	19	28,294	28,294	1,945.23
TCU-	TOT. TRANSPORTATION, COMMUNICATIONS AND UTILITIES	23	287,487	281,463	19,350.60
5020 5090 WHSL	DRUGS, CHEMICALS AND ALLIED PRODUCTS MISCELLANEOUS WHOLESALERS TOT. WHOLESALE TRADE				
5300 5310	GENERAL MERCHANDISE, EXCEPT DEPARTMENT STORES	4	3,336	3,336	229.36
5400 5510 5600	RETAIL FOOD STORES MOTOR VEHICLE DEALERS APPAREL AND ACCESSORY STORES	4	387,518	380,024	26,126.68
5800 5813	EATING AND DRINKING PLACES LIQUOR DISPENSERS - BY THE DRINK	3	84,424	84,424	5,804.14
5990 RETL	MISCELLANEOUS RETAILERS TOT. RETAIL TRADE	23 38	1,001,504 1,504,633	999,215 1,494,824	68,696.05 102,769.18
6100 6510	CREDIT AGENCIES, EXCEPT BANKS AND S-AND-L ASSOC. REAL EST. OPER-LESR-AGT., ETC., AND TITLE ABSTRACT				
FIRE	TOT. FINANCE, INSURANCE AND REAL ESTATE	3	75,620	75,620	5,198.88
7000 7200 7500 7900 8010	HOTELS, MOTELS, TRAILER PARKS AND OTHER LODGING PERSONAL SERVICES AUTOMOBILE RENTAL, REPAIR AND OTHER SERVICES AMUSEMENT AND RECREATION SERVICES PHYSICIANS, DENTISTS AND OTHERS	19 4	363,027 6,139	363,015 6,139	24,957.26 422.06
8600	NONPROFIT MEMBERSHIP ORGANIZATIONS	3	88,827	88,827	6,106.89
8900 8910	MISCELLANEOUS SERVICES ENGINEERING AND ARCHITECTURAL SERVICES	20	232,658	232,179	15,962.29
SERV	TOT. SERVICES	52	752,687	752,107	51,707.36

REPORT ND. 080 * Monthly * * Edited *	TAXATION AND REVENUE DEPARTMENT STATE OF NEW MEXICO COMBINED REVENUE SYSTEM ANALYSIS OF GROSS RECEIPTS TAX BY STANDARD INDUSTRIAL CLASSIFICATION				
	BUSINESS ACTIVITY	REPORTED IN	APRIL, 1997		
LOCATION : 20-317	RED RIVER				
SIC CODE		NO. TAX RETURNS	TOTAL REPORTED GROSS RECEIPTS	TAXABLE GROSS RECEIPTS	REPORTED TAX DUE
TOT- TOTAL FOR ALL IN	NDUSTRIES IN THIS LOCATION	132	2,692,186	2,641,423	181,597.87
TEL- INTERSTATE TELEC	COMMUNICATIONS	16	7,869	7,864	334.23

		ATION AND REVENUE DEF STATE OF NEW MEXIC COMBINED REVENUE SYS PTS TAX BY STANDARD		ICATION	PAGE 315 RUN DATE: 05/12/97 RUN NUMBER: 910.00
	BUSINESS AC	TIVITY REPORTED IN	APRIL, 1997		
LOCATIO	DN : 20-414 TAOS SKI VALLEY				
SIC CODE		NO. TAX Returns	TOTAL REPORTED GROSS RECEIPTS	TAXABLE GROSS RECEIPTS	REPORTED TAX DUE
1500 1700 CONS	GENERAL BUILDING CONTRACTORS SPECIAL TRADE CONTRACTORS TOT. CONTRACT CONSTRUCTION				
4900	TELEPHONE AND TELEGRAPH COMMUNICATIONS ELECTRIC WATER AND SANITARY SERVICE UTILITIE TOT. TRANSPORTATION, COMMUNICATIONS AND UTIL	S ITIES			
5080 5090 WHSL	MACHINERY, EQUIPMENT AND SUPPLIES MISCELLANEOUS WHOLESALERS TOT. WHOLESALE TRADE	5	2,094	376	25.82
5600 5700 5800	BUILDING MATERIALS APPAREL AND ACCESSORY STORES FURNITURE, HOME FURNISHINGS AND APPLIANCE ST EATING AND DRINKING PLACES LIQUOR DISPENSERS - BY THE DRINK	ORES			
5990	MISCELLANEOUS RETAILERS TOT. RETAIL TRADE	4 1 1	473,359 1,182,721	472,959 1,176,609	32,515.94 80,891.86
6510 FIRE	REAL EST. OPER-LESR-AGT., ETC., AND TITLE AB TOT. FINANCE, INSURANCE AND REAL ESTATE	STRACT 3 3	184,216 184,216	184,216 184,216	12,664.84 12,664.84
7200 7300 7600 7900	HOTELS, MOTELS, TRAILER PARKS AND OTHER LODG PERSONAL SERVICES MISCELLANEOUS BUSINESS SERVICES MISCELLANEOUS REPAIR SERVICES AMUSEMENT AND RECREATION SERVICES	ING 6 3 3	923,195 143,205 722	913,530 143,205 722	63,121.91 9,528.63 49.61
8900	MISCELLANEOUS SERVICES TOT. SERVICES	10 25	243,713 4,768,174	232,836 4,738,161	15,997.66 325,738.72
TOT-	TOTAL FOR ALL INDUSTRIES IN THIS LOCATION	49	6,394,191	6,356,348	436,989.10

REPORT NO.	080
------------	-----

.

* MONTHLY * * EDITED *

LOCATION : 2	20-020	RMDR TAOS	CNTY
SIC			

SIC CODE		NO. TAX Returns	TOTAL REPORTED GROSS RECEIPTS	TAXABLE GROSS RECEIPTS	REPORTED TAX DUE
0 100 0 700 A GR I	AGRICULTURAL PRODUCTION AGRICULTURAL SERVICES TOT. AGRICULTURE				
1000 MINE	METAL MINING, EXCEPT COPPER, URANIUM, MOLYBDENUM Tot. Mining				
1500 1610 1620	GENERAL BUILDING CONTRACTORS HIGHWAY CONTRACTORS	58	979,949	872,163	55,055.26
1700	NON-BUILDING HEAVY CONTRACTORS, EXCEPT HIGHWAY SPECIAL TRADE CONTRACTORS				
CONS		58	779,897	497,575	31,409.47
CUNS	TOT. CONTRACT CONSTRUCTION	121	1,873,093	1,452,745	91,704.54
2400 2700	LUMBER, WOOD AND PAPER PRODUCTS PRINTING AND PUBLISHING	4	16,155	9,821	619.97
2900	PETROLEUM REFINING AND RELATED INDUSTRIES				
3200	STONE, CLAY, GLASS, AND CONCRETE PRODUCTS	3	22,197	10,605	669.46
3400	PRIMARY METAL INDUST., FABRICATED METAL PRODUCTS	3	16,771	1,368	669.46
3600	ELECTRICAL MACHINERY, EQUIPMENT AND SUPPLIES	•	10,771	1,500	86.36
3900	MISCELLANEOUS MANUFACTURING	13	130,264	14,743	000.07
MFG-	TOT. MANUFACTURING	28	307,237	68,679	930.67
		20	307,237	68,675	4,335.35
4100	LOCAL AND HIGHWAY PASSENGER TRANSPORTATION				
4200	MOTOR FREIGHT TRANS., WAREHOUSING, TRANS. SERVICES				
4810	TELEPHONE AND TELEGRAPH COMMUNICATIONS	22	470 005	400 404	
4830	RADIO AND TELEVISION BROADCASTING	22	472,905	468,134	29,550.94
4900	ELECTRIC WATER AND SANITARY SERVICE UTILITIES	4	1 055 000		
4920	GAS UTILITIES	4	1,255,206	1,210,589	76,418.42
TCU-	TOT. TRANSPORTATION, COMMUNICATIONS AND UTILITIES	33	2 070 022	1 070 000	
	Common Carrent Contraction of Common Carrows And Chilling		2,070,032	1,979,988	124,986.74
5040	GROCERIES AND RELATED PRODUCTS				
5070	HARDWARE, PLUMBING AND HEATING EQUIP. AND SUPPLIES				
5080	MACHINERY, EQUIPMENT AND SUPPLIES				
5090	MISCELLANEOUS WHOLESALERS	13	407.000		
WHSL	TOT. WHOLESALE TRADE	13	187,288	15,125	954.74
		17	192,675	15,162	957.11
5200	BUILDING MATERIALS	5	100 100	0.0 / 0.7	
5300	GENERAL MERCHANDISE, EXCEPT DEPARTMENT STORES	5	133,462	82,437	5,203.86
5310	DEPARTMENT STORES	5	48,618	44,393	2,802.28
5400	RETAIL FOOD STORES		100,000		
5540	GASOLINE SERVICE STATIONS	11	108,268	98,554	6,221.20
5600	APPAREL AND ACCESSORY STORES	6	590,450	99,320	6,269.58
5700	FURNITURE, HOME FURNISHINGS AND APPLIANCE STORES	3	203,290	151,342	9,553.47
5800	EATING AND DRINKING PLACES	3	7,970	6,674	421.27
5000	COLLING OND DIVINITING FLACED	11	216,487	216,487	13,665.77

PAGE 317 RUN DATE: 05/12/97 RUN NUMBER: 910.00

* MONTHLY * * EDITED *

LOCATION	:	20-020	RMDR	TAOS	CNTY	
----------	---	--------	------	------	------	--

SIC CODE		NO. TAX RETURNS	TOTAL REPORTED GROSS RECEIPTS	TAXABLE GROSS RECEIPTS	REPORTED TAX DUE
5813 5910 5920	LIQUOR DISPENSERS - BY THE DRINK DRUG AND PROPRIETARY STORES PACKAGE LIQUOR STORES	17	216,288	216,288	13,653.21
5990 RETL	MISCELLANEOUS RETAILERS TOT. RETAIL TRADE	83 147	1,002,598 2,529,809	801,814 1,719,687	50,611.86 108,552.60
6200 6300 6510 6550 6700 FIRE	SECUTY. AND COMDTY. BROKERS, DELRS., EXCGS., SERV. INSURANCE AGENTS, CARRIERS, BROKERS AND SERVICES REAL EST. OPER-LESR-AGT., ETC., AND TITLE ABSTRACT REAL ESTATE SUBDIVIDERS AND DEVELOPERS HOLDING AND OTHER INVESTMENT COMPANIES TOT. FINANCE, INSURANCE AND REAL ESTATE	11	242,726	56,980	3,596.83
	TOT PINANCE, INSORANCE AND REAL ESTATE	16	1,200,383	1,014,636	64,048.89
7000 7200 7500 7500 7900 8010 8060 8100 8600 8900 8910 SERV	HOTELS, MOTELS, TRAILER PARKS AND OTHER LODGING PERSONAL SERVICES MISCELLANEOUS BUSINESS SERVICES AUTOMOBILE RENTAL, REPAIR AND OTHER SERVICES MISCELLANEOUS REPAIR SERVICES AMUSEMENT AND RECREATION SERVICES PHYSICIANS, DENTISTS AND OTHERS HOSPITALS AND OTHER HEALTH SERVICES LEGAL SERVICES NONPROFIT MEMBERSHIP ORGANIZATIONS MISCELLANEOUS SERVICES ENGINEERING AND ARCHITECTURAL SERVICES TOT. SERVICES	40 19 23 5 6 5 72 4 208	468,283 120,347 192,275 57,724 14,191 63,680 46,233 475,130 33,696 1,542,328	468,283 113,728 155,524 57,479 13,716 61,661 46,233 405,371 33,446 1,426,210	29,560.36 7,179.11 9,817.48 3,628.33 865.82 3,892.34 2,918.44 25,589.06 2,111.30 90,029.53
9999	NONCLASSIFIABLE ESTABLISHMENTS - (SERVICES)				
TOT-	TOTAL FOR ALL INDUSTRIES IN THIS LOCATION	577	9,816,254	7,703,421	486,275.84
TEL-	INTERSTATE TELECOMMUNICATIONS	25	154,806	154,661	6,573.08

LOCATION	:	22-127	MOUNTAINAIR
----------	---	--------	-------------

SIC		NO. TAX RETURNS	TOTAL REPORTED GROSS RECEIPTS	TAXABLE GROSS RECEIPTS	REPORTED TAX DUE
1500 1700 CONS	GENERAL BUILDING CONTRACTORS SPECIAL TRADE CONTRACTORS TOT. CONTRACT CONSTRUCTION	4	25,019	19,377	1,211.08
3600 3900 MFG-	ELECTRICAL MACHINERY,EQUIPMENT AND SUPPLIES MISCELLANEOUS MANUFACTURING TOT. MANUFACTURING				
4200 4810 4900	MOTOR FREIGHT TRANS., WAREHOUSING, TRANS. SERVICES TELEPHONE AND TELEGRAPH COMMUNICATIONS ELECTRIC WATER AND SANITARY SERVICE UTILITIES	17	26,169	26,154	1,634.24
TCU-	TOT. TRANSPORTATION, COMMUNICATIONS AND UTILITIES	21	119,557	106,114	6,631.73
5060 5090 WHSL	ELECTRICAL GOODS AND HOUSEHOLD APPLIANCES MISCELLANEOUS WHOLESALERS TOT. WHOLESALE TRADE	3	86,974	46,421	2,901.31
5300 5599 5700 5800 5813	GENERAL MERCHANDISE, EXCEPT DEPARTMENT STORES MISCELLANEOUS VEHICLE AND AUTO ACCESSORY DEALERS FURNITURE, HOME FURNISHINGS AND APPLIANCE STORES EATING AND DRINKING PLACES LIQUOR DISPENSERS - BY THE DRINK	4	23,913	16,166	996.30
5990 RETL	MISCELLANEOUS RETAILERS TOT. RETAIL TRADE	10 21	145,120 225,129	74,971 147,232	4,685.70 9,187.96
6000 FIRE	BANKS TOT. FINANCE, INSURANCE AND REAL ESTATE				
7000 7200 7300	HOTELS, MOTELS, TRAILER PARKS AND OTHER LODGING PERSONAL SERVICES MISCELLANEOUS BUSINESS SERVICES				
7500 7600	AUTOMOBILE RENTAL, REPAIR AND OTHER SERVICES MISCELLANEOUS REPAIR SERVICES	3	2,858	2,851	178.17
8900 SERV	MISCELLANEOUS SERVICES TOT. SERVICES	5 13	9,565 38,687	9,563 38,419	597.70 2,401.20
TOT-	TOTAL FOR ALL INDUSTRIES IN THIS LOCATION	66	502,770	364,265	22,752.12
TEL-	INTERSTATE TELECOMMUNICATIONS	16	7,058	7,051	299.66

REPORT NO. 08	80	
---------------	----	--

PAGE 319 RUN DATE: 05/12/97 RUN NUMBER: 910.00

* MONTHLY * * EDITED *

BUSINESS ACTIVITY REPORTED IN APRIL, 1997

LOCATION : 22-159 MORIARTY AIRPORT

.

SIC	NO. TAX TOTAL REF	PORTED TAXABLE	REPORTED
CODE	RETURNS GROSS REC	CEIPTS GROSS RECEIPTS	TAX DUE

5700 FURNITURE, HOME FURNISHINGS AND APPLIANCE STORES 5990 MISCELLANEOUS RETAILERS RETL TOT. RETAIL TRADE

7300 MISCELLANEOUS BUSINESS SERVICES 8900 MISCELLANEOUS SERVICES

SERV TOT. SERVICES

TOT-	TOTAL FOR ALL INDUSTRIES IN THIS LOCATION	5	33,180	32,952	1,874.13
TEL-	INTERSTATE TELECOMMUNICATIONS	1	3	3	0.12

* MONTHLY * * EDITED *

BUSINESS ACTIVITY REPORTED IN APRIL, 1997

LOCATION : 22-223 MORIARTY

SIC CODE		NO. TAX RETURNS	TOTAL REPORTED GROSS RECEIPTS	TAXABLE GROSS RECEIPTS	REPORTED TAX DUE
0100 AGRI	AGRICULTURAL PRODUCTION TOT. AGRICULTURE				
1500 1700 CONS	GENERAL BUILDING CONTRACTORS SPECIAL TRADE CONTRACTORS TOT. CONTRACT CONSTRUCTION	10 14 24	126,900 226,672 353,572	88,816 158,728 247,544	5,551.00 9,920.51 15,471.51
2700 3600 3700 3900 MFG-	PRINTING AND PUBLISHING ELECTRICAL MACHINERY,EQUIPMENT AND SUPPLIES TRANSPORTATION EQUIPMENT MISCELLANEOUS MANUFACTURING TOT. MANUFACTURING				
4200 4810	MOTOR FREIGHT TRANS., WAREHOUSING, TRANS. SERVICES TELEPHONE AND TELEGRAPH COMMUNICATIONS	20	59,965	59,315	3,707.18
4900 TCU-	ELECTRIC WATER AND SANITARY SERVICE UTILITIES TOT. TRANSPORTATION, COMMUNICATIONS AND UTILITIES	23	192,546	166,748	10,421.76
5040 5080	GROCERIES AND RELATED PRODUCTS MACHINERY, EQUIPMENT AND SUPPLIES				
5090 5092	MISCELLANEOUS WHOLESALERS PETROLEUM AND PETROLEUM PRODUCTS	5	13,382	558	34.88
WHSL	TOT. WHOLESALE TRADE	9	94,780	73,216	4,576.01
5251 5300 5310	HARDWARE STORES GENERAL MERCHANDISE, EXCEPT DEPARTMENT STORES DEPARTMENT STORES	4	196,616	99,689	6,230.58
5400 5510 5540 5592	RETAIL FOOD STORES MOTOR VEHICLE DEALERS GASOLINE SERVICE STATIONS MOBILE HOME DEALERS	3	736,677	642,213	40,138.33
5599 5800 5990	MISCELLANEOUS VEHICLE AND AUTO ACCESSORY DEALERS EATING AND DRINKING PLACES MISCELLANEOUS RETAILERS	11	356,215	250,301	15,643.85
RETL	TOT. RETAIL TRADE	36 60	323,458 2,212,405	242,947 1,777,312	15,184.18 111,081.99
6000 6300 6510	BANKS INSURANCE AGENTS, CARRIERS, BROKERS AND SERVICES REAL EST, OPER-LESE-ACT, ETC, AND THIS ARGIDACT				
FIRE	REAL EST. OPER-LESR-AGT., ETC., AND TITLE ABSTRACT TOT. FINANCE, INSURANCE AND REAL ESTATE	4 8	24,347 68,787	24,347 66,653	1,521.67 4,165.82
7000 7200	HOTELS, MOTELS, TRAILER PARKS AND OTHER LODGING PERSONAL SERVICES	6 4	129,153 20,980	129,153 20,980	8,072.07 1,311.23

* MONTHLY * * EDITED *

BUSINESS ACTIVITY REPORTED IN APRIL, 1997

LOCATION : 22-223 MORIARTY

SIC CODE		NO. TAX RETURNS	TOTAL REPORTED GROSS RECEIPTS	TAXABLE GROSS RECEIPTS	REPORTED TAX DUE
7300 7500 7900 8060 8100 8200	7500 AUTOMOBILE RENTAL, REPAIR AND OTHER SERVICES 7900 AMUSEMENT AND RECREATION SERVICES 8060 HOSPITALS AND OTHER HEALTH SERVICES 8100 LEGAL SERVICES	8 7	19,954 63,191	19,266 54,401	1,204.13 3,400.08
8900 8910	EDUCATIONAL SERVICES MISCELLANEOUS SERVICES ENGINEERING AND ARCHITECTURAL SERVICES	23	95,780	70,608	4,413.01
SERV	TOT. SERVICES	55	398,759	363,705	22,731.60
9999	NONCLASSIFIABLE ESTABLISHMENTS - (SERVICES)				
тот-	TOTAL FOR ALL INDUSTRIES IN THIS LOCATION	189	3,420,713	2,740,957	171,309.88
TEL-	INTERSTATE TELECOMMUNICATIONS	15	12,290	12,287	522.20

REPORT NO. * * MON * EDI	CO THLY * ANALYSIS OF GROSS RECEIPT	ON AND REVENUE DEF STATE OF NEW MEXIC MBINED REVENUE SYS S TAX BY STANDARD	CO STEM	ICATION	PAGE 322 RUN DATE: 05/12/97 RUN NUMBER: 910.00
	BUSINESS ACTI	VITY REPORTED IN	APRIL, 1997		
LOCATION	: 22-314 WILLARD				
SIC CODE		NO. TAX Returns	TOTAL REPORTED GROSS RECEIPTS	TAXABLE GROSS RECEIPTS	REPORTED TAX DUE
4810 T 4900 E TCU- TO 5300 G 5990 M	OCAL AND HIGHWAY PASSENGER TRANSPORTATION ELEPHONE AND TELEGRAPH COMMUNICATIONS LECTRIC WATER AND SANITARY SERVICE UTILITIES OT. TRANSPORTATION, COMMUNICATIONS AND UTILIT ENERAL MERCHANDISE, EXCEPT DEPARTMENT STORES ISCELLANEOUS RETAILERS OT. RETAIL TRADE	IES 10	9,480	8,370	449.89
9999 N	ONCLASSIFIABLE ESTABLISHMENTS - (SERVICES)				
TOT- TO	DTAL FOR ALL INDUSTRIES IN THIS LOCATION	15	13,930	12,472	670.34
TEL- I	NTERSTATE TELECOMMUNICATIONS	6	678	675	28.69

*	REPORT ND. 080 TAXATION AND REVENUE DEPARTMENT STATE OF NEW MEXICO COMBINED REVENUE SYSTEM * MONTHLY * ANALYSIS OF GROSS RECEIPTS TAX BY STANDARD INDUSTRIAL CLASSIFICATION * EDITED *					
	BUSINESS ACTIVITY	Y REPORTED IN	APRIL, 1997			
LOCAT	ION : 22-410 ENCINO					
SIC CODE		NO. TAX RETURNS	TOTAL REPORTED GROSS RECEIPTS	TAXABLE GROSS RECEIPTS	REPORTED TAX DUE	
3600 MFG-	ELECTRICAL MACHINERY,EQUIPMENT AND SUPPLIES					
48 10 4900 TCU-	TELEPHONE AND TELEGRAPH COMMUNICATIONS ELECTRIC WATER AND SANITARY SERVICE UTILITIES TOT. TRANSPORTATION, COMMUNICATIONS AND UTILITIES	4	8,010	6,232	346.68	
5300 5540 5800 5990 RETL	GENERAL MERCHANDISE, EXCEPT DEPARTMENT STORES GASOLINE SERVICE STATIONS EATING AND DRINKING PLACES MISCELLANEOUS RETAILERS TOT. RETAIL TRADE	3 7	2,179 88,206	2,179 84,640	121.23 4,708.10	
7300 8900 SERV	MISCELLANEOUS BUSINESS SERVICES MISCELLANEOUS SERVICES TOT. SERVICES					
тот-	TOTAL FOR ALL INDUSTRIES IN THIS LOCATION	14	97,248	91,898	5,111.82	
TEL-	INTERSTATE TELECOMMUNICATIONS	1	17	17	0.72	

* MONTHLY * * EDITED *

BUSINESS ACTIVITY REPORTED IN APRIL, 1997

SIC CODE		NO. TAX RETURNS	TOTAL REPORTED GROSS RECEIPTS	TAXABLE GROSS RECEIPTS	REPORTED TAX DUE
1500 1700 CONS	GENERAL BUILDING CONTRACTORS SPECIAL TRADE CONTRACTORS TOT. CONTRACT CONSTRUCTION	8	214,546	145,303	8,899.83
2900 3600 3900 MFG-	PETROLEUM REFINING AND RELATED INDUSTRIES ELECTRICAL MACHINERY,EQUIPMENT AND SUPPLIES MISCELLANEOUS MANUFACTURING TOT. MANUFACTURING	3	119,400	64,548	3,953.54
4200 4810 4900 TCU-	MOTOR FREIGHT TRANS., WAREHOUSING, TRANS. SERVICES TELEPHONE AND TELEGRAPH COMMUNICATIONS ELECTRIC WATER AND SANITARY SERVICE UTILITIES TOT. TRANSPORTATION, COMMUNICATIONS AND UTILITIES	20	39,702	39,687	2,430.84
5090 5092 WHSL	MISCELLANEOUS WHOLESALERS PETROLEUM AND PETROLEUM PRODUCTS TOT. WHOLESALE TRADE	23	132,626 34,058	74,288 24,407	4,550.12
5300 5600 5700 5800 5990 RETL	GENERAL MERCHANDISE, EXCEPT DEPARTMENT STORES APPAREL AND ACCESSORY STORES FURNITURE, HOME FURNISHINGS AND APPLIANCE STORES EATING AND DRINKING PLACES MISCELLANEOUS RETAILERS TOT. RETAIL TRADE	15 21	61,614 96,823	24,407 28,357 63,566	1,736.21 3,892.76
6000 6510 FIRE	BANKS REAL EST. OPER-LESR-AGT., ETC., AND TITLE ABSTRACT TOT. FINANCE, INSURANCE AND REAL ESTATE				
7200 7300 7500 7600	PERSONAL SERVICES MISCELLANEOUS BUSINESS SERVICES AUTOMOBILE RENTAL, REPAIR AND OTHER SERVICES MISCELLANEOUS REPAIR SERVICES	6	57,071	3,640	222.97
8900 SERV	MISCELLANEOUS SERVICES TOT. SERVICES	5 16	15,605 89,965	13,614 33,540	833.87 2,054.32
9999	NONCLASSIFIABLE ESTABLISHMENTS - (SERVICES)				
TOT-	TOTAL FOR ALL INDUSTRIES IN THIS LOCATION	78	732,262	443,189	27,144.71
TEL-	INTERSTATE TELECOMMUNICATIONS	19	6,681	6,672	283.56

REPORT N	STATE	D REVENUE DEP OF NEW MEXIC	0		PAGE 325 RUN DATE: 05/12/97
	MONTHLY * ANALYSIS OF GROSS RECEIPTS TAX EDITED *	BY STANDARD	INDUSTRIAL CLASSIF	CATION	RUN NUMBER: 910.00
	BUSINESS ACTIVITY R	REPORTED IN	APRIL, 1997		
LOCAT	ION : 22-022 RMDR TORRANCE CNTY				
SIC CODE		NO. TAX RETURNS	TOTAL REPORTED GROSS RECEIPTS	TAXABLE GROSS RECEIPTS	REPORTED TAX DUE
1400 MINE	NONMETALLIC MINERALS, EXCEPT FUELS AND POTASH TOT. MINING				
1500 1620 1700	GENERAL BUILDING CONTRACTORS NON-BUILDING HEAVY CONTRACTORS, EXCEPT HIGHWAY SPECIAL TRADE CONTRACTORS	20			
CONS 2010	TOT. CONTRACT CONSTRUCTION	20 30	484,678 716,056	261,410 440,239	14,867.65 25,038.58
2900 3600 3900	MEAT PACKING AND OTHER MEAT PRODUCTS PETROLEUM REFINING AND RELATED INDUSTRIES ELECTRICAL MACHINERY,EQUIPMENT AND SUPPLIES MISCELLANEOUS MANUFACTURING	6	29,928	28,395	1,614.98
MFG- 4 100	TOT. MANUFACTURING	6 15	16,163 112,594	3,773 98,672	214.62 5,611.96
4200 4810 4900	MOTOR FREIGHT TRANS., WAREHOUSING, TRANS. SERVICES TELEPHONE AND TELEGRAPH COMMUNICATIONS ELECTRIC WATER AND SANITARY SERVICE UTILITIES	16	187, 199	185,831	10 500 40
TCU-	TOT. TRANSPORTATION, COMMUNICATIONS AND UTILITIES	4 25	396,819 777,088	379,351 708,741	10,569.12 21,575.61 40,309.63
WHSL	MISCELLANEOUS WHOLESALERS TOT. WHOLESALE TRADE	7 7	37,488 37,488	30,476 30,476	1,733.35 1,733.35
5200 5300 5592 5599 5800	BUILDING MATERIALS GENERAL MERCHANDISE, EXCEPT DEPARTMENT STORES MOBILE HOME DEALERS MISCELLANEOUS VEHICLE AND AUTO ACCESSORY DEALERS EATING AND DRINKING PLACES	4	13,238	13,238	752.92
5813 5990 RETL	LIQUOR DISPENSERS - BY THE DRINK MISCELLANEOUS RETAILERS TOT. RETAIL TRADE	25 35	501,391 674,060	370,552 539,774	21,075.15
6100 6300 6510 FIRE	CREDIT AGENCIES, EXCEPT BANKS AND S-AND-L ASSOC. INSURANCE AGENTS, CARRIERS, BROKERS AND SERVICES REAL EST. OPER-LESR-AGT., ETC., AND TITLE ABSTRACT		,	000,774	30,699.68
7000	HOTELS, MOTELS, TRAILER PARKS AND OTHER LODGING	8	21,075	21,075	1,198.62
7200 7300 7500 7600 7900	PERSONAL SERVICES MISCELLANEOUS BUSINESS SERVICES AUTOMOBILE RENTAL, REPAIR AND OTHER SERVICES MISCELLANEOUS REPAIR SERVICES AMUSEMENT AND RECREATION SERVICES	3 9 8	927 567,501 7,571	927 563,947 7,571	52.73 32,074.47 430.59

* MONTHLY * * EDITED *

BUSINESS ACTIVITY REPORTED IN APRIL, 1997

LOCATION : 22-022 RMDR TORRANCE CNTY

SIC CODE		NO. TAX RETURNS	TOTAL REPORTED GROSS RECEIPTS	TAXABLE GROSS RECEIPTS	REPORTED TAX DUE
8010 8900 SERV	PHYSICIANS, DENTISTS AND OTHERS MISCELLANEOUS SERVICES TOT. SERVICES	3 28 55	16,422 200,336 801,468	16,422 122,161 719,737	934.00 6,947.89 40,935.07
9999	NONCLASSIFIABLE ESTABLISHMENTS - (SERVICES)				
TOT-	TOTAL FOR ALL INDUSTRIES IN THIS LOCATION	178	3,536,662	2,921,159	166,140.97
TEL-	INTERSTATE TELECOMMUNICATIONS	23	39,097	39,027	1,658,65

PAGE 327 RUN DATE: 05/12/97 RUN NUMBER: 910.00

* MONTHLY * * EDITED *

BUSINESS	ACTIVITY	REPORTED	IN	APRIL.	1997

	BUSINESS ACTIVITY	REPORTED IN	APRIL, 1997		
LOCAT	ION : 18-128 CLAYTON				
SIC CODE		ND. TAX Returns	TOTAL REPORTED GROSS RECEIPTS	TAXABLE GROSS RECEIPTS	REPORTED TAX DUE
0700 AGRI	AGRICULTURAL SERVICES TOT. AGRICULTURE				
1500 1610 1620 1700 CONS	GENERAL BUILDING CONTRACTORS HIGHWAY CONTRACTORS NON-BUILDING HEAVY CONTRACTORS, EXCEPT HIGHWAY SPECIAL TRADE CONTRACTORS TOT. CONTRACT CONSTRUCTION	4 8	27,302 35,505	27,006 32,208	1,670.98 1,992.89
2700 2800 3200 3600 3700 3900 MFG-	PRINTING AND PUBLISHING CHEMICALS AND ALLIED PRODUCTS STONE, CLAY, GLASS, AND CONCRETE PRODUCTS ELECTRICAL MACHINERY,EQUIPMENT AND SUPPLIES TRANSPORTATION EQUIPMENT MISCELLANEOUS MANUFACTURING TOT. MANUFACTURING				1,002.00
4100 4200 4810 4830 4900 4920	LOCAL AND HIGHWAY PASSENGER TRANSPORTATION MOTOR FREIGHT TRANS., WAREHOUSING, TRANS. SERVICES TELEPHONE AND TELEGRAPH COMMUNICATIONS RADIO AND TELEVISION BROADCASTING ELECTRIC WATER AND SANITARY SERVICE UTILITIES GAS UTILITIES	4 10 3	23,272 85,511 67,209	22,453 76,917 64,537	1,389.27 4,759.24 3,993.25
TCU- 5020	TOT. TRANSPORTATION, COMMUNICATIONS AND UTILITIES	21	379,074	329,122	20,364.44
5020 5040 5080 5090	DRUGS, CHEMICALS AND ALLIED PRODUCTS GROCERIES AND RELATED PRODUCTS MACHINERY, EQUIPMENT AND SUPPLIES				
5092	MISCELLANEOUS WHOLESALERS PETROLEUM AND PETROLEUM PRODUCTS	10	22,361	11,277	709.71
WHSL	TOT. WHOLESALE TRADE	15	47,510	17,374	1,087.00
5200 5300 5310 5400	BUILDING MATERIALS GENERAL MERCHANDISE, EXCEPT DEPARTMENT STORES DEPARTMENT STORES RETAIL FOOD STORES	8	62,412	62,301	3,854.87
5540 5599 5600	GASOLINE SERVICE STATIONS MISCELLANEOUS VEHICLE AND AUTO ACCESSORY DEALERS	6 5	410,463 46,799	374,224 45,457	23,155.10 2,812.64
5700	APPAREL AND ACCESSORY STORES FURNITURE, HOME FURNISHINGS AND APPLIANCE STORES	3	7,139	7,139	441.75
5800 5920	PACKAGE LIQUOR STORES	4	88,603	88,344	5,466.31
5990	MISCELLANEOUS RETAILERS	18	222,251	84,850	5,250.08

BUSINESS ACTIVITY REPORTED IN APRIL, 1997

LOCATION : 18-128 CLAYTON

SIC CODE		ND. TAX RETURNS	TOTAL REPORTED GROSS RECEIPTS	TAXABLE GROSS RECEIPTS	REPORTED TAX DUE
RETL	TOT. RETAIL TRADE	51	971,727	782,158	48,396.06
6000 6300 6510	BANKS INSURANCE AGENTS, CARRIERS, BROKERS AND SERVICES REAL EST. OPER-LESR-AGT., ETC., AND TITLE ABSTRACT	З	47,745	43,745	2,706.74
FIRE	TOT. FINANCE, INSURANCE AND REAL ESTATE	7	50,891	46,891	2,901.41
7000 7200	HOTELS, MOTELS, TRAILER PARKS AND OTHER LODGING PERSONAL SERVICES	6 7	82,513 13,437	79,762 13,437	4,935.29
7300	MISCELLANEOUS BUSINESS SERVICES	ź	67,176	58,615	831.40 3,626.83
7500 7600	AUTOMOBILE RENTAL, REPAIR AND OTHER SERVICES MISCELLANEOUS REPAIR SERVICES	4	11,110	11,110	687.45
8010	PHYSICIANS, DENTISTS AND OTHERS	4	164,900	156,895	9,707.87
8060 8100	HOSPITALS AND OTHER HEALTH SERVICES Legal services	8	244,977	72,618	4,493.25
8900	MISCELLANEOUS SERVICES	21	1 10, 497	107,896	6,676.10
SERV	TOT. SERVICES	60	736,343	542,067	33,540.45
тот-	TOTAL FOR ALL INDUSTRIES IN THIS LOCATION	170	2,277,931	1,771,288	109,610.50
TEL-	INTERSTATE TELECOMMUNICATIONS	8	64,842	64,842	2,755.78

*	EPORT ND. 080 TAXATION AND REVENUE DEPARTMENT STATE OF NEW MEXICO * MONTHLY * ANALYSIS OF GROSS RECEIPTS TAX BY STANDARD INDUSTRIAL CLASSIFICATION * EDITED *					
	BUSINESS ACTIVITY	REPORTED IN	APRIL, 1997			
LOCAT	ION : 18-224 DES MOINES					
SIC CODE		NO. TAX RETURNS	TOTAL REPORTED GROSS RECEIPTS	TAXABLE GROSS RECEIPTS	REPORTED TAX DUE	
1500 1620 CONS	GENERAL BUILDING CONTRACTORS NON-BUILDING HEAVY CONTRACTORS, EXCEPT HIGHWAY TOT. CONTRACT CONSTRUCTION					
48 10 4900 TCU-	TELEPHONE AND TELEGRAPH COMMUNICATIONS ELECTRIC WATER AND SANITARY SERVICE UTILITIES TOT. TRANSPORTATION, COMMUNICATIONS AND UTILITIES	5	47,260	33,484	1,988.14	
5090 5092 WHSL	MISCELLANEOUS WHOLESALERS PETROLEUM AND PETROLEUM PRODUCTS TOT. WHOLESALE TRADE				,	
5300 5310 5813 5990 RETL	GENERAL MERCHANDISE, EXCEPT DEPARTMENT STORES DEPARTMENT STORES LIQUOR DISPENSERS - BY THE DRINK MISCELLANEOUS RETAILERS TOT. RETAIL TRADE	3 4 11	1,277 1,202 16,282	1,277 1,202 16,282	75.79 71.39 966.72	
6000 F I RE	BANKS TOT. FINANCE, INSURANCE AND REAL ESTATE				000.72	
7300 8900 SERV	MISCELLANEOUS BUSINESS SERVICES MISCELLANEOUS SERVICES TOT. SERVICES	3	1,156	1,155	68.57	
TOT-	TOTAL FOR ALL INDUSTRIES IN THIS LOCATION	24	80,022	63,047	3,743.44	
TEL-	INTERSTATE TELECOMMUNICATIONS	1	106	106	4.50	

		BUSINESS ACTIVITY R	EPORTED IN	APRIL, 1997		
LOCATI	ION : 18-315 GRENVILLE					
SIC CODE			NO. TAX RETURNS	TOTAL REPORTED GROSS RECEIPTS	TAXABLE GROSS RECEIPTS	REPORTED TAX DUE
4810 4900 TCU- 5090 WHSL 5300 5310 5990 RETL	TELEPHONE AND TELEGRAPH COMMUN ELECTRIC WATER AND SANITARY SE TOT. TRANSPORTATION, COMMUNICA MISCELLANEOUS WHOLESALERS TOT. WHOLESALE TRADE GENERAL MERCHANDISE, EXCEPT DE DEPARTMENT STORES MISCELLANEOUS RETAILERS TOT. RETAIL TRADE	RVICE UTILITIES TIONS AND UTILITIES	5	822	822	50. 86
тот-	TOTAL FOR ALL INDUSTRIES IN TH	IS LOCATION	11	2,662	2,435	150.68
TEL-	INTERSTATE TELECOMMUNICATIONS		3	44	44	1.87

REPORT NO. 080 TAXATION AND REVENUE DEPARTMENT STATE OF NEW MEXICO COMBINED REVENUE SYSTEM * MONTHLY * ANALYSIS OF GROSS RECEIPTS TAX BY STANDARD INDUSTRIAL CLASSIFICATION * EDITED *				PAGE 331 RUN DATE: 05/12/97 RUN NUMBER: 910.00	
	BUSINESS ACTIVITY	REPORTED IN	APRIL, 1997		
LOCATION :	18-411 FOLSOM				
SIC CODE		NO. TAX RETURNS	TOTAL REPORTED GROSS RECEIPTS	TAXABLE GROSS RECEIPTS	REPORTED TAX DUE
4900 ELEC TCU- TOT 5040 GROC WHSL TOT 5813 LIQU 5990 MISC RETL TOT 7300 MISC	EPHONE AND TELEGRAPH COMMUNICATIONS CTRIC WATER AND SANITARY SERVICE UTILITIES . TRANSPORTATION, COMMUNICATIONS AND UTILITIES CERIES AND RELATED PRODUCTS . WHOLESALE TRADE UOR DISPENSERS - BY THE DRINK CELLANEOUS RETAILERS . RETAIL TRADE CELLANEOUS BUSINESS SERVICES . SERVICES	5	4,266	4,073	251.99
τοτ- τοτ/	AL FOR ALL INDUSTRIES IN THIS LOCATION	10	6,529	6,336	392.02
TEL- INTE	ERSTATE TELECOMMUNICATIONS	3	368	368	15.64

PAGE 332 RUN DATE: 05/12/97 RUN NUMBER: 910.00

* MONTHLY * * EDITED *

BUSINESS ACTIVITY REPORTED IN APRIL, 1997

LOCATION	•	18-018	RMDR UNION CNT	v
LOOATION	•	10 010	KNDK ONTON CNT	1

SIC		NO. TAX RETURNS	TOTAL REPORTED GROSS RECEIPTS	TAXABLE GROSS RECEIPTS	REPORTED TAX DUE
0100 0700 AGRI	AGRICULTURAL PRODUCTION AGRICULTURAL SERVICES TOT. AGRICULTURE				
1389 MINE	OIL AND GAS FIELD SERVICES, EXCEPT DRILLING TOT. MINING				
1500 1610 1620 1700 CONS	GENERAL BUILDING CONTRACTORS HIGHWAY CONTRACTORS NON-BUILDING HEAVY CONTRACTORS, EXCEPT HIGHWAY SPECIAL TRADE CONTRACTORS TOT. CONTRACT CONSTRUCTION	4 7	10,653 56,711	9,164 55,222	481.09 2,899.15
3200 3400 3600 3900 MFG-	STONE, CLAY, GLASS, AND CONCRETE PRODUCTS PRIMARY METAL INDUST., FABRICATED METAL PRODUCTS ELECTRICAL MACHINERY,EQUIPMENT AND SUPPLIES MISCELLANEOUS MANUFACTURING TOT. MANUFACTURING	5	91,211	45,838	2,406.48
4100	LOCAL AND HIGHWAY PASSENGER TRANSPORTATION	3	8,185	8,185	429.73
4200 4810 4900 4920	MOTOR FREIGHT TRANS., WAREHOUSING, TRANS. SERVICES TELEPHONE AND TELEGRAPH COMMUNICATIONS ELECTRIC WATER AND SANITARY SERVICE UTILITIES GAS UTILITIES	10 3	31,203 1,487,913	28,237 1,484,310	1,482.43 77,926.30
TCU-	TOT. TRANSPORTATION, COMMUNICATIONS AND UTILITIES	19	1,628,924	1,619,199	85,007.97
5090 5092 WHSL	MISCELLANEOUS WHOLESALERS PETROLEUM AND PETROLEUM PRODUCTS TOT, WHOLESALE TRADE	5	29,039	23,279	1,222.13
5300 5310 5540 5700 5990	GENERAL MERCHANDISE, EXCEPT DEPARTMENT STORES DEPARTMENT STORES GASOLINE SERVICE STATIONS FURNITURE, HOME FURNISHINGS AND APPLIANCE STORES MISCELLANEOUS RETAILERS	4	196,847	777	40.77
RETL	TOT. RETAIL TRADE	9	201,250	5,179	271.90
7300 7600	MISCELLANEOUS BUSINESS SERVICES MISCELLANEOUS REPAIR SERVICES				
8900 SERV	MISCELLANEOUS SERVICES TOT. SERVICES	6 11	24,946 36,234	24,946 36,231	1,309.70 1,902.16

REPORT NO. 080 * MONTHLY * * EDITED *	TAXATION AND REVENUE DEPARTMENT STATE OF NEW MEXICO COMBINED REVENUE SYSTEM ANALYSIS OF GROSS RECEIPTS TAX BY STANDARD INDUSTRIAL CLASSIFICATION					
	BUSINESS ACTIVIT	Y REPORTED IN	APRIL, 1997			
LOCATION : 18-018	RMDR UNION CNTY					
SIC CODE		NO. TAX RETURNS	TOTAL REPORTED GROSS RECEIPTS	TAXABLE GROSS RECEIPTS	REPORTED TAX DUE	
TOT- TOTAL FOR ALL	INDUSTRIES IN THIS LOCATION	62	2,253,072	1,994,532	104,712.92	
TEL- INTERSTATE TE	LECOMMUNICATIONS	9	1,701	1,701	72.28	

PAGE 334 RUN DATE: 05/12/97 RUN NUMBER: 910.00

* MONTHLY * * EDITED *

BUSINESS ACTIVITY REPORTED IN APRIL, 1997

LOCATION : 14-129 BELEN

SIC CODE		NO. TAX RETURNS	TOTAL REPORTED GROSS RECEIPTS	TAXABLE GROSS RECEIPTS	REPORTED TAX DUE
0700 AGR I	AGRICULTURAL SERVICES TOT. AGRICULTURE	3 3	108,526 108,526	33,265 33,265	2,079.04 2,079.04
1500 1610 1700 CDNS	GENERAL BUILDING CONTRACTORS HIGHWAY CONTRACTORS SPECIAL TRADE CONTRACTORS TOT. CONTRACT CONSTRUCTION	32 50	614,608 1,051,617	456,078 832,739	28,582.78 52,124.11
2400 2700 2900 3200 3600 3700	LUMBER, WOOD AND PAPER PRODUCTS PRINTING AND PUBLISHING PETROLEUM REFINING AND RELATED INDUSTRIES STONE, CLAY, GLASS, AND CONCRETE PRODUCTS ELECTRICAL MACHINERY,EQUIPMENT AND SUPPLIES TRANSPORTATION EQUIPMENT				
3900 MFG-	MISCELLANEOUS MANUFACTURING TOT. MANUFACTURING	4 14	20,888 13,820,814	10,719 196,869	669.93 12,304.32
4100 4200 4810 4900 4920	LOCAL AND HIGHWAY PASSENGER TRANSPORTATION MOTOR FREIGHT TRANS., WAREHOUSING, TRANS. SERVICES TELEPHONE AND TELEGRAPH COMMUNICATIONS ELECTRIC WATER AND SANITARY SERVICE UTILITIES GAS UTILITIES	3 26	4,760 187,517	4,760 187,436	297.51 11,719.28
4920 TCU-	TOT. TRANSPORTATION, COMMUNICATIONS AND UTILITIES	32	638,529	565,128	35,325.03
5020 5040 5070 5080	DRUGS, CHEMICALS AND ALLIED PRODUCTS GROCERIES AND RELATED PRODUCTS HARDWARE, PLUMBING AND HEATING EQUIP. AND SUPPLIES MACHINERY, EQUIPMENT AND SUPPLIES	3 3	202,527 1,806	18,805 104	1,175.33 6.48
5090 5092	MISCELLANEOUS WHOLESALERS PETROLEUM AND PETROLEUM PRODUCTS	15	42,408	9,157	1,016.29
WHSL	TOT. WHOLESALE TRADE	26	322,745	72,955	5,003.69
5200 5300 5310 5400 5510 5540 5592	BUILDING MATERIALS GENERAL MERCHANDISE, EXCEPT DEPARTMENT STORES DEPARTMENT STORES RETAIL FOOD STORES MOTOR VEHICLE DEALERS GASOLINE SERVICE STATIONS MOBILE HOME DEALERS	9 3 5	504,747 207,657 1,908,730	451,957 198,543 1,621,257	28,247.35 12,408.93 101,283.98
5599 5600	MISCELLANEOUS VEHICLE AND AUTO ACCESSORY DEALERS APPAREL AND ACCESSORY STORES	4 6	247,655 90,909	215,420 89,729	13,463.74 5,608.06
5700 5800	FURNITURE, HOME FURNISHINGS AND APPLIANCE STORES EATING AND DRINKING PLACES	16	486,465	438,032	27,377.04

PAGE 335 RUN DATE: 05/12/97 RUN NUMBER: 910.00

* MONTHLY * * EDITED *

BUSINESS ACTIVITY REPORTED IN APRIL, 1997

LOCATION	:	14-129	BELEN

SIC CODE		NO. TAX RETURNS	TOTAL REPORTED GROSS RECEIPTS	TAXABLE GROSS RECEIPTS	REPORTED TAX DUE
5813 5910	LIQUOR DISPENSERS - BY THE DRINK DRUG_AND PROPRIETARY STORES	4	186,799	186,799	11,674.96
5990 RETL	MISCELLANEOUS RETAILERS TOT. RETAIL TRADE	53 110	3,316,994 8,234,351	3,252,066 7,217,700	203,351.30 451,158.87
6000 6120 6300 6510	BANKS SAVINGS AND LOAN ASSOCIATIONS INSURANCE AGENTS, CARRIERS, BROKERS AND SERVICES REAL EST. OPER-LESR-AGT., ETC., AND TITLE ABSTRACT	5	10,418	6,631	414.41
FIRE	TOT. FINANCE, INSURANCE AND REAL ESTATE	11	122,095	99,736	6,233.50
7000 7200 7500 7500 8010 8060 8100 8900 8900 8910 SERV	HOTELS, MOTELS, TRAILER PARKS AND OTHER LODGING PERSONAL SERVICES MISCELLANEOUS BUSINESS SERVICES AUTOMOBILE RENTAL, REPAIR AND OTHER SERVICES MISCELLANEOUS REPAIR SERVICES PHYSICIANS, DENTISTS AND OTHERS HOSPITALS AND OTHER HEALTH SERVICES LEGAL SERVICES MISCELLANEOUS SERVICES ENGINEERING AND ARCHITECTURAL SERVICES TOT. SERVICES	24 20 14 3 11 7 54 3 139	119,915 167,973 155,846 38,663 321,173 652,849 290,912 21,580 1,815,865	112,871 96,138 152,042 37,589 285,503 652,849 230,207 21,580 1,635,732	7,042.27 6,029.82 9,517.09 2,349.33 17,843.93 40,926.88 14,352.36 1,348.77 102,344.96
TOT-	TOTAL FOR ALL INDUSTRIES IN THIS LOCATION	385	26,114,541	10,654,123	666,573.52
TEL-	INTERSTATE TELECOMMUNICATIONS	16	39,054	39,019	1,658.27

REPORT I	NO. (080
----------	-------	-----

PAGE 336 RUN DATE: 05/12/97 RUN NUMBER: 910.00

* MONTHLY * * EDITED *

BUSINESS ACTIVITY REPORTED IN APRIL, 1997

LOCATION : 14-152 ALEXANDER AIRPORT

SIC	NO. TAX	TOTAL REPORTED	TAXABLE	REPORTED
CODE	RETURNS	GROSS RECEIPTS	GROSS RECEIPTS	TAX DUE

6510	REAL EST. OPER-LESR-AGT., ETC., AND TITLE ABSTRACT
FIRE	TOT. FINANCE, INSURANCE AND REAL ESTATE
7300	MISCELLANEOUS BUSINESS SERVICES
SERV	TOT. SERVICES

TOT-TOTAL FOR ALL INDUSTRIES IN THIS LOCATION26,9016,901392.47TEL-INTERSTATE TELECOMMUNICATIONS11385.88

REPORT	NO.	080
--------	-----	-----

SIC CODE

TAXATION AND REVENUE DEPARTMENT STATE OF NEW MEXICO COMBINED REVENUE SYSTEM ANALYSIS OF GROSS RECEIPTS TAX BY STANDARD INDUSTRIAL CLASSIFICATION

PAGE 337 RUN DATE: 05/12/97 RUN NUMBER: 910.00

* MONTHLY * * EDITED *

BUSINESS ACTIVITY REPORTED IN APRIL, 1997

LOCATION : 14-225 GRANTS (V.)

NO. TAX	TOTAL REPORTED	TAXABLE	REPORTED
RETURNS	GROSS RECEIPTS	GROSS RECEIPTS	
NET OKING	GROSS RECEIPIS	GRUSS RECEIPIS	

RF	POR	ΤN	0.	080

* MONTHLY * * EDITED *

BUSINESS ACTIVITY REPORTED IN APRIL, 1997

LOCATION		14-316	201	LUNAS
200411010	•	14 010	LUS	LUNAS

SIC CODE		NO. TAX RETURNS	TOTAL REPORTED GROSS RECEIPTS	TAXABLE GROSS RECEIPTS	REPORTED TAX DUE
1500 1610 1700 CONS	GENERAL BUILDING CONTRACTORS HIGHWAY CONTRACTORS SPECIAL TRADE CONTRACTORS TOT. CONTRACT CONSTRUCTION	41 73	636,219 2,077,446	400,870 1,640,194	25,054.38 102,512.17
2400 2700 2800 2900 3600	LUMBER, WOOD AND PAPER PRODUCTS PRINTING AND PUBLISHING CHEMICALS AND ALLIED PRODUCTS PETROLEUM REFINING AND RELATED INDUSTRIES ELECTRICAL MACHINERY,EQUIPMENT AND SUPPLIES				
3900	MISCELLANEOUS MANUFACTURING	9	63,257	642-	40.14-
MFG-	TOT. MANUFACTURING	16	299,189	230,453	14,403.33
4200 4810 4900 4920	MOTOR FREIGHT TRANS., WAREHOUSING, TRANS. SERVICES TELEPHONE AND TELEGRAPH COMMUNICATIONS ELECTRIC WATER AND SANITARY SERVICE UTILITIES GAS UTILITIES	27	224,945	224, 183	14,011.40
TCU-	TOT. TRANSPORTATION, COMMUNICATIONS AND UTILITIES	31	766,426	631,999	39,499.85
5020 5040 5070 5080 5090	DRUGS, CHEMICALS AND ALLIED PRODUCTS GROCERIES AND RELATED PRODUCTS HARDWARE, PLUMBING AND HEATING EQUIP. AND SUPPLIES MACHINERY, EQUIPMENT AND SUPPLIES MISCELLANEOUS WHOLESALERS	26	825,307	407.040	
5092	PETROLEUM AND PETROLEUM PRODUCTS	20	825,307	437,318	27,333.66
WHSL 5200	TOT. WHOLESALE TRADE BUILDING MATERIALS	32	908,678	493,750	30,860.66
5300 5400 5540 5592	GENERAL MERCHANDISE, EXCEPT DEPARTMENT STORES RETAIL FOOD STORES GASOLINE SERVICE STATIONS MOBILE HOME DEALERS	8 7	182,421 3,952,266	138,108 3,449,371	8,631.75 215,585.69
5599	MISCELLANEOUS VEHICLE AND AUTO ACCESSORY DEALERS	3	309,887	287,648	17 077 00
5600	APPAREL AND ACCESSORY STORES	11	232,761	232,595	17,977.99 14,537.20
5700	FURNITURE, HOME FURNISHINGS AND APPLIANCE STORES	3	79,796	71,079	4,442,44
5800	EATING AND DRINKING PLACES	16	493,697	492,954	30,809.65
5813 5910	LIQUOR DISPENSERS - BY THE DRINK DRUG AND PROPRIETARY STORES	4	136,873	130,573	8,160.83
5990	MISCELLANEOUS RETAILERS	70	360,412	258,679	16,167.43
RETL	TOT. RETAIL TRADE	128	6,859,831	6,062,074	378,879.68
6000	BANKS	5	103,798	90,603	5,662.69

PAGE 338 RUN DATE: 05/12/97 RUN NUMBER: 910.00

PAGE 339 RUN DATE: 05/12/97 RUN NUMBER: 910.00

- * MONTHLY *
- * EDITED *

BUSINESS ACTIVITY REPORTED IN APRIL, 1997

LOCATION : 14-316 LOS LUNAS

SIC CODE		NO. TAX RETURNS	TOTAL REPORTED GROSS RECEIPTS	TAXABLE GROSS RECEIPTS	REPORTED TAX DUE
6200 6300 6510 6700 FIRE	SECUTY. AND COMDTY. BROKERS, DELRS., EXCGS., SERV. INSURANCE AGENTS, CARRIERS, BROKERS AND SERVICES REAL EST. OPER-LESR-AGT., ETC., AND TITLE ABSTRACT HOLDING AND OTHER INVESTMENT COMPANIES TOT. FINANCE, INSURANCE AND REAL ESTATE	3 13 24	16,342 94,052 236,546	16,342 75,100 198,579	1,021.38 4,692.46 12,409.93
7000 7200 7391 7500 7600 8010 8060 8100 8200 8200 8900 SERV	HOTELS, MOTELS, TRAILER PARKS AND OTHER LODGING PERSONAL SERVICES MISCELLANEOUS BUSINESS SERVICES COMMERCIAL RESEARCH AND DEVELOPMENT LABORATORIES AUTOMOBILE RENTAL, REPAIR AND OTHER SERVICES MISCELLANEOUS REPAIR SERVICES PHYSICIANS, DENTISTS AND OTHERS HOSPITALS AND OTHER HEALTH SERVICES LEGAL SERVICES EDUCATIONAL SERVICES MISCELLANEOUS SERVICES TOT. SERVICES	24 31 10 5 13 4 79 185	76,385 260,442 106,889 21,976 169,880 320,935 475,715 100,127 672,911 2,332,694	76,385 239,433 79,254 15,833 169,880 320,935 461,573 2,888 351,611 1,768,809	4,774.10 14,964.61 4,953.37 989.60 10,617.49 20,058.46 28,848.31 180.53 21,975.73 110,550.70
TOT- TEL-	TOTAL FOR ALL INDUSTRIES IN THIS LOCATION	489 21	13,480,809	11,025,858	689,116.32 2,375.14

REPORT N	10.0	080
----------	------	-----

PAGE 340 RUN DATE: 05/12/97 RUN NUMBER: 910.00

* MONTHLY * * EDITED *

BUSINESS ACTIVITY REPORTED IN APRIL, 1997

LOCATION :	14-412	MILAN	(V.)
------------	--------	-------	------

SIC	NO. TAX	TOTAL REPORTED	TAXABLE	REPORTED
CODE	RETURNS	GROSS RECEIPTS	GROSS RECEIPTS	TAX DUE

REPORT	NO.	080
--------	-----	-----

RUN DATE: 05/12/97 RUN NUMBER: 910.00

PAGE 341

* MONTHLY * * EDITED *

BUSINESS ACTIVITY REPORTED IN APRIL, 1997

LOCATION : 14-505 BOSQUE FARMS

SIC CODE		NO. TAX RETURNS	TOTAL REPORTED GROSS RECEIPTS	TAXABLE GROSS RECEIPTS	REPORTED TAX DUE
1500 1610 1700 CONS	GENERAL BUILDING CONTRACTORS HIGHWAY CONTRACTORS SPECIAL TRADE CONTRACTORS TOT. CONTRACT CONSTRUCTION	12 18	107,581 348,637	3,299 18,419	206.23 1,151.21
2300 2900 3600 3700 3900	APPAREL AND TEXTILE MILL PRODUCTS PETROLEUM REFINING AND RELATED INDUSTRIES ELECTRICAL MACHINERY,EQUIPMENT AND SUPPLIES TRANSPORTATION EQUIPMENT				
MFG-	MISCELLANEOUS MANUFACTURING TOT. MANUFACTURING	7 12	55,335 148,970	12,401- 39,694	775.07- 2,480.90
4810 4900 4920 TCU-	TELEPHONE AND TELEGRAPH COMMUNICATIONS ELECTRIC WATER AND SANITARY SERVICE UTILITIES GAS UTILITIES TOT. TRANSPORTATION, COMMUNICATIONS AND UTILITIES	16	201.446		
5010 5040	MOTOR VEHICLES AND AUTOMOTIVE EQUIPMENT GROCERIES AND RELATED PRODUCTS	16	294,416	284,536	17,783.53
5090 5092	MISCELLANEOUS WHOLESALERS PETROLEUM AND PETROLEUM PRODUCTS	9	16,998	10,402	650.52
WHSL	TOT. WHOLESALE TRADE	12	35,114	28,424	1,776.90
5200 5300 5400 5510 5540 5592	BUILDING MATERIALS GENERAL MERCHANDISE, EXCEPT DEPARTMENT STORES RETAIL FOOD STORES MOTOR VEHICLE DEALERS GASOLINE SERVICE STATIONS MOBILE HOME DEALERS	4	39,750	39,750	2,484.40
5700 5800 5990 RETL	FURNITURE, HOME FURNISHINGS AND APPLIANCE STORES EATING AND DRINKING PLACES MISCELLANEOUS RETAILERS TOT. RETAIL TRADE	6 32 50	222,704 297,760 1,063,109	222,704 183,369 688,287	13,919.01 11,460.47 43,016.91
6000 6300	BANKS INSURANCE AGENTS, CARRIERS, BROKERS AND SERVICES			,	
6510 6700 FIRE	REAL EST. OPER-LESR-AGT., ETC., AND TITLE ABSTRACT HOLDING AND OTHER INVESTMENT COMPANIES	6	7,498	7,498	468.65
	TOT. FINANCE, INSURANCE AND REAL ESTATE	9	308,760	285,833	17,864.56
7200 7300	PERSONAL SERVICES MISCELLANEOUS BUSINESS SERVICES	7 10	35,837 42,526	35,837 35,889	2,239.79 2,243.05

* MONTHLY * * EDITED *

BUSINESS ACTIVITY REPORTED IN APRIL, 1997

LOCATION	•	14-505	BOSQUE	FARMS
LOCALION	•	14 303	DUJUUL	FARMO

SIC CODE		NO. TAX RETURNS	TOTAL REPORTED GROSS RECEIPTS	TAXABLE GROSS RECEIPTS	REPORTED TAX DUE
7500 7600 7800 8010 8060 8200	AUTOMOBILE RENTAL, REPAIR AND OTHER SERVICES MISCELLANEOUS REPAIR SERVICES MOTION PICTURE THEATERS AND PRODUCTION PHYSICIANS, DENTISTS AND OTHERS HOSPITALS AND OTHER HEALTH SERVICES EDUCATIONAL SERVICES	4 4	37,064 170,082	37,009 6,771	2,313.09 423.18
8900 SERV	MISCELLANEOUS SERVICES TOT. SERVICES	24 54	106,990 446,963	87,453 257,424	5,465.86 16,089.02
TOT-	TOTAL FOR ALL INDUSTRIES IN THIS LOCATION	171	2,645,969	1,602,617	100,163.03
TEL-	INTERSTATE TELECOMMUNICATIONS	14	30,005	29,923	1,271.71

* MONTHLY * * EDITED *

BUSINESS ACTIVITY REPORTED IN APRIL, 1997

LOCATION : 14-014 RMDR VALENCIA CNTY

SIC		NO. TAX	TOTAL REPORTED	TAXABLE	DEDODTED
CODE		RETURNS	GROSS RECEIPTS	GROSS RECEIPTS	REPORTED TAX DUE
0100	AGRICULTURAL PRODUCTION				
0700	AGRICULTURAL SERVICES				
AGRI	TOT. AGRICULTURE	5	20.050	04.074	
		5	39,256	34,374	1,955.03
1500	GENERAL BUILDING CONTRACTORS				
1610	HIGHWAY CONTRACTORS	27	1,799,187	1,386,754	78,871.65
1620	NON-BUILDING HEAVY CONTRACTORS, EXCEPT HIGHWAY				
1700	SPECIAL TRADE CONTRACTORS	47	610,566	431,290	04 500 60
CONS	TOT. CONTRACT CONSTRUCTION	77	2,478,151	1,860,728	24,529.62 105,828.90
2000	FOOD AND KINDDED DODUGTO EVOEDT WELE FOOD		-, · · · - , · · - ·	,,,,,,,,,,,,,,,,,,,,,,,,,,,,,,,,,,,,,,,	103,828.90
2000	FOOD AND KINDRED PRODUCTS, EXCEPT MEAT PRODUCTS LUMBER, WOOD AND PAPER PRODUCTS	-			
2700	PRINTING AND PUBLISHING	3	24,350	4,948	281.40
3200	STONE, CLAY, GLASS, AND CONCRETE PRODUCTS				
3400	PRIMARY METAL INDUST., FABRICATED METAL PRODUCTS	6	209,062	188,878	10 740 40
3500	MACHINERY, EXCEPT ELECTRICAL	•	200,002	108,878	10,742.43
3600 3670	ELECTRICAL MACHINERY, EQUIPMENT AND SUPPLIES				
3700	ELECTRONIC COMPONENTS AND ACCESSORIES TRANSPORTATION EQUIPMENT				
3900	MISCELLANEOUS MANUFACTURING	21	650 074		
MFG-	TOT. MANUFACTURING	38	653,874 1,046,416	35,314 304,113	2,008.47
		00	1,040,410	304,113	17,296.46
4000 4100	RAILROAD TRANSPORTATION				
4100	LOCAL AND HIGHWAY PASSENGER TRANSPORTATION				
4810	MOTOR FREIGHT TRANS., WAREHOUSING, TRANS. SERVICES TELEPHONE AND TELEGRAPH COMMUNICATIONS	4 17	51,025	15,397	875.70
4900	ELECTRIC WATER AND SANITARY SERVICE UTILITIES	17	624,880 1,271,556	622,545	35,407.22
4920	GAS UTILITIES	5	1,271,556	1,141,271	64,909.77
TCU-	TOT. TRANSPORTATION, COMMUNICATIONS AND UTILITIES	30	2,340,003	2,140,479	121,739.74
5020	DRUCS CUENTCALS AND ALLED DRODUCTO		, ,,,,,,	_,,	121,733.74
5020	DRUGS, CHEMICALS AND ALLIED PRODUCTS GROCERIES AND RELATED PRODUCTS				
5090	MISCELLANEOUS WHOLESALERS	14	04 544		
5092	PETROLEUM AND PETROLEUM PRODUCTS	14	34,511	23,877	1,358.01
WHSL	TOT. WHOLESALE TRADE	20	241,555	205,751	11,702.12
E000			,	200,701	11,702.12
5200 5300	BUILDING MATERIALS				
5310	GENERAL MERCHANDISE, EXCEPT DEPARTMENT STORES DEPARTMENT STORES	3	29,767	29,767	1,693.00
5400	RETAIL FOOD STORES	4	144 500	100,000	
5510	MOTOR VEHICLE DEALERS	4	144,580	139,900	7,956.79
5592	MOBILE HOME DEALERS				
5599	MISCELLANEOUS VEHICLE AND AUTO ACCESSORY DEALEDS				

5599 MISCELLANEOUS VEHICLE AND AUTO ACCESSORY DEALERS

PAGE 343 RUN DATE: 05/12/97 RUN NUMBER: 910.00

PAGE 344 RUN DATE: 05/12/97 RUN NUMBER: 910.00

* MONTHLY * * EDITED *

BUSINESS ACTIVITY REPORTED IN APRIL, 1997

LOCATION : 14-014 RMDR VALENCIA CNTY

SIC CODE		NO. TAX RETURNS	TOTAL REPORTED GROSS RECEIPTS	TAXABLE GROSS RECEIPTS	REPORTED TAX DUE
5700 5800 5813 5990 RETL	FURNITURE, HOME FURNISHINGS AND APPLIANCE STORES EATING AND DRINKING PLACES LIQUOR DISPENSERS - BY THE DRINK MISCELLANEOUS RETAILERS TOT. RETAIL TRADE	63 82	750,577 1,464,575	413,030 887,282	23,491.10 50,464.17
6000 6200 6300 6510 6550 FIRE	BANKS SECUTY. AND COMDTY. BROKERS, DELRS., EXCGS., SERV. INSURANCE AGENTS, CARRIERS, BROKERS AND SERVICES REAL EST. OPER-LESR-AGT., ETC., AND TITLE ABSTRACT REAL ESTATE SUBDIVIDERS AND DEVELDPERS TOT. FINANCE, INSURANCE AND REAL ESTATE	17 3 24	272,277 70,999 352,340	230,689 67,954 307,434	13,120.43 3,864.86 17,485.32
7200 7300 7500 7600 7800 8010 8100 8200 8600	PERSONAL SERVICES MISCELLANEOUS BUSINESS SERVICES AUTOMOBILE RENTAL, REPAIR AND OTHER SERVICES MISCELLANEOUS REPAIR SERVICES MOTION PICTURE THEATERS AND PRODUCTION PHYSICIANS, DENTISTS AND OTHERS LEGAL SERVICES EDUCATIONAL SERVICES NONPROFIT MEMBERSHIP ORGANIZATIONS	13 26 17 12	59,239 248,004 147,801 189,193	40,537 63,714 90,208 180,582	2,305.51 3,623.71 5,130.58 10,270.62
8900 8910 SERV	MISCELLANEOUS SERVICES ENGINEERING AND ARCHITECTURAL SERVICES TOT. SERVICES	57 3 136	480,221 16,201 1,183,838	420,111 13,854 852,185	23,893.80 787.94 48,468.01
тот-	TOTAL FOR ALL INDUSTRIES IN THIS LOCATION	412	9,146,134	6,592,346	374,939.75
TEL-	INTERSTATE TELECOMMUNICATIONS	23	153,719	153,540	6,525.43

* MONTHLY * * EDITED * PAGE 345 RUN DATE: 05/12/97 RUN NUMBER: 910.00

BUSINESS ACTIVITY REPORTED IN APRIL, 1997

LOCATION : 77-777 R & D SERVICES

SIC CODE		NO. TAX RETURNS	TOTAL REPORTED GROSS RECEIPTS	TAXABLE GROSS RECEIPTS	REPORTED TAX DUE
1500 1700 CONS	GENERAL BUILDING CONTRACTORS SPECIAL TRADE CONTRACTORS TOT. CONTRACT CONSTRUCTION				
3700 3900 MFG-	TRANSPORTATION EQUIPMENT MISCELLANEOUS MANUFACTURING TOT. MANUFACTURING	3	1,835,603	1,760,371	88,018.54
5080 5090 5092 WHSL	MACHINERY, EQUIPMENT AND SUPPLIES MISCELLANEOUS WHOLESALERS PETROLEUM AND PETROLEUM PRODUCTS TOT. WHOLESALE TRADE	3	71,173	56,434	2,821.70
5599 5600 5700 5990 RETL	MISCELLANEOUS VEHICLE AND AUTO ACCESSORY DEALERS APPAREL AND ACCESSORY STORES FURNITURE, HOME FURNISHINGS AND APPLIANCE STORES MISCELLANEOUS RETAILERS TOT. RETAIL TRADE	5	155,475	153.638	
6300 FIRE	INSURANCE AGENTS, CARRIERS, BROKERS AND SERVICES TOT. FINANCE, INSURANCE AND REAL ESTATE			100,000	7,681.89
7300 7391 8900	MISCELLANEOUS BUSINESS SERVICES COMMERCIAL RESEARCH AND DEVELOPMENT LABORATORIES MISCELLANEOUS SERVICES	6	1,370,681		
8910 SERV	ENGINEERING AND ARCHITECTURAL SERVICES TOT. SERVICES			1,369,364	68,468.20
		13	3,417,225	3,415,908	170,795.40
TOT-	TOTAL FOR ALL INDUSTRIES IN THIS LOCATION	28	5,602,027	5,390,135	269,506.76

PAGE 346 RUN DATE: 05/12/97 RUN NUMBER: 910.00

* MONTHLY * * EDITED *

BUSINESS ACTIVITY REPORTED IN APRIL, 1997

LOCATION : 88-888 OUT-OF-STATE

SIC CODE		NO. TAX	TOTAL REPORTED	TAXABLE	REPORTED
CODE		RETURNS	GROSS RECEIPTS	GROSS RECEIPTS	TAX DUE
0100	AGRICULTURAL PRODUCTION				
0700	AGRICULTURAL SERVICES				
AGRI	TOT. AGRICULTURE	3	218,465	1,345	67.27
1310	CRUDE PETROL., NATURAL GAS, NATURAL GAS LIQUIDS				
1381	OIL AND GAS WELL DRILLING				
1389	OIL AND GAS FIELD SERVICES, EXCEPT DRILLING	35	10,771,431	1,210,583	60,529.16
MINE	TOT. MINING	38	22,853,409	1,211,351	60,567.56
1500 1610	GENERAL BUILDING CONTRACTORS	11	4,469,488	4,466,363	223,318.15
1620	HIGHWAY CONTRACTORS Non-Building heavy contractors, except highway				
1700	SPECIAL TRADE CONTRACTORS	73	4,829,973	3,626,337	181,316.86
CONS	TOT. CONTRACT CONSTRUCTION	90	9,772,857	8,301,403	415,070.18
			-,	0,001,400	410,070.10
2000	FOOD AND KINDRED PRODUCTS, EXCEPT MEAT PRODUCTS				
2300	APPAREL AND TEXTILE MILL PRODUCTS	3	6,804	6,197	309.85
2700 2800	PRINTING AND PUBLISHING	17	1,919,340	888,057	44,402.84
2800	CHEMICALS AND ALLIED PRODUCTS PETROLEUM REFINING AND RELATED INDUSTRIES	12	892,041	528,880	26,443.99
3200	STONE, CLAY, GLASS, AND CONCRETE PRODUCTS	3 6	208,696 417,923	195,532	9,776.59
3400	PRIMARY METAL INDUST., FABRICATED METAL PRODUCTS	8	265,679	47,550 28,474	2,377.48 1,423.71
3500	MACHINERY, EXCEPT ELECTRICAL	7	212,403	63,561	3,178.06
3600	ELECTRICAL MACHINERY, EQUIPMENT AND SUPPLIES	7	3,326,389	1,662,810	83,140.51
3670	ELECTRONIC COMPONENTS AND ACCESSORIES	3	116,308	60,939	3,046.95
3700	TRANSPORTATION EQUIPMENT				0,0.000
3800	PROF., SCIENTIF., OPTIC., OTHER PRECIS. INSTRUMTS.	3	293,036	78,139	3,906.97
3900	MISCELLANEOUS MANUFACTURING	73	5,529,613	1,680,910	84,045.52
MFG-	TOT. MANUFACTURING	145	18,944,824	8,341,839	417,091.97
4000	RAILROAD TRANSPORTATION				
4100	LOCAL AND HIGHWAY PASSENGER TRANSPORTATION	4	249,390	169,914	8,495.71
4200	MOTOR FREIGHT TRANS., WAREHOUSING, TRANS. SERVICES	27	6,771,106	602,324	30,116.18
4500	AIR TRANSPORTATION		0,111,100	002,024	30,110.10
4600	PIPELINE TRANSPORTATION				
4810	TELEPHONE AND TELEGRAPH COMMUNICATIONS	53	2,180,872	2,144,976	107,248.83
4830	RADIO AND TELEVISION BROADCASTING	4	1,083,529	1,083,529	54,176.43
4900	ELECTRIC WATER AND SANITARY SERVICE UTILITIES	4	240,299	34,125	1,706.25
4920	GAS UTILITIES	4	955,624	940,169	47,008.47
TCU-	TOT. TRANSPORTATION, COMMUNICATIONS AND UTILITIES	99	11,874,361	5,282,498	264,124.91
5010	MOTOR VEHICLES AND AUTOMOTIVE EQUIPMENT	23	7,697,780	348,560	17,428.02
5020	DRUGS, CHEMICALS AND ALLIED PRODUCTS	35	9,567,352	371,046	18,552.28
5040	GROCERIES AND RELATED PRODUCTS	37	11,394,949	711,337	35,566.83
					,

* EDITED *

BUSINESS ACTIVITY REPORTED IN APRIL, 1997

LOCATION : 88-888 OUT-OF-STATE

SIC CODE		NO. TAX RETURNS	TOTAL REPORTED GROSS RECEIPTS	TAXABLE GROSS RECEIPTS	REPORTED TAX DUE
5060	ELECTRICAL GOODS AND HOUSEHOLD APPLIANCES	14	9.571.742	992,885	49,644.26
5070	HARDWARE, PLUMBING AND HEATING EQUIP. AND SUPPLIES	18	3,604,275	93,552	4,677.61
5080	MACHINERY, EQUIPMENT AND SUPPLIES	58	9,421,339	5,674,015	283,700.74
5090	MISCELLANEOUS WHOLESALERS	307	141,798,734	6,760,985	338,049.28
5092	PETROLEUM AND PETROLEUM PRODUCTS	18	9,647,323	924,946	46,247.29
WHSL	TOT. WHOLESALE TRADE	510	202,703,494	15,877,325	793,866.31
5200	BUILDING MATERIALS	28	1,213,610	95,047	4,752.34
5251	HARDWARE STORES	4	604,714	161,242	8,062.11
5252	FARM EQUIPMENT DEALERS	4	323,022	183,605	9,180.24
5300	GENERAL MERCHANDISE, EXCEPT DEPARTMENT STORES	8	763,987	702,894	35,144.71
5310	DEPARTMENT STORES	5	1,342,377	1,342,377	67,118.82
		5			
5400	RETAIL FOOD STORES	3	26,530	26,530	1,326.48
5510	MOTOR VEHICLE DEALERS	3	405,723	12,427	621.37
5540	GASOLINE SERVICE STATIONS	4	4,905,264	40,348	2,017.42
5599	MISCELLANEOUS VEHICLE AND AUTO ACCESSORY DEALERS	18	1,081,803	999,103	49,955.13
5600	APPAREL AND ACCESSORY STORES	13	621,528	341,912	17,095.60
5700	FURNITURE, HOME FURNISHINGS AND APPLIANCE STORES	17	2,406,802	617 269	20 969 12
5800	EATING AND DRINKING PLACES	7	2,795,657-	96,416- 33,124 1,293,475	4,820.82-
5813	LIQUOR DISPENSERS - BY THE DRINK	5	33,124	22,104	1,656.20
		15	33,124	33,124	1,656.20
5910	DRUG AND PROPRIETARY STORES		4,644,274		
5990	MISCELLANEOUS RETAILERS	611	78,176,386	23,695,395 29,448,430	1,184,769.89
RETL	TOT. RETAIL TRADE	745	93,753,485	29,448,430	1,472,421.67
6000	BANKS				
6100	CREDIT AGENCIES, EXCEPT BANKS AND S-AND-L ASSOC.	10	2,103,680	2,080,600	104,029.98
6200	SECUTY. AND COMDTY. BROKERS, DELRS., EXCGS., SERV.				
6300	INSURANCE AGENTS, CARRIERS, BROKERS AND SERVICES				
6510	REAL EST. OPER-LESR-AGT., ETC., AND TITLE ABSTRACT	19	1,060,545	1,056,009	52,800,44
6550	REAL ESTATE SUBDIVIDERS AND DEVELOPERS		,,,,,,,,,,,,,,,,,,,,,,,,,,,,,,,,,,,,,,,	,,,,,,,,,,,,,,,,,,,,,,,,,,,,,,,,,,,,,,,	
6700	HOLDING AND OTHER INVESTMENT COMPANIES	6	892,575	159,775	7,988.74
FIRE	TOT. FINANCE, INSURANCE AND REAL ESTATE	40	4,501,270	3,740,854	187,042.68
FIRE	TUT. FINANCE, INSURANCE AND REAL ESTATE	40	4,501,270	3,740,854	187,042.88
7000	HOTELS, MOTELS, TRAILER PARKS AND OTHER LODGING	17	272,148	272,148	13,607,37
7200	PERSONAL SERVICES	24	225,927	212,006	10,600.29
7300	MISCELLANEOUS BUSINESS SERVICES	169	18,580,480	10,748,420	537,421.03
7391	COMMERCIAL RESEARCH AND DEVELOPMENT LABORATORIES	103	10,000,400	10,748,420	337,421.03
			4 044 450	0 554 074	177 740 54
7500	AUTOMOBILE RENTAL, REPAIR AND OTHER SERVICES	44	4,011,150	3,554,271	177,713.54
7600	MISCELLANEOUS REPAIR SERVICES	32	1,741,592	437,350	21,867.49
7800	MOTION PICTURE THEATERS AND PRODUCTION				
7900	AMUSEMENT AND RECREATION SERVICES	6	45,467	45,467	2,273.36
8010	PHYSICIANS, DENTISTS AND OTHERS	4	19,005	18,655	932.77
8060	HOSPITALS AND OTHER HEALTH SERVICES	5	358,688	339,179	16,958,94
8100	LEGAL SERVICES	0	000,000	000,110	.0,000.04
0100					

* MONTHLY * * EDITED *

BUSINESS ACTIVITY REPORTED IN APRIL, 1997

LOCATION : 88-888 OUT-OF-STATE

SIC CODE		ND. TAX RETURNS	TOTAL REPORTED GROSS RECEIPTS	TAXABLE GROSS RECEIPTS	REPORTED TAX DUE
8200 8600 8900 8910 SERV	EDUCATIONAL SERVICES NONPROFIT MEMBERSHIP ORGANIZATIONS MISCELLANEOUS SERVICES ENGINEERING AND ARCHITECTURAL SERVICES TOT. SERVICES	4 4 429 19 760	186,286 368,012 63,097,001 11,181,931 100,247,905	185,494 212,294 56,189,560 625,888 73,000,949	9,274.69 10,614.72 2,809,478.14 31,294.41 3,650,047.55
9200 9282 GOVT	STATE GOVT EXCLUDE EDUCATION AND INSTITUTIONS STATE GOVERNMENT - EDUCATIONAL INSTITUTIONS TOT. GOVERNMENT	4	20,750	20,750	1,037.50
9999	NONCLASSIFIABLE ESTABLISHMENTS - (SERVICES)	3	26,292	26,292	1,314.62
TOT-	TOTAL FOR ALL INDUSTRIES IN THIS LOCATION	2,437	464,917,113	145,253,035	7,262,652.22
TEL-	INTERSTATE TELECOMMUNICATIONS	13	3,168,542	3,154,487	134,065.71

PAGE 349 RUN DATE: 05/12/97 RUN NUMBER: 910.00

* MONTHLY * * EDITED *

BUSINESS ACTIVITY REPORTED IN APRIL, 1997

LOCATION : 44-444 LEASED VEHICLES

SIC	NO. TAX	TOTAL REPORTED	TAXABLE	REPORTED
CODE	RETURNS	GROSS RECEIPTS	GROSS RECEIPTS	TAX DUE

4200 4500 TCU-	MOTOR FREIGHT TRANS., WAREHOUSING, TRANS. SERVICES AIR TRANSPORTATION TOT. TRANSPORTATION, COMMUNICATIONS AND UTILITIES				
5010 5080 5092 WHSL	MOTOR VEHICLES AND AUTOMOTIVE EQUIPMENT MACHINERY, EQUIPMENT AND SUPPLIES PETROLEUM AND PETROLEUM PRODUCTS TOT. WHOLESALE TRADE	4	78,747	78,747	3,937.36
5510 5990 RETL	MOTOR VEHICLE DEALERS MISCELLANEOUS RETAILERS TOT. RETAIL TRADE	6	60,304	60,304	3,015.17
6100 FIRE	CREDIT AGENCIES, EXCEPT BANKS AND S-AND-L ASSOC. TOT. FINANCE, INSURANCE AND REAL ESTATE				
7500 8900 SERV	AUTOMOBILE RENTAL, REPAIR AND OTHER SERVICES MISCELLANEOUS SERVICES TOT. SERVICES	15 9 24	7,364,783 1,373,608 8,738,391	7,311,794 1,360,962 8,672,756	365,589.70 68,048.11 433,637.81
тот-	TOTAL FOR ALL INDUSTRIES IN THIS LOCATION	40	8,907,332	8,833,426	441,671.31

REPORT	NO	080

* MONTHLY * * EDITED *

BUSINESS ACTIVITY REPORTED IN APRIL, 1997

LOCAT	ION : 55-055 GOVERNMENTAL GRS				
SIC CODE		NO. TAX RETURNS	TOTAL REPORTED GROSS RECEIPTS	TAXABLE GROSS RECEIPTS	REPORTED TAX DUE
1500 1620 1700 CDNS	GENERAL BUILDING CONTRACTORS NON-BUILDING HEAVY CONTRACTORS, EXCEPT HIGHWAY SPECIAL TRADE CONTRACTORS TOT. CONTRACT CONSTRUCTION	3	23,913	11,873	593.63
4500 4900 TCU-	AIR TRANSPORTATION ELECTRIC WATER AND SANITARY SERVICE UTILITIES TOT. TRANSPORTATION, COMMUNICATIONS AND UTILITIES	3 34 37	446 1,403,584 1,404,031	446 1,308,126 1,308,572	446.30 65,406.28 65,852.58
5510 5990 RETL	MOTOR VEHICLE DEALERS MISCELLANEOUS RETAILERS TOT. RETAIL TRADE	7	181,231	168,861	12,997.19
7300 7500 8200 8600 8900 SERV	MISCELLANEOUS BUSINESS SERVICES AUTOMOBILE RENTAL, REPAIR AND OTHER SERVICES EDUCATIONAL SERVICES NONPROFIT MEMBERSHIP ORGANIZATIONS MISCELLANEOUS SERVICES TOT. SERVICES	10 12 30	387,921 432,071 966,085	387,921 431,824 922,878	387,921.27 93,888.11 486,966.03
9200 9282 9300 9393 9395 9396 GOVT	STATE GOVT EXCLUDE EDUCATION AND INSTITUTIONS STATE GOVERNMENT - EDUCATIONAL INSTITUTIONS LOCAL GOVERNMENT - COUNTIES LOCAL GOVERNMENT - MUNICIPALITIES LOCAL GOVERNMENT - SCHOOL DISTRICTS LOCAL GOVERNMENT - SPECIAL DISTRICTS AND OTHER TOT. GOVERNMENT	10 15 47 82	926,990 1,008,490 18,475,459	926,990 833,698 18,020,758	46,349.51 41,684.93 901,037.92
9999	NONCLASSIFIABLE ESTABLISHMENTS - (SERVICES)	82 5	23,409,770 225,754	22,551,209 225,754	1,127,560.49 11,287.70

164

TOT- TOTAL FOR ALL INDUSTRIES IN THIS LOCATION

225,754 26,210,784

25,189,147

PAGE 350 RUN DATE: 05/12/97 RUN NUMBER: 910.00

1,705,257.62

PAGE 351 RUN DATE: 05/12/97 RUN NUMBER: 910.00

* MONTHLY * * EDITED *

BUSINESS ACTIVITY REPORTED IN APRIL, 1997

LOCATION : 99-000 STATE OF NEW MEXICO

SIC		NO. TAX	TOTAL REPORTED	TAXABLE	REPORTED
CODE		RETURNS	GROSS RECEIPTS	GROSS RECEIPTS	
0100	AGRICULTURAL PRODUCTION				
0700	AGRICULTURAL SERVICES	73 138	6,588,198	316,554 2,111,909	18,539.10
0800	FORESTRY AND FISHERIES	5	3,447,239	2,111,909	123,835.43
AGRI	TOT. AGRICULTURE	216	30,784 10,066,220	18,935 2,447,398	1,092.33
Adici	TOT: MARIODEFORE	210	10,066,220	2,447,398	143,466.86
1000 1020	METAL MINING, EXCEPT COPPER, URANIUM, MOLYBDENUM COPPER				
1094	URANIUM	4	805,490	14,721	820.50
1200	COAL	4	41,226,256	39,433,715	2,218,146.47
1310	CRUDE PETROL., NATURAL GAS, NATURAL GAS LIQUIDS	19			26,876.35
1381	OIL AND GAS WELL DRILLING	57	11,545,629	10,743,330	592,052.19
1389	OIL AND GAS FIELD SERVICES, EXCEPT DRILLING	345	46,302,304	34,358,856	1,960,497.15
1400	NONMETALLIC MINERALS, EXCEPT FUELS AND POTASH	3	338,884	306,194 85,341,326	17,414.79
MINE	TOT. MINING	436	118,582,760	446,207 10,743,330 34,358,856 306,194 85,341,326	4,818,095.72
1500	GENERAL BUILDING CONTRACTORS	0 544			
1610		2,514	170,411,130	135,837,017	7,770,766.37
1620	HIGHWAY CONTRACTORS NON-BUILDING HEAVY CONTRACTORS, EXCEPT HIGHWAY SPECIAL TRADE CONTRACTORS	90 162	15,651,374	12,967,644	750,034.00
1700	SPECIAL TRADE CONTRACTORS	3,456	12,273,665 121,186,030	10,923,768	642,507.58
CONS	TOT. CONTRACT CONSTRUCTION	6,222	319,522,199	66,259,181 225,987,610	3,798,247.75
00110					12,961,555.70
2000	FOOD AND KINDRED PRODUCTS, EXCEPT MEAT PRODUCTS MEAT PACKING AND OTHER MEAT PRODUCTS APPAREL AND TEXTILE MILL PRODUCTS LUMBER, WOOD AND PAPER PRODUCTS PRINTING AND PUBLISHING CHEMICALS AND ALLIED PRODUCTS	93	19,033,855 491,231 2,709,507 6,786,031 22,647,678 1,232,163 16,748,723 26,461,083 9,934,092 5,124,478 7,285,167 7,439,639 9,891,834 14,256,630 67,209,397 217,251,508	1.399.044	84,169.43
2010	MEAT PACKING AND OTHER MEAT PRODUCTS	9	491,231	1,399,044 65,376	3,889.25
2300	APPAREL AND TEXTILE MILL PRODUCTS	41	2,709,507	65,376 149,348 969 884	8,633.75
2400	LUMBER, WOOD AND PAPER PRODUCTS	166	6,786,031	149,348 969,884 16,596,703 721,000	57,330.83
2700	PRINTING AND PUBLISHING	246	22,647,678	16,596,703	943,865.67
2800			1,232,163	721,000	37,277.74
2900	PETROLEUM REFINING AND RELATED INDUSTRIES	58	16,748,723	7,131,686	416,080.80
3200	STUNE, CLAY, GLASS, AND CONCRETE PRODUCTS	87	26,461,083	2,104,986	121,669.85
3400 3500	PETROLEUM REFINING AND RELATED INDUSTRIES STONE, CLAY, GLASS, AND CONCRETE PRODUCTS PRIMARY METAL INDUST., FABRICATED METAL PRODUCTS MACHINERY EXCEPT FLECTRICAL	106	9,934,092	1,023,975	58,373.21
3600	MACHINERY, EXCEPT ELECTRICAL	42	5,124,478	1,095,419	62,331.23
3670	MACHINERY, EXCEPT ELECTRICAL ELECTRICAL MACHINERY,EQUIPMENT AND SUPPLIES ELECTRONIC COMPONENTS AND ACCESSORIES TRANSPORTATION EQUIPMENT	139	7,285,167	5,021,052	275,228.19
3700	TRANSPORTATION EQUIPMENT	33	7,439,639	2,897,982	161,449.52
3800	PROF., SCIENTIF., OPTIC., OTHER PRECIS. INSTRUMTS.	26	9,891,834	6,017,715	312,589.80
3900	MISCELLANEOUS MANUFACTURING	1,112	67 209 297	1,191,643	69,134.03
MFG-	TOT. MANUFACTURING	2,250	217 251 508	10,107,576 56,493,389	563,187.73 3,175,211.03
		2,200	217,231,308	50,495,389	3,175,211.03
4000	RAILROAD TRANSPORTATION	6	520,166 4,750,327 23,112,994 1,659,007 380,275	342,087	17,788.94
4100	LOCAL AND HIGHWAY PASSENGER TRANSPORTATION	135	4,750,327	4,327,550	252, 126, 65
4200	MOTOR FREIGHT TRANS., WAREHOUSING, TRANS. SERVICES	403	23,112,994	7,890,708	434,446.40
4500	AIR TRANSPORTATION	53	1,659,007	7,890,708 749,457	43,456.30
4600	PIPELINE TRANSPORTATION	7	380,275	195,679 48,816,167	10,583.46
4810	TELEPHONE AND TELEGRAPH COMMUNICATIONS	2,200	49,596,785	48,816,167	2,839,263.31

BUSINESS ACTIVITY REPORTED IN APRIL, 1997

LOCATION : 99-000 STATE OF NEW MEXICO

SIC CODE		NO. TAX Returns	TOTAL REPORTED GROSS RECEIPTS	TAXABLE GROSS RECEIPTS	REPORTED TAX DUE
4830 4900 4920 TCU-	RADIO AND TELEVISION BROADCASTING ELECTRIC WATER AND SANITARY SERVICE UTILITIES GAS UTILITIES TOT. TRANSPORTATION, COMMUNICATIONS AND UTILITIES	113		5,335,827 79,509,857 26,598,441 173,765,772	312,247.11 4,594,662.95 1,559,331.59 10,063,906.71
5010 5020 5040 5060 5070 5080 5090 5092 WHSL	MOTOR VEHICLES AND AUTOMOTIVE EQUIPMENT DRUGS, CHEMICALS AND ALLIED PRODUCTS GROCERIES AND RELATED PRODUCTS ELECTRICAL GOODS AND HOUSEHOLD APPLIANCES HARDWARE, PLUMBING AND HEATING EQUIP. AND SUPPLIES MACHINERY, EQUIPMENT AND SUPPLIES MISCELLANEOUS WHOLESALERS PETROLEUM AND PETROLEUM PRODUCTS TOT. WHOLESALE TRADE BUILDING MATERIALS HARDWARE STORES FARM EQUIPMENT DEALERS	124 155 288 84 147 361 2,285 173 3,617	18,819,347 15,087,950 46,080,589 26,812,025 25,944,208 40,312,087 336,848,645 41,360,216 551,265,067	3,563,544 2,169,969 4,480,965 3,705,904 3,570,108 23,427,896 33,880,166 13,951,799 88,750,351	203,141.24 126,318.14 256,194.38 208,434.16 206,803.50 1,309,364.34 1,876,013.55 810,511.37 4,996,780.68
5200 5251 5252 5300 5310 5540 5540 5599 5590 5590 5800 5800 5800 5813 5920 5990 RETL	BUILDING MATERIALS HARDWARE STORES FARM EQUIPMENT DEALERS GENERAL MERCHANDISE, EXCEPT DEPARTMENT STORES DEPARTMENT STORES RETAIL FOOD STORES MOTOR VEHICLE DEALERS GASOLINE SERVICE STATIONS MOBILE HOME DEALERS MISCELLANEOUS VEHICLE AND AUTO ACCESSORY DEALERS APPAREL AND ACCESSORY STORES FURNITURE, HOME FURNISHINGS AND APPLIANCE STORES EATING AND DRINKING PLACES LIQUOR DISPENSERS - BY THE DRINK DRUG AND PROPRIETARY STORES PACKAGE LIQUOR STORES MISCELLANEOUS RETAILERS TOT. RETAIL TRADE	579 180 699 165 311 83 336	$\begin{array}{r} 37, 118, 333\\ 6, 320, 915\\ 2, 558, 498\\ 26, 632, 508\\ 63, 681, 883\\ 161, 976, 600\\ 27, 209, 480\\ 17, 168, 333\\ 15, 114, 841\\ 25, 246, 835\\ 29, 896, 176\\ 24, 663, 727\\ 80, 357, 071\\ 16, 075, 056\\ 39, 153, 329\\ 4, 858, 029\\ 469, 842, 639\\ 1, 047, 874, 255\end{array}$	$19,894,044 \\3,878,109 \\1,449,644 \\21,565,843 \\61,647,397 \\142,636,289 \\12,332,110 \\6,200,668 \\12,960,464 \\19,634,201 \\28,469,867 \\19,485,630 \\78,652,989 \\15,321,008 \\28,335,777 \\4,585,169 \\274,449,625 \\751,498,833 \\$	1,678,575.79 1,124,383.20 4,667,441.72 904,349.54 1,667,952.39
6000 6100 6200 6300 6510 6550 6700 FIRE	BANKS CREDIT AGENCIES, EXCEPT BANKS AND S-AND-L ASSOC. SAVINGS AND LOAN ASSOCIATIONS SECUTY. AND COMDTY. BROKERS, DELRS., EXCGS., SERV.	173 98 30 93 192 1,013	15,764,308 4,089,489 584,436 3,467,847 2,878,533 28,117,389 13,067,836 5,481,602 73,451,441	11,653,851 3,590,197 103,504 3,124,278 2,265,425 15,613,882 6,514,111 3,759,158 46,624,405	679,949.03 189,990.91 6,577.05 178,960.69 131,681.17 906,803.06 392,181.99 221,515.20 2,707,659.10

PAGE 353 RUN DATE: 05/12/97 RUN NUMBER: 910.00

* MONTHLY * * EDITED *

BUSINESS ACTIVITY REPORTED IN APRIL, 1997

LOCATION : 99-000 STATE OF NEW MEXICO

SIC CODE		NO. TAX RETURNS	TOTAL REPORTED GROSS RECEIPTS	TAXABLE GROSS RECEIPTS	REPORTED TAX DUE
7000 7200 7391 7500 7600 7800 7900 8010 8060 8100 8200 8600 8600 8900 8910	HOTELS, MOTELS, TRAILER PARKS AND OTHER LODGING PERSONAL SERVICES MISCELLANEOUS BUSINESS SERVICES COMMERCIAL RESEARCH AND DEVELOPMENT LABORATORIES AUTOMOBILE RENTAL, REPAIR AND OTHER SERVICES MISCELLANEOUS REPAIR SERVICES MOTION PICTURE THEATERS AND PRODUCTION AMUSEMENT AND RECREATION SERVICES PHYSICIANS, DENTISTS AND OTHERS HOSPITALS AND OTHER HEALTH SERVICES LEGAL SERVICES EDUCATIONAL SERVICES NONPROFIT MEMBERSHIP ORGANIZATIONS MISCELLANEOUS SERVICES ENGINEERING AND ARCHITECTURAL SERVICES	840 2,853 3,890 45 1,332 974 76 242 1,588 517 1,001 319 106 7,585 427	36,541,589 20,215,225 164,517,272 93,031,669 38,503,320 13,909,142 6,955,471 10,603,699 48,193,318 50,595,704 29,359,467 4,851,811 2,639,695 218,214,706 46,512,238	$\begin{array}{c} 33,532,989\\ 18,538,430\\ 110,946,348\\ 68,339,665\\ 31,225,652\\ 8,670,355\\ 6,843,328\\ 9,347,212\\ 47,175,362\\ 38,051,593\\ 28,462,247\\ 4,448,697\\ 2,008,723\\ 162,821,186\\ 25,671,265\end{array}$	2,021,097.00 1,090,899.26 6,301,375.24 3,697,051.95 1,780,428.28 509,652.52 389,750.71 579,265.39 2,793,533.34 2,238,266.38 1,654,978.60 254,734.73 116,665.17 9,007,579.64 1,463,280.95
SERV	TOT. SERVICES	21,795	784,644,326	596,083,052	33,898,559.16
9100 9200 9282 9289	FEDERAL GOVERNMENT - ALL OTHER STATE GOVT EXCLUDE EDUCATION AND INSTITUTIONS STATE GOVERNMENT - EDUCATIONAL INSTITUTIONS STATE GOVERNMENT - SCIENTIFIC RESEARCH	6 64 15	26,677 388,091 32,224	26,677 1,956,980 32,224	1,519.86 105,212.47 1,842.02
9300 9393 9395 9396 GOVT	LOCAL GOVERNMENT - COUNTIES LOCAL GOVERNMENT - MUNICIPALITIES LOCAL GOVERNMENT - SCHOOL DISTRICTS LOCAL GOVERNMENT - SPECIAL DISTRICTS AND OTHER TOT. GOVERNMENT	3 28 120	1,179,134 7,883,076 9,509,707	986,324 6,250,837 9,253,547	58,468.88 378,449.85 545,519.71
9999	NONCLASSIFIABLE ESTABLISHMENTS - (SERVICES)	120	1,858,216	983,111	57,772.50
TOT-	TOTAL FOR ALL INDUSTRIES IN THIS LOCATION	54,049	3,365,722,605	2,037,228,793	117,622,378.53
TEL-	INTERSTATE TELECOMMUNICATIONS	1,830	17,785,882	17,715,321	752,940.46